July 31, 2020

Market Cues

Indian markets are likely to open positive tracking global indices and SGX Nifty.

The stocks showed a significant rebound over the course of the trading day on Thursday. The major averages climbed well off their worst levels of the day, with the tech-heavy Nasdaq bouncing into positive territory. The Dow fell by 0.9 percent to 26,314 while the Nasdaq moved up by 0.4 percent to 10,588.

UK stocks fell sharply yesterday as coronavirus infections continued to rise around the world and the latest batch of earnings disappointed. Investor sentiment was further dampened over a warning from the Fed that the U.S. economic outlook is darkening. The FTSE 100 plunged by 1.4 percent to 6,042.

On domestic front, Indian shares fell yesterday amid mixed global cues and the expiry of July series derivative contracts. Banks and financials paced the declines on worries about a further deterioration in their asset quality. The benchmark BSE Sensex fell by 0.9 percent to 37,736.

News Analysis

Govt favours diverting MEIS funds to PLI schemes

Detailed analysis on Pg2

Investor's Ready Reckoner

Key Domestic & Global Indicators

Stock Watch: Latest investment recommendations on 150+ stocks Refer Pg7 onwards

Top Picks

Company	Sector	Rating	CMP (₹)	Target (₹)	Upside (%)
Persistent Systems	Others	Buy	916	1,085	18.4
IDFC First Bank	Bank	Виу	27	32	18.5
Britannia Inds	FMCG	Виу	3,804	4,220	10.9
Aarti Industries	Others	Виу	965	1,165	20.7

More Top Picks on Pg3

Domestic Indices	Chg (%)	(Pts)	(Close)
BSE Sensex	-0.9	-335	37,736
Nifty	-0.9	-101	11,102
Mid Cap	-0.4	-53	13,710
Small Cap	-0.4	-56	12,916
Bankex	-1.8	-440	24,627

Powered By

💫 Angel Broking

Service Truly Personalized

Global Indices	Chg (%)	(Pts)	(Close)
Dow Jones	-0.9	-226	26,314
Nasdaq	0.4	44	10,588
FTSE	-1.4	-88	6,042
Nikkei	-0.3	-58	22,339
Hang Seng	-0.7	-173	24,711
Shanghai Com	-0.2	-8	3,287

Advances / Declines	BSE	NSE
Advances	1,023	673
Declines	1,631	1,213
Unchanged	158	88

Volumes (₹ Cr)	
BSE	3,741
NSE	62,584

Net Inflows (₹ Cr)	Net	Mtd	Ytd
FII	39	12,491	-6,615
*MFs	-333	-5,321	21,182

Top Gainers	Price (₹)	Chg (%)
EIHOTEL	66	9.9
ZENSARTECH	169	6.2
NILKAMAL	1276	7.2
CGCL	194	5.5
DIVISLAB	2561	5.7

Top Losers	Price (₹)	Chg (%)
MANAPPURAM	164	-9.9
BPCL	419	-7.6
INOXLEISUR	238	-6.7
IBULHSGFIN	200	-6.5
SRTRANSFIN	683	-5.7
As on July 30, 2020		

As on July 30, 2020

Powered By



Govt favours diverting MEIS funds to PLI schemes

The finance ministry and the NITI Aayog have called for putting financial resources into new Production-Linked Incentive (PLI) schemes in select sectors with core competency and potential for global exports, instead of extending the Merchandise Exports of India Scheme (MEIS), which cost Rs 43,500 crore in 2019-20. The revenue department argued against continuing the MEIS, calling it inefficient and wasteful.

It pointed to the runaway cost of maintaining the scheme, despite exports not growing at all

Economic and Political News

- REC removes Chinese firm from J&K Smart Meter project over Ladakh impasse
- Govt establishes authority to protect and enforce consumer rights
- UP to raise Rs 2,900 crore from Hudco for 628-km Ganga Expressway

Corporate News

News Analysis:

- Jio delivers strong Q1 performance on subscriber addition, ARPU growth
- HDFC's pre-tax profit dips 9.5% to Rs 3,607 cr in Q1, NII at Rs 3,392 cr
- Advent International to acquire controlling stake in RA Chem Pharma

Powered By

Quarterly Bloomberg Brokers Consensus Estimate

State Bank of India Ltd – July 31, 2020

Particulars (₹ cr)	1QFY21E	1QFY20	у-о-у (%)	4QFY20	q-o-q (%)
PAT	3375	2312	46.0	3,581	-5.8

UPL Ltd - July 31, 2020

Particulars (₹ cr)	2QFY20E	2QFY19	у-о-у (%)	1QFY20	q-o-q (%)
Sales	8,528	7,906	7.9	11,141	-23.5
EBIDTA	1,707	1,240	37.6	1,904	-10.4
%	20.0	15.7		17.1	
PAT	525	178	195.2	617	-14.8

Sun Pharmaceuticals Industries Ltd – July 31, 2020

Particulars (₹ cr)	2QFY20E	2QFY19	у-о-у (%)	1QFY20	q-o-q (%)
Sales	7,993	8,374	-4.5	8,185	-2.3
EBIDTA	1,599	1,996	-19.9	1,363	17.3
%	20.0	23.8		16.7	
PAT	1,043	1,387	-24.8	400	160.6

Tata Motors Ltd – July 31, 2020

Particulars (₹ cr)	2QFY20E	2QFY19	у-о-у (%)	1QFY20	q-o-q (%)
Sales	28,248	61,467	-54.0	62,493	-54.8
EBIDTA	-1,650	2,858		687	
%	-5.8	4.6		1.1	
PAT	-9,620	-3,698		-9,894	

Indian Oil Corporation Ltd – July 31, 2020

Particulars (₹ cr)	2QFY20E	2QFY19	у-о-у (%)	1QFY20	q-o-q (%)
Sales	68,504	1,31,512	-47.9	1,18,439	-42.2
EBIDTA	6,361	8,350	-23.8	212	2900.6
%	9.3	6.3		0.2	
PAT	2,168	3,596	-39.7	-5,185	

Market Outlook July 31, 2020

Angel Broking[®] Service Truly Personalized

Top Picks

Company	Market Cap (₹ Cr)	CMP (₹)	Target (₹)	Upside (%)	Rationale
lpca Lab	22,045	1,745	1,900	8.9	54% of revenue comes from domestic generic and API business. Generics and API continues to provide revenue growth for Ipca. Expected to outperform the Indian Pharmaceutical market(IPM) by 8%- 10% p.a in FY 22.
Bharti Airtel	3,01,610	553	672	21.6	Telecom operators have increased tariffs by ~35% in Nov'19. There is a possibility of another round of tariff hikes by telecom companies in FY21 given that tariffs are still very low. If Vodafone Idea goes out of business, Bharti would benefit significantly from addition of subscribers.
Britannia Industries	91,533	3,804	4,220	10.9	BRIT has an overall distribution reach of 5.5 million outlets. BRIT has narrowed the gap with the No. 1 player. The gap with the largest distributed brand is now just 0.8 million outlets which it expects to bridge soon and thereby become the largest player over the medium to long term.
Reliance Ind.	13,88,022	2,109	2,178	3.3	Reliance Industries Ltd. (RIL) is India's largest company with a dominant presence in Refining, Petrochemicals, Telecom and Retail businesses. Telecom business to witness robust growth over next few years due to tariff hikes and shift of subscribers from Vodafone Idea to other telecom players.
PI Industries	26,671	1,758	1,929	9.7	Market leader in fast growing custom manufacturing space catering to lading agrochemical companies globally
Galaxy Surfactants	5,690	1,605	1,800	12.2	Leader in surfactant business catering to the FMCG space with increasing share of speciality care products
Aarti Industries	16,812	965	1,165	20.7	Aarti Industries is well diversified across product, customer, geography and end user industry. Significant opportunity for Aarti will arise from from environmental related issues in China and companies looking to diversify supply chains.
Dr. Reddy Lab	75,073	4,516	5,000	10.7	Company has a very strong product portfolio with 55%-65% of its revenue coming from it's chronic which is a high growth segment and will be least impacted due to lockdown globally.
ICICI Bank	2,23,462	345	410	18.8	The Ability to raise sufficient liquidity at Low cost would be The key criteria for banks to navigate the current situation, ICICI Bank is clearly better positioned in the liability side (in Q4FY20, Deposit grew 18% yoy and CASA ratio of 45%). ICICI Bank is trading (Core Banking Business – 1.1x FY22ABV) at a significant discount to historical average.
HDFC Ltd	3,14,138	1,811	2,075	14.6	The sufficient liquidity at low cost would be the key criteria for NBFC/Bank to navigate the current situation, as asset side inflow is limited due to moratorium. HDFC Ltd is able to raise fund at competitive rate owing to strong operating metrics, experienced Management and industry.

Market Outlook July 31, 2020

Angel Broking® Service Truly Personalized

Continued....

Company	Market Cap (₹ Cr)	CMP (₹)	Target (₹)	Upside (%)	Rationale
Escorts	15,239	1,130	1,275	12.8	Escorts is a prominent tractor player domestically with market share in excess of 11%. With rural India relatively less impacted due to Covid-19, record food-grain procurement by government agencies as well as expectation of normal monsoon 2020, we expect the tractor industry to outperform the larger automobile space in FY21E with Escorts a key beneficiary.
L&T Infotech	41,532	2,382	2,838	19.2	We expect the company to post revenue/EBITDA/PAT growth of 6.7%/8.4%/4.8% between FY19-FY22 despite Covid-19 outbreak impacting FY21 numbers. We expect limited impact of Covid-19 outbreak on LTI as most IT companies have already shifted ~90% of employees to work from home.
Swaraj Engine	1,671	1,377	1,665	20.9	Swaraj Engines is engaged in the business of manufacturing diesel engines and hi-tech engine components. Diesel Engines are specifically designed for tractor application. Going forward, we expect recovery in the tractor industry (due to robust Rabi crop production, hike in MSP & the forecast of a normal monsoon) will benefit players like Swaraj Engines.
IDFC First Bank	15,315	27	32	18.5	We believe efforts to built liability franchise, fresh capital infusion and provision taken on wholesale book will help to tide over this difficult time. The IDFC First Bank is trading (0.7 x FY22ABV) at a significant discount to historical average valuations.
Endurance Tech.	12,914	918	1,110	20.9	Post Covid19, evolving consumer preference for lower ticket priced means of private transport amid pressurized incomes & awareness around social distancing are expected to act as tailwinds for domestic 2- Ws in India, 4-Ws across developed nations.
Persistent Systems	6,998	916	1,085	18.4	Persistent Systems Ltd. has posted a very strong set of numbers for Q1FY21 with dollar revenue growth of 3.1% qoq. Services business grew by 1.8% qoq to USD 108.2mn while the IP business also posted strong growth. Company has also reported improvement in margins due to tight cost control. Company has won a large deal during the quarter which will ramp up over the next few quarters. The new management's focus on annuity deals is expected to lead to stable growth going forward. We expect the company to post revenue/EBITDA/PAT growth of 11.6%/21.4%/19.7% between FY20-FY22 given negligible impact of Covid-19 on FY21 numbers strong deal wins, ramp up of existing projects along with margins expansion.
Zensar Technologies	3,803	169	187	10.7	Zensar Technologies is one of the leading IT service providers to the High tech verticals. Company was adversely impacted in FY2020 due to ramp down in the retail and consumer group segment. The retail and consumer group segment has gone down substantially from 27.1% of revenues in FY2018 to 20.7% of revenues in FY2020. Company has won deals worth USD 150mn during the quarter and management has said that the deal pipeline is very strong at USD 1.5bn as compared to USD 1.0bn a quarter ago. We expect the company to post revenue/EBITDA/PAT growth of 4.5%/17.8%/19.7% between FY20-FY22 given that the worst is over for the company in terms of client ramp downs.



Fundamental Call

Company	Market Cap (₹ Cr)	CMP (₹)	Target (₹)	Upside (%)	Rationale
Jindal Steel & Power Limited	18,620	183	NA	NA	We expect JSPL's top line to grow at 27% CAGR over FY19-FY20 on the back of strong steel demand and capacity addition. On the bottom line front, we expect JSPL to turn in to profit by FY19 on back of strong operating margin improvement.

Macro watch



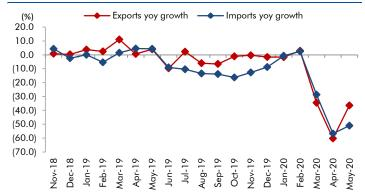
Source: CSO, Angel Research

Exhibit 3: Monthly WPI inflation trends

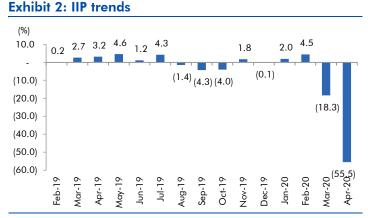


Source: MOSPI, Angel Research

Exhibit 5: Exports and imports growth trends



Source: Bloomberg, Angel Research As of 09 July, 2020



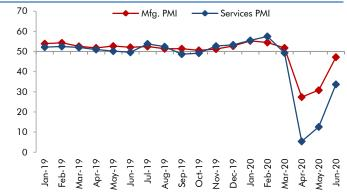
Powered By

Source: MOSPI, Angel Research

Angel Broking

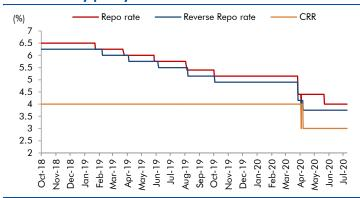
Service Truly Personalized

Exhibit 4: Manufacturing and services PMI



Source: Market, Angel Research; Note: Level above 50 indicates expansion

Exhibit 6: Key policy rates



Source: RBI, Angel Research

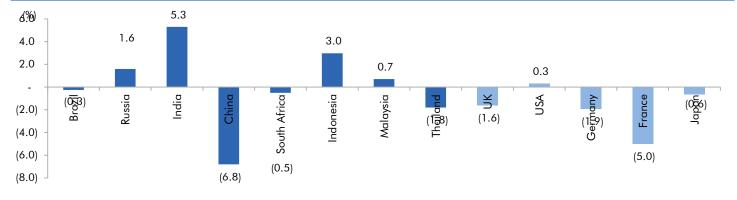
Global watch

🚵 Angel Broking

Service Truly Personalized

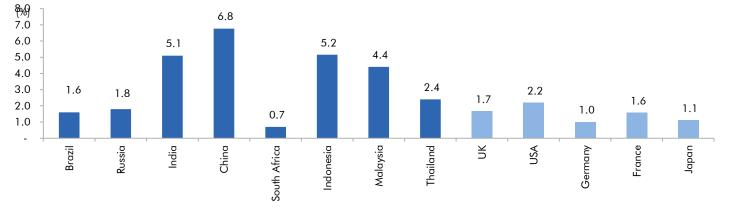
Powered By





Source: Bloomberg, Angel Research As of 29 June, 2020

Exhibit 2: 2017 GDP Growth projection by IMF (%, yoy) across select developing and developed countries



Source: IMF, Angel Research As of 29 June, 2020

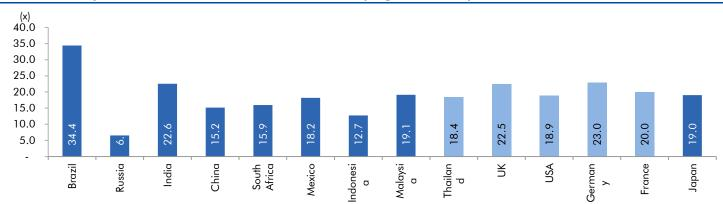


Exhibit 3: One year forward P-E ratio across select developing and developed countries

Source: IMF, Angel Research As of 29 June, 2020



				Return	s (%)
Country	Name of index	Closing price	1M	3M	1YR
Brazil	Bovespa	97761	0.1	24.3	-6.5
Russia	Micex	2825	1.0	7.3	1.7
India	Nifty	10780	6.0	23.2	-6.7
China	Shanghai Composite	3345	13.9	18.8	14.0
South Africa	Тор 40	50922	1.7	11.0	-1.3
Mexico	Mexbol	37837	-3.4	9.5	-11.3
Indonesia	LQ45	791	-0.5	13.0	-21.8
Malaysia	KLCI	1575	0.0	15.7	-6.1
Thailand	SET 50	907	-3.6	11.2	-20.6
USA	Dow Jones	25890	-5.9	10.5	-3.4
UK	FTSE	6190	-4.7	9.0	-18.0
Japan	Nikkei	22484	-2.6	16.2	4.3
Germany	DAX	12616	-1.6	22.1	0.6
France	CAC	5043	-2.6	11.9	-9.8

Source: Bloomberg, Angel Research As of 09 July, 2020



Exhibit 7: Historical Angel Top Picks/Fundamental Calls

Date Added	Top Picks/Fundamental	Stocks	Reco Price	Target/Revised Price	Current Status
29-07-2020	Top Picks	Persistent Systems	885	1,085	Open
29-07-2020	Top Picks	Zensar Technologies	155	187	Open
08-06-2020	Top Picks	Swaraj Engines	1290	1,665	Open
08-06-2020	Top Picks	Endurance Tech	838	1015	Open
08-06-2020	Top Picks	IDFC First Bank	25.6	32	Open
14-07-2020	Top Picks	Axis Bank	423		Closed(14/07/2020)
03-06-2020	Top Picks	Axis Bank	424	500	Open
21-07-2020	Top Picks	Bajaj Finance	3,255		Closed(21/07/2020)
24-06-2020	Top Picks	Bajaj Finance	3,027	3,550	Open
03-06-2020	Top Picks	Bajaj Finance	2,455	3,000	Open
01-06-2020	Top Picks	Escorts Ltd	970	1,150	Open
01-06-2020	Top Picks	HDFC Ltd	1,756	1,950	Open
28-05-2020	Top Picks	Dr. Reddy Lab	3,877		Open
27-05-2020	Top Picks	Dhanuka Agritech	573		Closed(27/05/2020)
16-05-2020	Top Picks	Dhanuka Agritech	482	589	Open
07-05-2020	Top Picks	Dhanuka Agritech	438	520	Open
24-04-2020	Top Picks	PI Industries	1,507	1,784	Open
07-07-2020	Top Picks	Galaxy Surfactants	1,576	1,800	Open
03-07-2020	Top Picks	Galaxy Surfactants	1,600	1,750	Open
24-04-2020	Top Picks	Galaxy Surfactants	1,394	1,610	Open
05-07-2020	Top Picks	Aarti Industries	926	1,165	Open
29-04-2020	Top Picks	Aarti Industries	1,111	1,284	Open
27-04-2020	Top Picks	Aarti Industries	1,018	1,164	Open
24-04-2020	Top Picks	Aarti Industries	929	1,084	Open
11-07-2020	Top Picks	Reliance Ind.	1,878	2,178	Open
22-06-2020	Top Picks	Reliance Ind.	1,747	1,937	Open
20-05-2020	Top Picks	Reliance Ind.	1,441	1,748	Open
28-04-2020	Top Picks	Reliance Ind.	1,430	1,626	Open
24-04-2020	Top Picks	Reliance Ind.	1,372	1,520	Open
17-04-2020	Top Picks	Reliance Ind.	1,205	1,412	Open
28-04-2020	Top Picks	Britannia Ind.	3,194	3,550	Open
16-04-2020	Top Picks	Britannia Ind.	2,832	3,320	Open
06-05-2020	Top Picks	Dabur India	450		Closed(06/05/2020)
16-04-2020	Top Picks	Dabur India	501	570	Open
08-06-2020	Top Picks	Infosys	708		Closed on(08/06/2020)
16-04-2020	Top Picks	Infosys	625	841	Open
22-07-2020	Top Picks	L&T Infotech	2,338	2,611	Open
08-07-2020	Fundamental	L&T Infotech	2,054		Open
26-05-2020	Top Picks	L&T Infotech	1,787	2,038	Open
16-04-2020	Top Picks	L&T Infotech	1,493	1,803	Open
09-04-2020	Top Picks	Dr.Lal Path Labs	1,462		Closed(09/04/2020)
06-04-2020	Top Picks	Dr.Lal Path Labs	1,384	1,768	Open
06-04-2020	Top Picks	Ipca Labs	1,332	1,900	Open
05-07-2020	Top Picks	Bharti Airtel	581	672	Open
12-05-2020	Top Picks	Bharti Airtel	560	629	Open
16-04-2020	Top Picks	Bharti Airtel	510	594	Open
09-04-2020	Top Picks	Bharti Airtel	462	543	Open
06-04-2020	Top Picks	Bharti Airtel	421	492	Open

Source: Company, Angel Research

Exhibit 8: Historical Angel Top Picks/Fundamental Calls

Date Added	Top Picks/Fundamental	Stocks	Reco Price	Target/Revised Price	Current Status
08-06-2020	Top Picks	P&G Hygiene	10150		Closed on(08/06/2020)
16-04-2020	Top Picks	P&G Hygiene	11,128	12,230	Open
02-04-2020	Top Picks	P&G Hygiene	10,161	11,670	Open
08-06-2020	Top Picks	Nestle India	17,160		Closed on(08/06/2020)
09-04-2020	Top Picks	Nestle India	16,848	20,687	Open
30-03-2020	Top Picks	Nestle India	15,091	17,355	Open
08-07-2020	Top Picks	Hindustan Unilever	2,185		Closed on(08/07/2020
08-05-2020	Top Picks	Hindustan Unilever	2,088	2,364	Open
04-05-2020	Top Picks	Hindustan Unilever	2,121		Closed on(04/05/2020)
09-04-2020	Top Picks	Hindustan Unilever	2,459	3,080	Open
30-03-2020	Top Picks	Hindustan Unilever	2,140	2,461	Open
29-07-2020	Top Picks	Colgate Palmolive	1,413		Closed on(29/07/2020
28-04-2020	Top Picks	Colgate Palmolive	1,556	1,772	Open
09-04-2020	Top Picks	Colgate Palmolive	1,341	1,680	Open
06-04-2020	Top Picks	Colgate Palmolive	1,241	1,450	Open
30-03-2020	Top Picks	Colgate Palmolive	1,152	1,325	Open
13-07-2020	Top Picks	Avenue Supermart	2,232		Closed(13/07/2020)
09-04-2020	Top Picks	Avenue Supermart	2,300	2,735	Open
30-03-2020	Top Picks	Avenue Supermart	2,038	2,395	Open
07-05-2020	Top Picks	Asian Paints	1,610		Closed(07/05/2020)
28-04-2020	Top Picks	Asian Paints	1,852	2,131	Open
09-04-2020	Top Picks	Asian Paints	1,610	1,981	Open
11-03-2020	Top Picks	Asian Paints	1,864	2,118	Open
21-04-2020	Fundamental	Ultratech Cement	3,409		Closed(21/04/2020)
30-03-2020	Fundamental	Ultratech Cement	3,148	5,373	Hold
30-10-2019	Top Picks	Ultratech Cement	4,481	5,373	Open
28-07-2020	Top Picks	Larsen Toubro	914		Closed(28/07/2020)
01-06-2020	Top Picks	Larsen Toubro	951	1,093	Open
25-02-2020	Top Picks	Larsen Toubro	1,250		Closed(25/02/2020)
29-10-2019	Top Picks	Larsen Toubro	1,365	1,689	Open
22-05-2020	Top Picks	Hawkins Cooker	4,235		Closed(22/05/2020)
06-04-2020	Top Picks	Hawkins Cooker	3,860	5,500	Open
28-01-2020	Top Picks	Hawkins Cooker	4,332	4,732	Open
13-01-2020	Top Picks	Hawkins Cooker	3,591	4,353	Open
24-04-2020	Fundamental	Inox Wind	27		Closed(24/04/2020)
06-06-2019	Fundamental	Inox Wind	55		Hold
10-08-2018	Top Picks	Inox Wind	107	127	Open
08-11-2019	Top Picks	TTK Prestige	6075		Closed(08/11/2019)
30-11-2018	Top Picks	TTK Prestige	7,206	8,200	Open
09-08-2018	Top Picks	TTK Prestige	6,206	7,500	Open
07-10-2019	Fundamental	Aurobindo Pharma	460		Closed(07/10/2019)
26-09-2019	Fundamental	Aurobindo Pharma	610		Hold
07-09-2019	Top Picks	Aurobindo Pharma	759	870	Open
06-07-2018	Top Picks	Aurobindo Pharma	603	780	Open

Angel Broking[®] Service Truly Personalized

Exhibit 9: Historical Angel Top Picks/Fundamental Calls

Date Added	Top Picks/Fundamental	Stocks	Reco Price	Target/Revised Price	Current Status
15-04-2020	Top Picks	RBL Bank	121		Closed(15/04/2020)
11-03-2020	Top Picks	RBL Bank	227		Hold
31-10-2019	Top Picks	RBL Bank	312	410	Open
22-07-2019	Top Picks	RBL Bank	500	650	Open
04-04-2019	Top Picks	RBL Bank	649	775	Open
30-08-2018	Top Picks	RBL Bank	626	690	Open
06-07-2018	Top Picks	RBL Bank	565	670	Open
02-12-2019	Fundamental	Yes Bank	64		Closed(02/12/2019)
18-07-2019	Fundamental	Yes Bank	98		Hold
30-04-2019	Fundamental	Yes Bank	168		Hold
25-01-2019	Top Picks	Yes Bank	214	280	Open
27-07-2019	Top Picks	Yes Bank	370	435	Open
06-07-2018	Top Picks	Yes Bank	348	418	Open
05-10-2019	Fundamental	Jindal Steel & Power	94		Hold
24-05-2019	Top Picks	Jindal Steel & Power	152	250	Open
07-02-2019	Top Picks	Jindal Steel & Power	135	249	Open
15-11-2018	Top Picks	Jindal Steel & Power	175	320	Open
30-06-2018	Top Picks	Jindal Steel & Power	222	350	Open
15-04-2020	Top Picks	Shriram Transport Finance Com	685		Closed(15/04/2020)
11-03-2020	Top Picks	Shriram Transport Finance Com	987		Hold
05-02-2020	Top Picks	Shriram Transport Finance Com	1,047	1410	Open
20-06-2018	Top Picks	Shriram Transport Finance Com	1,090	1,410	Open
20-06-2018	Top Picks	Shriram Transport Finance Com	1,156	1,410	Open
20-06-2018	Top Picks	Shriram Transport Finance Com	1,466	1,764	Open
26-05-2020	Top Picks	Bata India	1,265		Closed(26/05/2020)
09-04-2020	Top Picks	Bata India	1,240	1,561	Open
06-04-2020	Top Picks	Bata India	1,190	1,650	Open
12-03-2020	Top Picks	Bata India	1,411	1,800	Open
06-02-2020	Fundamental	Bata India	1,856		Closed(06/02/2020)
03-09-2019	Fundamental	Bata India	1,538	1,865	Hold
03-08-2019	Top Picks	Bata India	1,310	1,525	Open
13-02-2019	Top Picks	Bata India	1,189	1,479	Open
03-11-2018	Top Picks	Bata India	1,008	1,243	Open
30-07-2018	Top Picks	Bata India	918	1,007	Open
23-07-2018	Top Picks	Bata India	842	955	Open
01-07-2018	Top Picks	Bata India	862	948	Open
18-06-2018	Top Picks	Bata India	779	896	Open
16-04-2020	Fundamental	Amber Enterprises	1,116		Closed(16/04/2020)
30-03-2020	Fundamental	Amber Enterprises	1,221	1,830	Hold
31-01-2020	Top Picks	Amber Enterprises	1,540	1,830	Open
09-01-2020	Fundamental	Amber Enterprises	1,209		Hold
25-09-2019	Top Picks	Amber Enterprises	901	1100	Open
16-02-2019	Top Picks	Amber Enterprises	637	910	Open
08-08-2018	Top Picks	Amber Enterprises	939	1135	Open
14-06-2018	Top Picks	Amber Enterprises	1,026	1,230	Open

Angel Broking[®] Service Truly Personalized

Exhibit 10: Historical Angel Top Picks/Fundamental Calls

Date Added	Top Picks/Fundamental	Stocks	Reco Price	Target/Revised Price	Current Status
07-11-2019	Top Picks	M&M	580		Closed(07/11/2019)
09-08-2019	Top Picks	M&M	550	724	Open
15-02-2019	Top Picks	M&M	626	850	Open
07-06-2018	Top Picks	M&M	918	1050	Open
04-05-2018	Top Picks	M&M	860	990	Open
22-01-2020	Fundamental	HDFC Bank	1244		Closed(22/01/2020)
20-01-2020	Fundamental	HDFC Bank	1278	1390	Hold
23-10-2019	Top Picks	HDFC Bank	1241	1390	Open
23-07-2019	Top Picks	HDFC Bank	2264	2620	Open
22-01-2019	Top Picks	HDFC Bank	2145	2500	Open
24-07-2018	Top Picks	HDFC Bank	2158	2350	Open
02-05-2018	Top Picks	HDFC Bank	1944	2315	Open
04-05-2018	Top Picks	Matrimony.com Ltd	573	1016	Closed(17/08/2018)
20-04-2018	Top Picks	Matrimony.com Ltd	781	984	Open
31-01-2020	Top Picks	Parag Milk Foods Limited	138		Closed(31/01/2020)
25-10-2019	Top Picks	Parag Milk Foods Limited	149	200	Open
07-08-2019	Top Picks	Parag Milk Foods Limited	190	306	Open
12-02-2019	Top Picks	Parag Milk Foods Limited	211	359	Open
06-11-2018	Top Picks	Parag Milk Foods Limited	256	330	Open
15-05-2018	Top Picks	Parag Milk Foods Limited	310	410	Open
16-04-2018	Top Picks	Parag Milk Foods Limited	249	333	Open
26-05-2020	Fundamental	GMM Pfaudler Limited	3,732		Closed(26/05/2020)
06-04-2020	Fundamental	GMM Pfaudler Limited	2,597	3,437	Hold
29-02-2020	Top Picks	GMM Pfaudler Limited	2,528	3,437	Open
19-02-2020	Fundamental	GMM Pfaudler Limited	3,255	3,437	Hold
07-02-2020	Top Picks	GMM Pfaudler Limited	2,925	3,437	Open
04-02-2020	Fundamental	GMM Pfaudler Limited	2,979		Hold
29-01-2020	Top Picks	GMM Pfaudler Limited	2,528	2,864	Open
15-01-2020	Fundamental	GMM Pfaudler Limited	1,986		Hold
19-11-2019	Top Picks	GMM Pfaudler Limited	1688	2059	Open
23-09-2019	Top Picks	GMM Pfaudler Limited	1520	1740	Open
11-06-2019	Top Picks	GMM Pfaudler Limited	1470	1570	Open
13-03-2019	Top Picks	GMM Pfaudler Limited	1265	1400	Open
27-08-2018	Top Picks	GMM Pfaudler Limited	1,170	1,287	Open
18-08-2018	Top Picks	GMM Pfaudler Limited	1,024	1,200	Open
07-08-2018	Top Picks	GMM Pfaudler Limited	984	1,100	Open
29-06-2018	Fundamental	GMM Pfaudler Limited	932	1,020	Open
14-05-2018	Fundamental	GMM Pfaudler Limited	818	900	Open
06-04-2018	Fundamental	GMM Pfaudler Limited	712	861	Open
06-12-2019	Fundamental	Ashok Leyland	75		Closed(06/12/2019)
06-06-2019	Fundamental	Ashok Leyland	70		Hold
17-08-2018	Top Picks	Ashok Leyland	128	156	Open
07-03-2018	Fundamental	Ashok Leyland Ltd	139	163	Closed (26/04/2018)
Source: Company			107	100	20/04/2010

Angel Broking[®] Service Truly Personalized



Exhibit 11: Historical Angel Top Picks/Fundamental Calls

Current Status	Target/Revised Price	Reco Price	Stocks	Top Picks/Fundamental	Date Added
Closed(16/12/2019)		160	Greenply Industries	Fundamental	16-12-2019
Open	364	256	Greenply Industries	Fundamental	31-05-2018
Open	395	340	Greenply Industries	Fundamental	03-03-2018
Closed(16/04/2020)		402	Safari Industries	Fundamental	16-04-2020
Hold	492	392	Safari Industries	Fundamental	30-03-2020
Open	492	328	Safari Industries	Top Picks	24-03-2020
Open	807	623	Safari Industries	Top Picks	43816
Open	1,071	974	Safari Industries	Top Picks	27-08-2018
Open	1,000	868	Safari Industries	Top Picks	14-08-2018
Open	870	788	Safari Industries	Top Picks	07-08-2018
Open	800	693	Safari Industries	Top Picks	16-07-2018
Open	750	651	Safari Industries	Top Picks	16-04-2018
Open	650	532	Safari Industries	Top Picks	21-02-2018
Closed (31/05/2018)		348	HSIL Ltd	Top Picks	31-05-2018
Open	510	433	HSIL Ltd	Top Picks	16-02-2018
Closed(04/11/2019)		2500	Elantas Beck India Ltd.	Fundamental	04-11-2019
Open	2500	2155	Elantas Beck India Ltd.	Fundamental	07-02-2018
Open	410	342	ICICI Bank	Fundamental	01-06-2020
Closed(05/05/2020)		340	ICICI Bank	Fundamental	05-05-2020
Hold	440	311	ICICI Bank	Fundamental	01-04-2020
Open	590	497	ICICI Bank	Top Picks	02-03-2020
Hold	590	536	ICICI Bank	Fundamental	27-01-2020
Open	590	526	ICICI Bank	Top Picks	09-12-2019
Open	532	437	ICICI Bank	Top Picks	29-10-2019
Open	490	431	ICICI Bank	Top Picks	25-05-2019
Open	460	343	ICICI Bank	Top Picks	15-02-2019
Open	411	307	ICICI Bank	Top Picks	30-07-2018
Open	416	352	ICICI Bank	Top Picks	01-02-2018
Closed(06/03/2020)		75	Aditya Birla Capital	Fundamental	06-03-2020
Open	118	93	Aditya Birla Capital	Fundamental	06-09-2019
Open	118	89	Aditya Birla Capital	Top Picks	09-08-2019
Open	130	102	Aditya Birla Capital	Top Picks	04-06-2019
Open	218	167	Aditya Birla Capital	Top Picks	01-02-2018
Closed (25/06/2020)		242	CCL Products	Fundamental	25-06-2020
Open	360	278	CCL Products	Fundamental	04-01-2018
Closed (29/01/2020)		1,449	Nilkamal Ltd	Fundamental	03-01-2018
Open	2178	1880	Nilkamal Ltd	Fundamental	03-01-2018
Closed (15/01/2018)	850	693	Capital First Ltd	Fundamental	01-01-2018
Closed	247	205	Shreyans Industries Ltd	Fundamental	30-12-2017
Closed (09/05/2018)	160		Prism Cement Ltd	Fundamental	09-05-2018
	131	118	Prism Cement Ltd	Fundamental	21-12-2017
Closed (17/01/2018)	114	92	Menon Bearings Limited	Fundamental	18-12-2017
Closed (09/02/2018)	244	188	Ruchira Papers Ltd.	Top Picks	14-12-2017
Closed(17/05/2018)		280	Century Plyboards India	Top Picks	17-05-2018
Open	400	317	Century Plyboards India	Top Picks	28-11-2017
Closed(18/06/2018)		85	LT Foods	Top Picks	19-12-2017
	96	74	LT Foods	Top Picks	06-11-2017



Exhibit 12: Historical Angel Top Picks/Fundamental Calls

ate Added	Top Picks/Fundamental	Stocks	Reco Price	Target/Revised Price	Current Status
5-10-2017	Fundamental	Endurance Technologies Ltd	1111	1277	Closed (01/12/2017)
0-01-2020	Fundamental	GIC Housing	154		Closed (30/01/2020)
5-06-2019	Fundamental	GIC Housing	252		Hold
-09-2017	Top Picks	GIC Housing	533	655	Open
3-01-2020	Fundamental	Music Broadcast Limited	29		Closed (28/01/2020)
5-06-2019	Fundamental	Music Broadcast Limited	58		Hold
)-10-2017	Top Picks	Music Broadcast Limited	404	475	Open
0-07-2017	Top Picks	Music Broadcast Limited	368	434	Open
)-06-2020	Fundamental	L&T Finance Holdings Ltd	65.5		Closed (30/6/2020)
3-05-2018	Fundamental	L&T Finance Holdings Ltd	171	210	Open
7-07-2017	Fundamental	L&T Finance Holdings Ltd	149	179	Closed (28/8/2017)
5-07-2017	Fundamental	Syngene International	478	564	Closed (1/3/2018)
3-01-2020	Top Picks	Maruti	7,065		Closed(28/01/2020)
0-07-2019	Top Picks	Maruti	5558	7,783	Open
9-10-2018	Top Picks	Maruti	6705	8,552	Open
7-07-2017	Top Picks	Maruti	9315	10820	Open
5-06-2017	Top Picks	Karur Vysya Bank	127	100	Closed (12/03/2018)
5-04-2020	Fundamental	KEI Industries	279		Closed (16/04/2020)
5-04-2020	Fundamental	KEI Industries	295	400	Hold
9-03-2020	Top Picks	KEI Industries	257	400	Open
-01-2020	Top Picks	KEI Industries	517	658	Open
3-11-2019	Fundamental	KEI Industries	542		Hold
7-08-2019	Top Picks	KEI Industries	464	556	Open
2-02-2019	Top Picks	KEI Industries	349	486	Open
3-05-2018	Top Picks	KEI Industries	481	589	Open
-05-2018	Top Picks	KEI Industries	433	508	Open
5-01-2018	Top Picks	KEI Industries	400	486	Open
4-01-2017	Top Picks	KEI Industries	167	207	Open
7-05-2020	Top Picks	Alkem Lab.	2,425		Closed (27/05/2020)
7-04-2020	Top Picks	Alkem Lab.	2,687	3,300	Open
1-05-2018	Top Picks	Alkem Lab	1978		Closed (31/05/2018)
1-12-2016	Top Picks	Alkem Lab	1700	2441	Open
7-10-2016	Top Picks	Asian Granito	267	534	Closed (18/02/2018)
7-05-2018	Top Picks	TV Today Network	460		Closed (17/05/2018)
4-08-2016	Top Picks	TV Today Network	297	603	Open
0-01-2019	Fundamental	DHFL	162		Closed(30/01/2019)
5-04-2016	Top Picks	DHFL	189	720	Open
5-06-2018	Top Picks	Navkar Corporation	207		Closed(25/06/2018)
5-01-2016	Top Picks	Navkar Corporation	207	265	Open
9-12-2019	Top Picks	Blue Star	813		Closed(09/12/2019)
3-12-2015	Top Picks	Blue Star	357	867	Open
9-01-2020	Fundamental	Siyaram Silk Mills	229		Closed(28/01/2020)
5-06-2019	Fundamental	Siyaram Silk Mills	337		Hold
)-10-2015	Top Picks	Siyaram Silk Mills	186	851	Open

Research Team Tel: 022 - 39357800

E-mail: research@angelbroking.com

Angel Broking

Service Truly Personalized

Website: www.angelbroking.com

Powered By

DISCLAIMER:

Angel Broking Limited (hereinafter referred to as "Angel") is a registered Member of National Stock Exchange of India Limited, Bombay Stock Exchange Limited, Metropolitan Stock Exchange Limited, Multi Commodity Exchange of India Ltd and National Commodity & Derivatives Exchange Ltd It is also registered as a Depository Participant with CDSL and Portfolio Manager and Investment Adviser with SEBI. It also has registration with AMFI as a Mutual Fund Distributor. Angel Broking Limited is a registered entity with SEBI for Research Analyst in terms of SEBI (Research Analyst) Regulations, 2014 vide registration number INH000000164. Angel or its associates has not been debarred/ suspended by SEBI or any other regulatory authority for accessing /dealing in securities Market. Angel or its associates/analyst has not received any compensation / managed or co-managed public offering of securities of the company covered by Analyst during the past twelve months.

This document is solely for the personal information of the recipient, and must not be singularly used as the basis of any investment decision. Nothing in this document should be construed as investment or financial advice. Each recipient of this document should make such investigations as they deem necessary to arrive at an independent evaluation of an investment in the securities of the companies referred to in this document (including the merits and risks involved), and should consult their own advisors to determine the merits and risks of such an investment.

Reports based on technical and derivative analysis center on studying charts of a stock's price movement, outstanding positions and trading volume, as opposed to focusing on a company's fundamentals and, as such, may not match with a report on a company's fundamentals. Investors are advised to refer the Fundamental and Technical Research Reports available on our website to evaluate the contrary view, if any

The information in this document has been printed on the basis of publicly available information, internal data and other reliable sources believed to be true, but we do not represent that it is accurate or complete and it should not be relied on as such, as this document is for general guidance only. Angel Broking Limited or any of its affiliates/ group companies shall not be in any way responsible for any loss or damage that may arise to any person from any inadvertent error in the information contained in this report. Angel Broking Limited all the information contained within this document. Accordingly, we cannot testify, nor make any representation or warranty, express or implied, to the accuracy, contents or data contained within this document. While Angel Broking Limited endeavors to update on a reasonable basis the information discussed in this material, there may be regulatory, compliance, or other reasons that prevent us from doing so.

This document is being supplied to you solely for your information, and its contents, information or data may not be reproduced, redistributed or passed on, directly or indirectly.

Neither Angel Broking Limited, nor its directors, employees or affiliates shall be liable for any loss or damage that may arise from or in connection with the use of this information.