

### **Market Cues**

Indian markets are likely to open positive tracking global indices and SGX Nifty.

The stocks moved mostly lower over the course of the trading day on Tuesday, largely offsetting the upward move seen in the previous session. The tech-heavy Nasdaq posted a particularly steep loss after outperforming its counterparts on Monday. The Dow slid 0.8 percent to 26,379 and the Nasdaq slumped 1.3 percent to 10,402.

UK rose on Tuesday as investors watched progress in U.S. stimulus efforts and awaited clues from a Federal Reserve meeting. The FTSE 100 was up by 0.4 percent to 6,129.

On domestic front, Indian shares rose sharply on Tuesday, mirroring firm cues from Asia and Europe as investors weighed the possibility of additional fiscal stimulus from the United States against rising coronavirus cases around the world. The benchmark BSE Sensex surged by 1.5 percent to 38,493.

Stock	Up	date
-------	----	------

Stock: Larsen & Toubro	CMP: <b>`914</b>	Reco: <b>Exit</b>
------------------------	------------------	-------------------

FPO Update - Stock: Yes Bank

Detailed analysis on Pg2

### **Investor's Ready Reckoner**

(2) Key Domestic & Global Indicators

Stock Watch: Latest investment recommendations on 150+ stocks

Refer Pg7 onwards

### **Top Picks**

	<b>.</b> .	D 41	CMP	Target	Upside
Company	Sector	Rating	()	()	(%)
Colgate Palmolive	Others	Buy	1,392	1,620	16.4
IDFC First Bank	Bank	Buy	29	32	10.3
Britannia Inds	FMCG	Buy	3,774	4,220	11.8
Aarti Industries	Others	Buy	970	1,165	20.1

More Top Picks on Pg3

Domestic Indices	Chg (%)	(Pts)	(Close)
BSE Sensex	1.5	558	38,493
Nifty	1.5	169	11,301
Mid Cap	0.8	104	13,669
Small Cap	0.6	78	12,917
Bankex	1.2	305	25,071

Global Indices	Chg (%)	(Pts)	(Close)
Dow Jones	(0.8)	(205)	26,379
Nasdaq	(1.3)	(134)	10,402
FTSE	0.4	25	6,129
Nikkei	-0.3	-58	22,657
Hang Seng	0.7	170	24,773
Shanghai Com	0.7	23	3,228

Advances / Declines	BSE	NSE
Advances	1,316	930
Declines	1,334	938
Unchanged	153	104

Volumes (` Cr)	
BSE	3,202
NSE	60,414

Net Inflows (`	Net	Mtd	Ytd
Cr)	7461	IVITU	Ita
FII	1,739	6,464	(12,641)
*MFs	(1)	(2,496)	24,008

Top Gainers	Price (□)	Chg (%)
THYROCARE	723	14.4
PRESTIGE	193	12.0
MCX	1705	9.2
GMRINFRA	24	9.1
BSOFT	118	8.8

Top Losers	Price ()	Chg (%)
MAHSEAMLES	208	-6.9
ASHOKA	52	-6.3
HERITGFOOD	279	-5.0
ARVINDFASN	127	-5.0
EDELWEISS	74	-4.7

As on July 28, 2020



# **Stock Update:**

Stock: Larsen & Toubro CMP: `914 Reco: Exit

Daily covid cases are increasing in India which could lead to slower than expected pick up in execution as compared to our earlier estimates. There is also limited clarity on how the ordering activity will pan out in the remaining part of the year given the Covid-19 situation and funding related issues for NHAI and the Government due to shortfall in revenues. Due to lack of clarity on execution and ordering for the sector we are exiting out of L&T.

### FPO Update - Stock: Yes Bank

We had assigned a NEUTRAL rating to Yes Bank FPO, our argument for the rating was 1) At the upper end of the price band, Yes Bank demands Adj. PB of 0.85x post considering FPO. In the current market, other banks are trading at an attractive valuation of FY20 net worth viz. IDFC Bank (0.9x), SBI Bank (0.5x Core banking business), Federal Bank (0.9x). 2) fresh formation of bad loans that would keep provision highs and return ratio compressed for a longer time.3) Rebuilding CASA and deposits is a challenging task and would take a longer time. Overall, the bank's revival and decent RoE numbers will take a longer time.

FPO rate was Rs.12-13 per share, today has made a low of Rs11.10.

### **Economic and Political News**

- India increases exposure to US govt securities by nearly \$13 bn in May
- Milk co-ops approach Centre for export sops to clear massive inventories
- Housing sales dip 79% across top 8 cities in Apr-Jun over Covid-19 lockdown

### **Corporate News**

- Bharti Airtel chairman Sunil Mittal seeks govt help for telecom sector
- Jaypee Infratech delisting: Shareholders move NCLAT, seek fair exit price
- Havells India to raise Rs 500 cr through issuance of commercial paper











# **Quarterly Bloomberg Brokers Consensus Estimate**

# Colgate-Palmolive Ltd - July 29, 2020

Particulars (` cr)	1QFY21E	1QFY20	у-о-у (%)	4QFY20	q-o-q (%)
Sales	989	1,085	-8.9	1,071	-7.7
EBIDTA	273	300	-8.9	263	3.9
%	27.6	27.6		24.6	
PAT	172	169	1.7	204	-15.7

### Dr.Reddy's Lab Ltd - July 29, 2020

Particulars (` cr)	1QFY21E	1QFY20	у-о-у (%)	4QFY20	q-o-q (%)
Sales	4,195	3,858	8.7	4,449	(5.7)
EBIDTA	901	742	21.4	949	(5.1)
%	21.5	19.2		21.3	
PAT	510	676	(24.6)	781	(34.7)

### Bharti Airtel Ltd - July 29, 2020

Particulars (` cr)	2QFY20E	2QFY19	у-о-у (%)	1QFY20	q-o-q (%)
Sales	23,804	20,738	14.8	23,723	0.3
EBIDTA	10,319	8,234	25.3	10,165	1.5
%	43.3	39.7		42.8	
PAT	-139	-2,866		-5,237	

### Maruti Suzuki Ltd - July 29, 2020

Particulars (` cr)	2QFY20E	2QFY19	у-о-у (%)	1QFY20	q-o-q (%)
Sales	3,786	19,733	(80.8)	18,208	(79.2)
EBIDTA	-437	2,050		1,548	
%	-11.5	10.4		8.5	
PAT	-7550	1376		1322	

### Reliance Ltd - July 30, 2020

Particulars (` cr)	1QFY21E	1QFY20	у-о-у (%)	4QFY20	q-o-q (%)
Sales	100,700	156,976	(35.8)	136,240	(26.1)
EBIDTA	17,105	21,315	(19.7)	21,753	(21.4)
%	17	14		16	
PAT	7,119	10,104	(29.6)	6,348	12.2







# **Top Picks**

Company	Market Cap (` Cr)	CMP (`)	Target (`)	Upside (%)	Rationale
Colgate Palmolive	37,850	1,392	1,620	16.4	We believe that the company should ultimately be able to see sharper market share gain in toothpastes segment on the back of higher ad- spend and re-launch of Colgate Strong Teeth (decent traction seen in last quarter)
Ipca Lab	21,894	1,733	1,900	9.7	54% of revenue comes from domestic generic and API business. Generics and API continues to provide revenue growth for Ipca. Expected to outperform the Indian Pharmaceutical market(IPM) by 8%-10% p.a in FY 22.
Bharti Airtel	308,048	565	672	19.0	Telecom operators have increased tariffs by ~35% in Nov'19. There is a possibility of another round of tariff hikes by telecom companies in FY21 given that tariffs are still very low. If Vodafone Idea goes out of business, Bharti would benefit significantly from addition of subscribers.
Britannia Industries	90,829	3,774	4,220	11.8	BRIT has an overall distribution reach of 5.5 million outlets. BRIT has narrowed the gap with the No. 1 player. The gap with the largest distributed brand is now just 0.8 million outlets which it expects to bridge soon and thereby become the largest player over the medium to long term.
Reliance Ind.	1,434,780	2,177	2,178	0.0	Reliance Industries Ltd. (RIL) is India's largest company with a dominant presence in Refining, Petrochemicals, Telecom and Retail businesses. Telecom business to witness robust growth over next few years due to tariff hikes and shift of subscribers from Vodafone Idea to other telecom players.
PI Industries	26,676	1,758	1,929	9.7	Market leader in fast growing custom manufacturing space catering to lading agrochemical companies globally
Galaxy Surfactants	5,706	1,609	1,800	11.8	Leader in surfactant business catering to the FMCG space with increasing share of speciality care products
Aarti Industries	16,906	970	1,165	20.1	Aarti Industries is well diversified across product, customer, geography and end user industry. Significant opportunity for Aarti will arise from from environmental related issues in China and companies looking to diversify supply chains.
Dr. Reddy Lab	67,332	4,050	4,570	12.8	Company has a very strong product portfolio with 55%-65% of its revenue coming from it's chronic which is a high growth segment and will be least impacted due to lockdown globally.
ICICI Bank	227,896	352	410	16.5	The Ability to raise sufficient liquidity at Low cost would be The key criteria for banks to navigate the current situation,. ICICI Bank is clearly better positioned in the liability side (in Q4FY20, Deposit grew 18% yoy and CASA ratio of 45%). ICICI Bank is trading ( Core Banking Business – 1.1x FY22ABV) at a significant discount to historical average.
HDFC Ltd	321,302	1,852	2,075	12.0	The sufficient liquidity at low cost would be the key criteria for NBFC/Bank to navigate the current situation, as asset side inflow is limited due to moratorium. HDFC Ltd is able to raise fund at competitive rate owing to strong operating metrics, experienced Management and industry.







# Continued....

Company	Market Cap (` Cr)	<b>CMP</b> (`)	Target (`)	Upside (%)	Rationale
Escorts	15,598	1,157	1,275	10.2	Escorts is a prominent tractor player domestically with market share in excess of 11%. With rural India relatively less impacted due to Covid-19, record food-grain procurement by government agencies as well as expectation of normal monsoon 2020, we expect the tractor industry to outperform the larger automobile space in FY21E with Escorts a key beneficiary.
L&T Infotech	42,131	2,416	2611	8.1	We expect the company to post revenue/EBITDA/PAT growth of 6.7%/8.4%/4.8% between FY19-FY22 despite Covid-19 outbreak impacting FY21 numbers. We expect limited impact of Covid-19 outbreak on LTI as most IT companies have already shifted ~90% of employees to work from home.
Swaraj Engine	1,731	1,427	1,665	16.7	Swaraj Engines is engaged in the business of manufacturing diesel engines and hi-tech engine components. Diesel Engines are specifically designed for tractor application. Going forward, we expect recovery in the tractor industry (due to robust Rabi crop production, hike in MSP & the forecast of a normal monsoon) will benefit players like Swaraj Engines.
IDFC First Bank	16,137	29	32	10.3	We believe efforts to built liability franchise, fresh capital infusion and provision taken on wholesale book will help to tide over this difficult time. The IDFC First Bank is trading ( 0.7 x FY22ABV) at a significant discount to historical average valuations.
Endurance Tech.	12,515	890	1,110	24.7	Post Covid19, evolving consumer preference for lower ticket priced means of private transport amid pressurized incomes & awareness around social distancing are expected to act as tailwinds for domestic 2-Ws in India, 4-Ws across developed nations.









# **Fundamental Call**

Company	Market Cap (` Cr)	<b>CMP</b> (`)	Target (`)	Upside (%)	Rationale
Jindal Steel & Power Limited	18,676	183	NA	NA	We expect JSPL's top line to grow at 27% CAGR over FY19-FY20 on the back of strong steel demand and capacity addition. On the bottom line front, we expect JSPL to turn in to profit by FY19 on back of strong operating margin improvement.



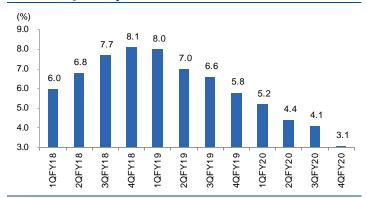






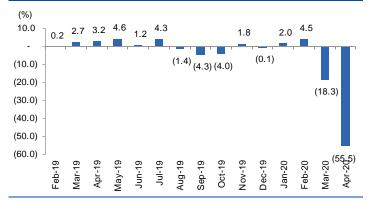
## Macro watch

### **Exhibit 1: Quarterly GDP trends**



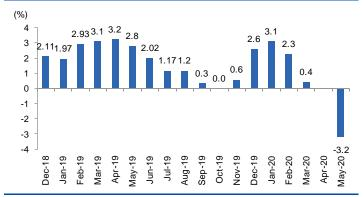
Source: CSO, Angel Research

### **Exhibit 2: IIP trends**



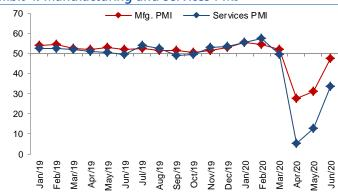
Source: MOSPI, Angel Research

# **Exhibit 3: Monthly WPI inflation trends**



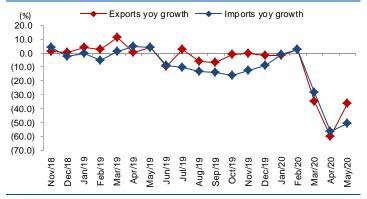
Source: MOSPI, Angel Research

## **Exhibit 4: Manufacturing and services PMI**



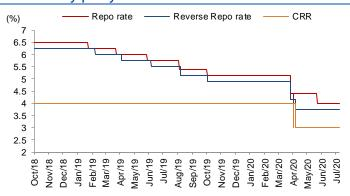
Source: Market, Angel Research; Note: Level above 50 indicates expansion

### Exhibit 5: Exports and imports growth trends



Source: Bloomberg, Angel Research As of 09 July, 2020

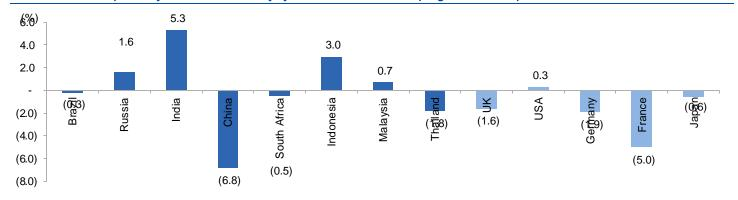
# **Exhibit 6: Key policy rates**



Source: RBI, Angel Research

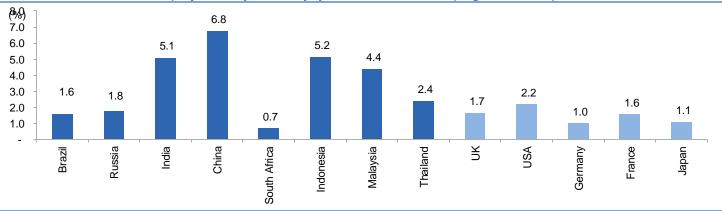
# Global watch

Exhibit 1: Latest quarterly GDP Growth (%, yoy) across select developing and developed countries



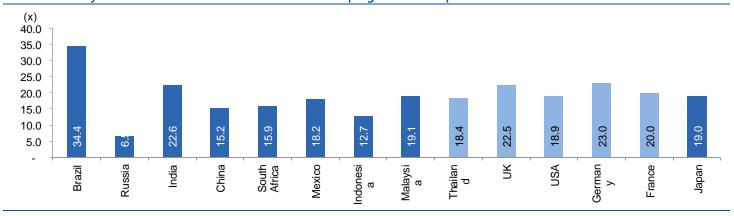
Source: Bloomberg, Angel Research As of 29 June, 2020

Exhibit 2: 2017 GDP Growth projection by IMF (%, yoy) across select developing and developed countries



Source: IMF, Angel Research As of 29 June, 2020

Exhibit 3: One year forward P-E ratio across select developing and developed countries



Source: IMF, Angel Research As of 29 June, 2020



Exhibit 4: Relative performance of indices across globe

				Returns	(%)
Country	Name of index	Closing price	1M	3M	1YR
Brazil	Bovespa	97761	0.1	24.3	-6.5
Russia	Micex	2825	1.0	7.3	1.7
India	Nifty	10780	6.0	23.2	-6.7
China	Shanghai Composite	3345	13.9	18.8	14.0
South Africa	Top 40	50922	1.7	11.0	-1.3
Mexico	Mexbol	37837	-3.4	9.5	-11.3
Indonesia	LQ45	791	-0.5	13.0	-21.8
Malaysia	KLCI	1575	0.0	15.7	-6.1
Thailand	SET 50	907	-3.6	11.2	-20.6
USA	Dow Jones	25890	-5.9	10.5	-3.4
UK	FTSE	6190	-4.7	9.0	-18.0
Japan	Nikkei	22484	-2.6	16.2	4.3
Germany	DAX	12616	-1.6	22.1	0.6
France	CAC	5043	-2.6	11.9	-9.8

Source: Bloomberg, Angel Research As of 09 July, 2020







**Exhibit 7: Historical Angel Top Picks/Fundamental Calls** 

Current Status	Target/Revised Price	Reco Price	Stocks	Top Picks/Fundamental	Date Added
Open	1,665	1290	Swaraj Engines	Top Picks	08-06-2020
Open	1015	838	Endurance Tech	Top Picks	08-06-2020
Open	32	25.6	IDFC First Bank	Top Picks	08-06-2020
Closed(14/07/2020)		423	Axis Bank	Top Picks	14-07-2020
Open	500	424	Axis Bank	Top Picks	03-06-2020
Closed(21/07/2020)		3,255	Bajaj Finance	Top Picks	21-07-2020
Open	3,550	3,027	Bajaj Finance	Top Picks	24-06-2020
Open	3,000	2,455	Bajaj Finance	Top Picks	03-06-2020
Open	1,150	970	Escorts Ltd	Top Picks	01-06-2020
Open	1,950	1,756	HDFC Ltd	Top Picks	01-06-2020
Open		3,877	Dr. Reddy Lab	Top Picks	28-05-2020
Closed(27/05/2020)		573	Dhanuka Agritech	Top Picks	27-05-2020
Open	589	482	Dhanuka Agritech	Top Picks	16-05-2020
Open	520	438	Dhanuka Agritech	Top Picks	07-05-2020
Open	1,784	1,507	PI Industries	Top Picks	24-04-2020
Open	1,800	1,576	Galaxy Surfactants	Top Picks	07-07-2020
Open	1,750	1,600	Galaxy Surfactants	Top Picks	03-07-2020
Open	1,610	1,394	Galaxy Surfactants	Top Picks	24-04-2020
Open	1,165	926	Aarti Industries	Top Picks	05-07-2020
Open	1,284	1,111	Aarti Industries	Top Picks	29-04-2020
Open	1,164	1,018	Aarti Industries	Top Picks	27-04-2020
Open	1,084	929	Aarti Industries	Top Picks	24-04-2020
Open	2,178	1,878	Reliance Ind.	Top Picks	11-07-2020
Open	1,937	1,747	Reliance Ind.	Top Picks	22-06-2020
Open	1,748	1,441	Reliance Ind.	Top Picks	20-05-2020
Open	1,626	1,430	Reliance Ind.	Top Picks	28-04-2020
Open	1,520	1,372	Reliance Ind.	Top Picks	24-04-2020
Open	1,412	1,205	Reliance Ind.	Top Picks	17-04-2020
Open	3,550	3,194	Britannia Ind.	Top Picks	28-04-2020
Open	3,320	2,832	Britannia Ind.	Top Picks	16-04-2020
Closed(06/05/2020)		450	Dabur India	Top Picks	06-05-2020
Open	570	501	Dabur India	Top Picks	16-04-2020
Closed on (08/06/2020)		708	Infosys	Top Picks	08-06-2020
Open	841	625	Infosys	Top Picks	16-04-2020
Open	2,611	2,338	L&T Infotech	Top Picks	22-07-2020
Open		2,054	L&T Infotech	Fundamental	08-07-2020
Open	2,038	1,787	L&T Infotech	Top Picks	26-05-2020
Open	1,803	1,493	L&T Infotech	Top Picks	16-04-2020
Closed(09/04/2020)		1,462	Dr.Lal Path Labs	Top Picks	09-04-2020
Open	1,768	1,384	Dr.Lal Path Labs	Top Picks	06-04-2020
Open	1,900	1,332	Ipca Labs	Top Picks	06-04-2020
Open	672	581	Bharti Airtel	Top Picks	05-07-2020
Open	629	560	Bharti Airtel	Top Picks	12-05-2020
Open	594	510	Bharti Airtel	Top Picks	16-04-2020
Open	543	462	Bharti Airtel	Top Picks	09-04-2020
Open	492	421	Bharti Airtel	Top Picks	06-04-2020











**Exhibit 8: Historical Angel Top Picks/Fundamental Calls** 

Date Added	Top Picks/Fundamental	Stocks	Reco Price	Target/Revised Price	Current Status
08-06-2020	Top Picks	P&G Hygiene	10150		Closed on(08/06/2020)
16-04-2020	Top Picks	P&G Hygiene	11,128	12,230	Open
02-04-2020	Top Picks	P&G Hygiene	10,161	11,670	Open
08-06-2020	Top Picks	Nestle India	17,160		Closed on(08/06/2020)
09-04-2020	Top Picks	Nestle India	16,848	20,687	Open
30-03-2020	Top Picks	Nestle India	15,091	17,355	Open
08-07-2020	Top Picks	Hindustan Unilever	2,185		Closed on(08/07/2020
08-05-2020	Top Picks	Hindustan Unilever	2,088	2,364	Open
04-05-2020	Top Picks	Hindustan Unilever	2,121		Closed on(04/05/2020)
09-04-2020	Top Picks	Hindustan Unilever	2,459	3,080	Open
30-03-2020	Top Picks	Hindustan Unilever	2,140	2,461	Open
28-04-2020	Top Picks	Colgate Palmolive	1,556	1,772	Open
09-04-2020	Top Picks	Colgate Palmolive	1,341	1,680	Open
06-04-2020	Top Picks	Colgate Palmolive	1,241	1,450	Open
30-03-2020	Top Picks	Colgate Palmolive	1,152	1,325	Open
13-07-2020	Top Picks	Avenue Supermart	2,232		Closed(13/07/2020)
09-04-2020	Top Picks	Avenue Supermart	2,300	2,735	Open
30-03-2020	Top Picks	Avenue Supermart	2,038	2,395	Open
07-05-2020	Top Picks	Asian Paints	1,610		Closed(07/05/2020)
28-04-2020	Top Picks	Asian Paints	1,852	2,131	Open
09-04-2020	Top Picks	Asian Paints	1,610	1,981	Open
11-03-2020	Top Picks	Asian Paints	1,864	2,118	Open
21-04-2020	Fundamental	Ultratech Cement	3,409		Closed(21/04/2020)
30-03-2020	Fundamental	Ultratech Cement	3,148	5,373	Hold
30-10-2019	Top Picks	Ultratech Cement	4,481	5,373	Open
28-07-2020	Top Picks	Larsen Toubro	914	·	Closed(28/07/2020)
01-06-2020	Top Picks	Larsen Toubro	951	1,093	Open
25-02-2020	Top Picks	Larsen Toubro	1,250		Closed(25/02/2020)
29-10-2019	Top Picks	Larsen Toubro	1,365	1,689	Open
22-05-2020	Top Picks	Hawkins Cooker	4,235		Closed(22/05/2020)
06-04-2020	Top Picks	Hawkins Cooker	3,860	5,500	Open
28-01-2020	Top Picks	Hawkins Cooker	4,332	4,732	Open
13-01-2020	Top Picks	Hawkins Cooker	3,591	4,353	Open
24-04-2020	Fundamental	Inox Wind	27	·	Closed(24/04/2020)
06-06-2019	Fundamental	Inox Wind	55		Hold
10-08-2018	Top Picks	Inox Wind	107	127	Open
08-11-2019	Top Picks	TTK Prestige	6075		Closed(08/11/2019)
30-11-2018	Top Picks	TTK Prestige	7,206	8,200	Open
09-08-2018	Top Picks	TTK Prestige	6,206	7,500	Open
07-10-2019	Fundamental	Aurobindo Pharma	460	.,,	Closed(07/10/2019)
26-09-2019	Fundamental	Aurobindo Pharma	610		Hold
07-09-2019	Top Picks	Aurobindo Pharma	759	870	Open
06-07-2018	Top Picks	Aurobindo Pharma	603	780	Open











**Exhibit 9: Historical Angel Top Picks/Fundamental Calls** 

Date Added	Top Picks/Fundamental	Stocks	Reco Price	Target/Revised Price	Current Status
15-04-2020	Top Picks	RBL Bank	121		Closed(15/04/2020)
11-03-2020	Top Picks	RBL Bank	227		Hold
31-10-2019	Top Picks	RBL Bank	312	410	Open
22-07-2019	Top Picks	RBL Bank	500	650	Open
04-04-2019	Top Picks	RBL Bank	649	775	Open
30-08-2018	Top Picks	RBL Bank	626	690	Open
06-07-2018	Top Picks	RBL Bank	565	670	Open
02-12-2019	Fundamental	Yes Bank	64		Closed(02/12/2019)
18-07-2019	Fundamental	Yes Bank	98		Hold
30-04-2019	Fundamental	Yes Bank	168		Hold
25-01-2019	Top Picks	Yes Bank	214	280	Open
27-07-2019	Top Picks	Yes Bank	370	435	Open
06-07-2018	Top Picks	Yes Bank	348	418	Open
05-10-2019	Fundamental	Jindal Steel & Power	94		Hold
24-05-2019	Top Picks	Jindal Steel & Power	152	250	Open
07-02-2019	Top Picks	Jindal Steel & Power	135	249	Open
15-11-2018	Top Picks	Jindal Steel & Power	175	320	Open
30-06-2018	Top Picks	Jindal Steel & Power	222	350	Open
15-04-2020	Top Picks	Shriram Transport Finance Com	685		Closed(15/04/2020)
11-03-2020	Top Picks	Shriram Transport Finance Com	987		Hold
05-02-2020	Top Picks	Shriram Transport Finance Com	1,047	1410	Open
20-06-2018	Top Picks	Shriram Transport Finance Com	1,090	1,410	Open
20-06-2018	Top Picks	Shriram Transport Finance Com	1,156	1,410	Open
20-06-2018	Top Picks	Shriram Transport Finance Com	1,466	1,764	Open
26-05-2020	Top Picks	Bata India	1,265		Closed(26/05/2020)
09-04-2020	Top Picks	Bata India	1,240	1,561	Open
06-04-2020	Top Picks	Bata India	1,190	1,650	Open
12-03-2020	Top Picks	Bata India	1,411	1,800	Open
06-02-2020	Fundamental	Bata India	1,856	, , , ,	Closed(06/02/2020)
03-09-2019	Fundamental	Bata India	1,538	1,865	Hold
03-08-2019	Top Picks	Bata India	1,310	1,525	Open
13-02-2019	Top Picks	Bata India	1,189	1,479	Open
03-11-2018	Top Picks	Bata India	1,008	1,243	Open
30-07-2018	Top Picks	Bata India	918	1,007	Open
23-07-2018	Top Picks	Bata India	842	955	Open
01-07-2018	Top Picks	Bata India	862	948	Open
18-06-2018	Top Picks	Bata India	779	896	Open
16-04-2020	Fundamental	Amber Enterprises	1,116	030	Closed(16/04/2020)
30-03-2020	Fundamental	Amber Enterprises	1,221	1,830	Hold
31-01-2020	Top Picks	Amber Enterprises	1,540	1,830	Open
09-01-2020	Fundamental	Amber Enterprises	1,209	1,030	Hold
25-09-2019	Top Picks	•	901	1100	Open
	·	Amber Enterprises			·
16-02-2019 08-08-2018	Top Picks Top Picks	Amber Enterprises	637 939	910	Open
	·	Amber Enterprises		1135	Open
14-06-2018	Top Picks	Amber Enterprises	1,026	1,230	Open











Exhibit 10: Historical Angel Top Picks/Fundamental Calls

Current Status	Target/Revised Price	Reco Price	Stocks	Top Picks/Fundamental	Date Added
Closed(07/11/2019)		580	M&M	Top Picks	07-11-2019
Open	724	550	M&M	Top Picks	09-08-2019
Open	850	626	M&M	Top Picks	15-02-2019
Open	1050	918	M&M	Top Picks	07-06-2018
Open	990	860	M&M	Top Picks	04-05-2018
Closed(22/01/2020)		1244	HDFC Bank	Fundamental	22-01-2020
Hold	1390	1278	HDFC Bank	Fundamental	20-01-2020
Open	1390	1241	HDFC Bank	Top Picks	23-10-2019
Open	2620	2264	HDFC Bank	Top Picks	23-07-2019
Open	2500	2145	HDFC Bank	Top Picks	22-01-2019
Open	2350	2158	HDFC Bank	Top Picks	24-07-2018
Open	2315	1944	HDFC Bank	Top Picks	02-05-2018
Closed(17/08/2018)	1016	573	Matrimony.com Ltd	Top Picks	04-05-2018
Open	984	781	Matrimony.com Ltd	Top Picks	20-04-2018
Closed(31/01/2020)		138	Parag Milk Foods Limited	Top Picks	31-01-2020
Open	200	149	Parag Milk Foods Limited	Top Picks	25-10-2019
Open	306	190	Parag Milk Foods Limited	Top Picks	07-08-2019
Open	359	211	Parag Milk Foods Limited	Top Picks	12-02-2019
Open	330	256	Parag Milk Foods Limited	Top Picks	06-11-2018
Open	410	310	Parag Milk Foods Limited	Top Picks	15-05-2018
Open	333	249	Parag Milk Foods Limited	Top Picks	16-04-2018
Closed(26/05/2020)		3,732	GMM Pfaudler Limited	Fundamental	26-05-2020
Hold	3,437	2,597	GMM Pfaudler Limited	Fundamental	06-04-2020
Open	3,437	2,528	GMM Pfaudler Limited	Top Picks	29-02-2020
Hold	3,437	3,255	GMM Pfaudler Limited	Fundamental	19-02-2020
Open	3,437	2,925	GMM Pfaudler Limited	Top Picks	07-02-2020
Hold		2,979	GMM Pfaudler Limited	Fundamental	04-02-2020
Open	2,864	2,528	GMM Pfaudler Limited	Top Picks	29-01-2020
Hold		1,986	GMM Pfaudler Limited	Fundamental	15-01-2020
Open	2059	1688	GMM Pfaudler Limited	Top Picks	19-11-2019
Open	1740	1520	GMM Pfaudler Limited	Top Picks	23-09-2019
Open	1570	1470	GMM Pfaudler Limited	Top Picks	11-06-2019
Open	1400	1265	GMM Pfaudler Limited	Top Picks	13-03-2019
Open	1,287	1,170	GMM Pfaudler Limited	Top Picks	27-08-2018
Open	1,200	1,024	GMM Pfaudler Limited	Top Picks	18-08-2018
Open	1,100	984	GMM Pfaudler Limited	Top Picks	07-08-2018
Open	1,020	932	GMM Pfaudler Limited	Fundamental	29-06-2018
Open	900	818	GMM Pfaudler Limited	Fundamental	14-05-2018
Open	861	712	GMM Pfaudler Limited	Fundamental	06-04-2018
Closed(06/12/2019)	001	75	Ashok Leyland	Fundamental	06-12-2019
Hold		70	Ashok Leyland	Fundamental	06-06-2019
Open	156	128	Ashok Leyland	Top Picks	17-08-2018
Closed (26/04/2018)	163	139	Ashok Leyland Ltd	Fundamental	07-03-2018











Exhibit 11: Historical Angel Top Picks/Fundamental Calls

Current Status	Target/Revised Price	Reco Price	Stocks	Top Picks/Fundamental	Date Added
Closed(16/12/2019		160	<b>Greenply Industries</b>	Fundamental	16-12-2019
Oper	364	256	GreenplyIndustries	Fundamental	31-05-2018
Oper	395	340	GreenplyIndustries	Fundamental	03-03-2018
Closed(16/04/2020		402	Safari Industries	Fundamental	16-04-2020
Holo	492	392	Safari Industries	Fundamental	30-03-2020
Oper	492	328	Safari Industries	Top Picks	24-03-2020
Oper	807	623	Safari Industries	Top Picks	43816
Oper	1,071	974	Safari Industries	Top Picks	27-08-2018
Oper	1,000	868	Safari Industries	Top Picks	14-08-2018
Oper	870	788	Safari Industries	Top Picks	07-08-2018
Oper	800	693	Safari Industries	Top Picks	16-07-2018
Oper	750	651	Safari Industries	Top Picks	16-04-2018
Oper	650	532	Safari Industries	Top Picks	21-02-2018
Closed (31/05/2018		348	HSIL Ltd	Top Picks	31-05-2018
Oper	510	433	HSIL Ltd	Top Picks	16-02-2018
Closed(04/11/2019		2500	Elantas Beck India Ltd.	Fundamental	04-11-2019
Oper	2500	2155	Elantas Beck India Ltd.	Fundamental	07-02-2018
Oper	410	342	ICICI Bank	Fundamental	01-06-2020
Closed(05/05/2020		340	ICICI Bank	Fundamental	05-05-2020
Hold	440	311	ICICI Bank	Fundamental	01-04-2020
Oper	590	497	ICICI Bank	Top Picks	02-03-2020
Holo	590	536	ICICI Bank	Fundamental	27-01-2020
Oper	590	526	ICICI Bank	Top Picks	09-12-2019
Oper	532	437	ICICI Bank	Top Picks	29-10-2019
Oper	490	431	ICICI Bank	Top Picks	25-05-2019
Oper	460	343	ICICI Bank	Top Picks	15-02-2019
Oper	411	307	ICICI Bank	Top Picks	30-07-2018
Oper	416	352	ICICI Bank	Top Picks	01-02-2018
Closed(06/03/2020		75	Aditya Birla Capital	Fundamental	06-03-2020
Oper	118	93	Aditya Birla Capital	Fundamental	06-09-2019
Oper	118	89	Aditya Birla Capital	Top Picks	09-08-2019
Oper	130	102	Aditya Birla Capital	Top Picks	04-06-2019
Oper	218	167	Aditya Birla Capital	Top Picks	01-02-2018
Closed (25/06/2020		242	CCL Products	Fundamental	25-06-2020
Oper	360	278	CCL Products	Fundamental	04-01-2018
Closed (29/01/2020		1,449	Nilkamal Ltd	Fundamental	03-01-2018
Oper	2178	1880	Nilkamal Ltd	Fundamental	03-01-2018
Closed (15/01/2018	850	693	Capital First Ltd	Fundamental	01-01-2018
Closed	247	205	Shreyans Industries Ltd	Fundamental	30-12-2017
Closed (09/05/2018	160		Prism Cement Ltd	Fundamental	09-05-2018
	131	118	Prism Cement Ltd	Fundamental	21-12-2017
Closed (17/01/2018	114	92	Menon Bearings Limited	Fundamental	18-12-2017
Closed (09/02/2018	244	188	Ruchira Papers Ltd.	Top Picks	14-12-2017
Closed(17/05/2018		280	Century Plyboards India	Top Picks	17-05-2018
Oper	400	317	Century Plyboards India	Top Picks	28-11-2017
Closed(18/06/2018		85	LT Foods	Top Picks	19-12-2017
	96	74	LT Foods	Top Picks	06-11-2017











Exhibit 12: Historical Angel Top Picks/Fundamental Calls

Current Status	Target/Revised Price	Reco Price	Stocks	Top Picks/Fundamental	Date Added
Closed (01/12/2017)	1277	1111	Endurance Technologies Ltd	Fundamental	16-10-2017
Closed (30/01/2020)		154	GIC Housing	Fundamental	30-01-2020
Hold		252	GIC Housing	Fundamental	06-06-2019
Open	655	533	GIC Housing	Top Picks	11-09-2017
Closed (28/01/2020)		29	Music Broadcast Limited	Fundamental	28-01-2020
Hold		58	Music Broadcast Limited	Fundamental	06-06-2019
Open	475	404	Music Broadcast Limited	Top Picks	10-10-2017
Open	434	368	Music Broadcast Limited	Top Picks	20-07-2017
Closed (30/6/2020)		65.5	L&T Finance Holdings Ltd	Fundamental	30-06-2020
Open	210	171	L&T Finance Holdings Ltd	Fundamental	03-05-2018
Closed (28/8/2017)	179	149	L&T Finance Holdings Ltd	Fundamental	07-07-2017
Closed (1/3/2018)	564	478	Syngene International	Fundamental	06-07-2017
Closed(28/01/2020)		7,065	Maruti	Top Picks	28-01-2020
Open	7,783	5558	Maruti	Top Picks	30-07-2019
Open	8,552	6705	Maruti	Top Picks	29-10-2018
Open	10820	9315	Maruti	Top Picks	27-07-2017
Closed (12/03/2018)	100	127	Karur Vysya Bank	Top Picks	05-06-2017
Closed (16/04/2020)		279	KEI Industries	Fundamental	16-04-2020
Hold	400	295	KEI Industries	Fundamental	06-04-2020
Open	400	257	KEI Industries	Top Picks	19-03-2020
Open	658	517	KEI Industries	Top Picks	21-01-2020
Hold		542	KEI Industries	Fundamental	13-11-2019
Open	556	464	KEI Industries	Top Picks	07-08-2019
Open	486	349	KEI Industries	Top Picks	12-02-2019
Open	589	481	KEI Industries	Top Picks	23-05-2018
Open	508	433	KEI Industries	Top Picks	21-05-2018
Open	486	400	KEI Industries	Top Picks	25-01-2018
Open	207	167	KEI Industries	Top Picks	04-01-2017
Closed (27/05/2020)		2,425	Alkem Lab.	Top Picks	27-05-2020
Open	3,300	2,687	Alkem Lab.	Top Picks	17-04-2020
Closed (31/05/2018)		1978	Alkem Lab	Top Picks	31-05-2018
Open	2441	1700	Alkem Lab	Top Picks	01-12-2016
Closed (18/02/2018)	534	267	Asian Granito	Top Picks	17-10-2016
Closed (17/05/2018)		460	TV Today Network	Top Picks	17-05-2018
Open	603	297	TV Today Network	Top Picks	04-08-2016
Closed(30/01/2019)		162	DHFL	Fundamental	30-01-2019
Open	720	189	DHFL	Top Picks	05-04-2016
Closed(25/06/2018)		207	Navkar Corporation	Top Picks	25-06-2018
Open	265	207	Navkar Corporation	Top Picks	05-01-2016
Closed(09/12/2019)		813	Blue Star	Top Picks	09-12-2019
Open	867	357	Blue Star	Top Picks	08-12-2015
Closed(28/01/2020)		229	Siyaram Silk Mills	Fundamental	29-01-2020
Hold		337	Siyaram Silk Mills	Fundamental	06-06-2019
Open	851	186	Siyaram Silk Mills	Top Picks	30-10-2015











Research Team Tel: 022 - 39357800 E-mail: research@angelbroking.com Website: www.angelbroking.com

### **DISCLAIMER:**

Angel Broking Limited (hereinafter referred to as "Angel") is a registered Member of National Stock Exchange of India Limited, Bombay Stock Exchange Limited, Metropolitan Stock Exchange Limited, Multi Commodity Exchange of India Ltd and National Commodity & Derivatives Exchange Ltd It is also registered as a Depository Participant with CDSL and Portfolio Manager and Investment Adviser with SEBI. It also has registration with AMFI as a Mutual Fund Distributor. Angel Broking Limited is a registered entity with SEBI for Research Analyst in terms of SEBI (Research Analyst) Regulations, 2014 vide registration number INH000000164. Angel or its associates has not been debarred/ suspended by SEBI or any other regulatory authority for accessing /dealing in securities Market. Angel or its associates/analyst has not received any compensation / managed or co-managed public offering of securities of the company covered by Analyst during the past twelve months.

This document is solely for the personal information of the recipient, and must not be singularly used as the basis of any investment decision. Nothing in this document should be construed as investment or financial advice. Each recipient of this document should make such investigations as they deem necessary to arrive at an independent evaluation of an investment in the securities of the companies referred to in this document (including the merits and risks involved), and should consult their own advisors to determine the merits and risks of such an investment.

Reports based on technical and derivative analysis center on studying charts of a stock's price movement, outstanding positions and trading volume, as opposed to focusing on a company's fundamentals and, as such, may not match with a report on a company's fundamentals. Investors are advised to refer the Fundamental and Technical Research Reports available on our website to evaluate the contrary view, if any

The information in this document has been printed on the basis of publicly available information, internal data and other reliable sources believed to be true, but we do not represent that it is accurate or complete and it should not be relied on as such, as this document is for general guidance only. Angel Broking Limited or any of its affiliates/ group companies shall not be in any way responsible for any loss or damage that may arise to any person from any inadvertent error in the information contained in this report. Angel Broking Limited has not independently verified all the information contained within this document. Accordingly, we cannot testify, nor make any representation or warranty, express or implied, to the accuracy, contents or data contained within this document. While Angel Broking Limited endeavors to update on a reasonable basis the information discussed in this material, there may be regulatory, compliance, or other reasons that prevent us from doing so.

This document is being supplied to you solely for your information, and its contents, information or data may not be reproduced, redistributed or passed on, directly or indirectly.

Neither Angel Broking Limited, nor its directors, employees or affiliates shall be liable for any loss or damage that may arise from or in connection with the use of this information.





