May 27, 2021

Market Cues

Indian markets are likely to open positive tracking global indices and SGX Nifty.

Stocks moved mostly higher over the course of the trading day on Wednesday, partly offsetting the modest weakness seen in the previous session. The major averages all closed in positive territory, although the tech-heavy Nasdaq outperformed its counterparts. After ending Tuesday's trading marginally lower, the Nasdaq climbed 0.6 percent to 13,738.00. while the narrower Dow inched up less than a tenth of a percent to 34,323.05.

European stocks ended mixed on Wednesday with investors largely making cautious moves, reacting to earnings announcements and the latest batch of economic data, and following cryptocurrency movements. Easing worries about inflation, and continued optimism about global economic recovery aided sentiment. U.S. Treasury yields were mixed after Federal Reserve officials reiterated their dovish views on easy monetary policy and inflation The Pan European Stoxx 600 ended flat. The U.K.'s FTSE 100 down 0.04%.

Indian shares ended notably higher on Wednesday as data showed the country's daily recoveries continued to outnumber the daily new coronavirus cases for the 13th consecutive day. Positive cues from global markets also offered support after several Federal Reserve officials reiterated that any inflation will be transitory and the Fed will maintain its current dovish monetary policy stance. Financials and IT stocks led the surge, while metal stocks succumbed to profit taking as the surge across commodity prices eased amid China's warning against hoarding and speculation. The 30-share BSE Sensex jumped 0.75 percent, to settle at 51,017.52. The broader NSE Nifty index ended up 0.61 percent, at 15,301.45.

News Analysis

Opinion divided on SPAC-tacular route for foreign listing of start-ups Detailed analysis on Pg2

Investor's Ready Reckoner

Key Domestic & Global Indicators

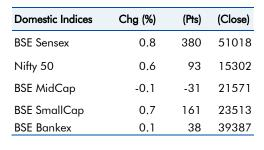
Stock Watch: Latest investment recommendations on 150+ stocks

Refer Pg7 onwards

Top Picks

| Company | Sector | Rating | CMP (₹) | Target (₹) | Upside (%) |
|--------------------|----------------|--------|------------|---------------|---------------|
| IDFC First Bank | Bank | Виу | 58 | 77 | 33.2 |
| Galaxy Surfactants | Chemicals | Buy | 3,062 | 3,600 | 17.6 |
| NRB Bearing | Auto | Вυу | 117 | 150 | 28.1 |
| Escorts | Commercial Veh | Вυу | 1,138 | 1,573 | 38.2 |

More Top Picks on Pg3



Powered By

📥 Angel Broking

Service Truly Personalized

| Global Indices | Chg (%) | (Pts) | (Close) |
|----------------|---------|-------|---------|
| Dow Jones | 0.03 | 11 | 34,323 |
| Nasdaq | 0.59 | 81 | 13,738 |
| FTSE | -0.04 | -3 | 7,027 |
| Nikkei | 0.3 | 88 | 28,642 |
| Hang Seng | 0.9 | 255 | 29,166 |
| Shang Com | 0.3 | 12 | 3,593 |

| Advances / Declines | BSE | NSE |
|---------------------|-------|-------|
| Advances | 1,904 | 1,243 |
| Declines | 1,231 | 732 |
| Unchanged | 146 | 69 |

| Volumes (₹ Cr) | |
|----------------|--------|
| BSE | 4,998 |
| NSE | 69,145 |

| Net Inflows (₹ Cr) | Net | Mtd | Ytd |
|--------------------|--------|--------|---------|
| FII | 3,307 | 22,020 | 36,837 |
| *MFs | -1,118 | -5,678 | -18,659 |

| Top Gainers | Price (₹) | Chg (%) |
|-------------|-----------|---------|
| INGERRAND | 998 | 11.6 |
| PATELENG | 16 | 13.5 |
| TCI | 367 | 20.0 |
| JPASSOCIAT | 9 | 13.5 |
| INDOCO | 398 | 17.5 |

| Top Loser | Price (₹) | Chę | g (%) |
|-----------|-----------|------|-------|
| BANARISUG | 17 | 07 | -4.3 |
| KENNAMET | 12 | 29 | -5.0 |
| VAKRANGEE | | 45 | -5.0 |
| IGARASHI | 4 | 457 | |
| POLYPLEX | 11 | 1129 | |

As on May 26, 2021

Angel Broking Wins Global Marketing Excellence Awards Across 90 Countries







Opinion divided on SPAC-tacular route for foreign listing of start-ups

Powered B

With shares of special purpose acquisition companies (SPACs) tumbling from their February peak (various SPAC indices say they are down 20-30 per cent), opinion is divided over whether they are still an attractive route for Indian start-ups making a beeline for this route to list their companies in the US.

The companies reportedly considering the SPAC route include Grofers, PolicyBazaar, Flipkart, among others. However, the companies have officially maintained a stoic silence. The country's first big-ticket SPAC listing of ReNew Power is already underway, with investors being brought in, and is expected to be listed sometime in the early third quarter of this year

SPAC – also known as a blank-cheque company – is essentially a shell corporation set up by investors with the sole purpose of raising money through an initial public offering (IPO) to eventually acquire another company. But initial investors have the option to redeem their shares without losing any money, and the company has to go for a fresh raise from a new set of investors. The big problem, many say, is the dissonance between the different kinds of investors. The sponsors who set up and manage the SPAC get a free promoter stake of 20 per cent in the company and can make huge multiple returns within a few months. Their focus is to promote the target company performance and increase valuation, which directly benefits them.

Says Parth Gandhi, founder and chief investment officer, Bombay Capital: "SPACs are an alternative liquidity mechanism for investors in unlisted companies. However, the key issue is to get alignment between sponsors, initial investors, target company investors, and retail investors. As in all 'flavour of the moment' trends, there is usually some reality and a significant hype. Investors have to look through the hype and find the few SPACs which actually create value for investors, as opposed to just sponsors and initial investors."

Economic News

- Footwear, readymade garments likely to attract higher rates of GST
- Time has come for fiscal stimulus to support the economy: Uday Kotak
- Global satellite communication companies get govt's signal booster

Corporate News

- PowerGrid Infrastructure Investment Trust ends debut trade at 3% premium
- Bharti Airtel, Jio call on the digital game, but it's a long haul yet
- Karnataka Bank Q4 net profit rises 15% at Rs 31 cr; NII declines 13%







Top Picks

| Company | Market Cap (₹ Cr) | CMP (₹) | Target (₹) | Upside (%) | Rationale |
|--------------------------|----------------------|------------|---------------|---------------|---|
| IDFC First Bank | 35,847 | 58 | 77 | 33.2 | We believe efforts to built liability franchise, fresh capital infusion and provision taken on wholesale book will help to tide over this difficult time. The IDFC First Bank is trading (0.7 x FY22ABV) at a significant discount to historical average valuations. |
| Galaxy Surfactants | 10,855 | 3,062 | 3,600 | 17.6 | Galaxy Surfactants is a market leader in oleo chemical-based surfactants, which is used in personal and home care products. The company has been increasing its share of high margin specialty care products in its portfolio which now accounts for ~ 40% of its revenues while the balance is accounted for by the performance surfactant business. The company has a very strong relationship with MNC clients like Unilever, P&G, Henkel, Colgate-Palmolive and supplies raw materials to them not only in India but also in US, EU and MENA region. |
| NRB Bearings | 1,135 | 117 | 150 | 28.1 | NRB is one of the leading suppliers of bearings to Auto companies. The company supplies bearings to two wheelers, PV, CV, three wheelers and tractors OEMs and has a wide customer base. The company has also been focusing on exports markets in order to diversify its revenue base. |
| Escorts Ltd | 15,350 | 1,138 | 1,573 | 38.2 | Escorts is a prominent tractor player domestically with market share in excess of 11%. With rural India relatively less impacted due to Covid-19, record food-grain procurement by government agencies as well as better than expected Kharif crop in 2020, we expect the tractor industry will continue to outperform the larger automobile space in FY21. The company has also reported a strong growth of 25.7% YoY in Q3FY21 which is expected to continue into the fourth quarter driven by strong demand. |
| Federal Bank | 17,368 | 87 | 110 | 26.4 | Federal bank is one of India's largest old generation private sector banks with total assets of Rs. 1.9 lakh cr. with deposits of Rs. 1.56 lakh cr. and a loan book of Rs. 1.2 lakh cr in F21. NPA's have remained steady for the bank over the past few years with GNPA for Q3FY21 at 3.38% while NNPA ratio stood at 1.14%. PCR at the end of Q3FY21 stood at ~67% which we believe is adequate. Restructuring book is expected to be at Rs. 1,500-1,600 crore out of which Rs. 1,067 crores have already been restructured. This is against earlier expectations of total restructuring of Rs. 3,000-3,500 crore |
| Carborundum Universal | 11,376 | 600 | 660 | 10.0 | Carborundum Universal (CUMI) is part of the Murugappa group and is a leading manufacturer of abrasives, industrial ceramics, refractories, and electro minerals in India having application across diversified user industries. The company is expected to benefit from improving demand scenarios across its end user industries such as auto, auto components, engineering and others. While demand from the Auto sector has been robust we expect demand from metal industry pick up, given increased economic activity. |

Angel Broking Wins Global Marketing Excellence Awards Across 90 Countries

📉 LAUNCH OF THE YEAR ARQ

TECHNOLOGY EFFECTIVENESS ARQ <u>www.angelbroking.com</u>

BEST TRADING APP Angel Broking App



MASTER BRAND 2016 Angel Broking



Continued....

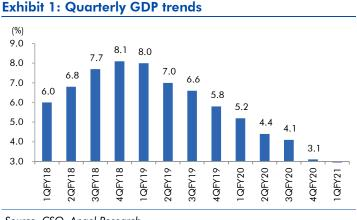
| Company | Market Cap (₹ Cr) | CMP (₹) | Target (₹) | Upside (%) | Rationale |
|---|----------------------|------------|---------------|---------------|---|
| Shriram City Union | 11,916 | 1,805 | 2,100 | 16.3 | Shriram City Union Finance is part of the Shriram group and is in the high margin business of lending to small businesses, which account for 57.3% of the loan book as of end FY20. It reported a strong 50% sequential growth in disbursement for the quarter which led to a 3.7% qoq growth in AUM to ~ Rs. 28,500crore. We are positive on the company as we believe that the worst is over in terms of asset quality, which along with growth momentum should lead to a rerating for the company. |
| GNA Axles | 947 | 441 | 550 | 24.7 | GNA Axles is one of the leading suppliers of rear axles to the Auto industry. GNA is expected to be one of the biggest beneficiaries of strong growth outlook for truck sales in US and Europe markets which are witnessing strong recovery in demand. US which accounts for almost 40% of the company's revenues has been registering strong class 8 truck sales. At current level the stock is trading at a P/E multiple of 9xFY23E,given inexpensive valuations we believe that the stock offers value at current levels. |
| PVR | 7,691 | 1,266 | 1,500 | 18.5 | PVR is the largest multiplex chain in India with 800+ screens across India and multiplex screens are gaining ground at the expense of single screen. Share prices have corrected significantly as most of the theaters are operating at very low capacity utilization due to the lack of major releases due to the Covid-19 crisis. However, with a significant decrease in Covid-19 cases over the past few months we believe that it's a matter of time before we see new releases by production houses post April 2021 which should lead to significant increase in business for the companies. |
| Cromptongreaves Consumer Electricals | 24,846 | 396 | 480 | 21.3 | CGCEL is of India's leading fast moving electrical goods (FMEG) company with a strong presence in the fan and residential pump category. The company is leveraging its strong distribution network to expand into other product categories like water pump, lightings and small appliances fan business up from 14% in FY17 and is expected to improve further. Moreover, the company has posted a strong set of numbers for Q3FY21 with revenue growing by 25.8% YoY to Rs.1348 crore. PBT for the quarter was up by 45.6% yoy at Rs.202.5 crore. |
| Ashok Leyland | 36,856 | 126 | 145 | 15.5 | Ashok Leyland Ltd (ALL) is one of the leading players in Indian CV industry with a 32% market share in the MHCV segment and has strong presence in LCV segment also. While demand for the LCV segment has been growing smartly post the pandemic, demand for the MHCV segment has also started to recover over the past few months. We believe that the company is ideally placed to capture the growth revival in the CV segment and will be the biggest beneficiary of the Government's voluntary scrappage policy and hence rate the stock a BUY. |
| Apollo Hospitals | 45,800 | 3,185 | 3,700 | 16.2 | Apollo hospitals engage in the business of providing healthcare Service, Apollo hospitals is the largest private healthcare company in India. Company having 44 owned hospitals with Operational beds of 7500+. We expect the company to report very strong revenue growth in upcoming quarters as higher occupancy due to covid 2nd wave in India, we expect this quarter to report vacancy levels of more than 75% along with that We expect pharmacy growth and LOS to increase further. Company having capacity of 10300+ beds out of which 7500 beds are operational only, we expect these beds to come in operation soon and start contributing in revenue along with this company is not looking for any brown field expansion in upcoming years. |

Angel Broking Wins Global Marketing Excellence Awards Across 90 Countries TECHNOLOGY EFFECTIVENESS



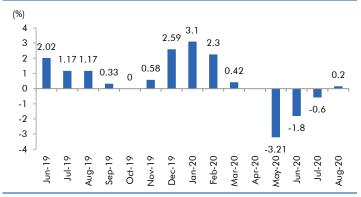


Macro watch



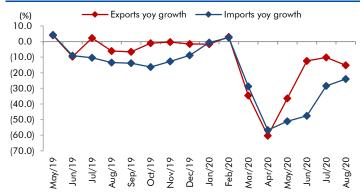
Source: CSO, Angel Research

Exhibit 3: Monthly WPI inflation trends



Source: MOSPI, Angel Research

Exhibit 5: Exports and imports growth trends

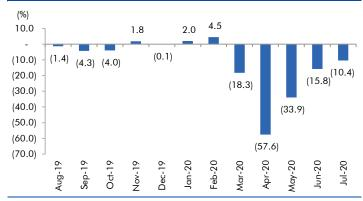


Source: Bloomberg, Angel Research As of 05 Oct, 2020



Angel Broking

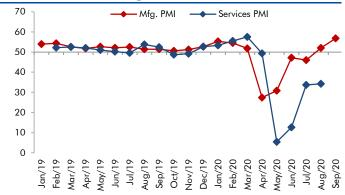
Service Truly Personalized



Powered By

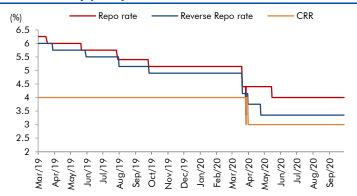
Source: MOSPI, Angel Research

Exhibit 4: Manufacturing and services PMI



Source: Market, Angel Research; Note: Level above 50 indicates expansion

Exhibit 6: Key policy rates



Source: RBI, Angel Research

LAUNCH OF THE YEAR

TECHNOLOGY EFFECTIVENESS

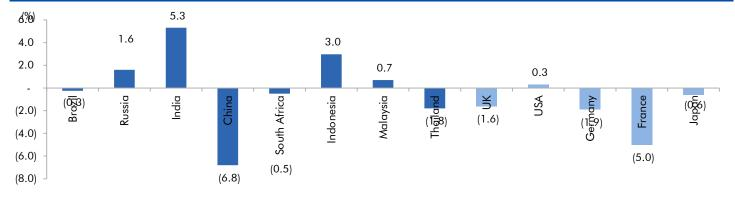


Global watch

🗮 Angel Broking

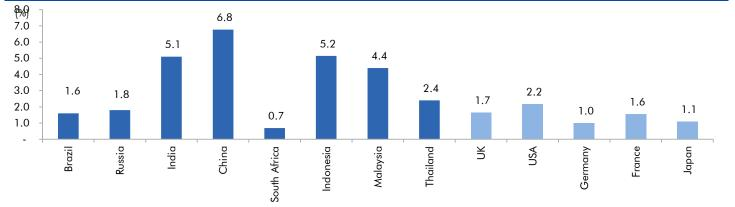
Service Truly Personalized





Source: Bloomberg, Angel Research As of 05 Oct, 2020

Exhibit 2: 2017 GDP Growth projection by IMF (%, yoy) across select developing and developed countries



Source: IMF, Angel Research As of 05 Oct, 2020

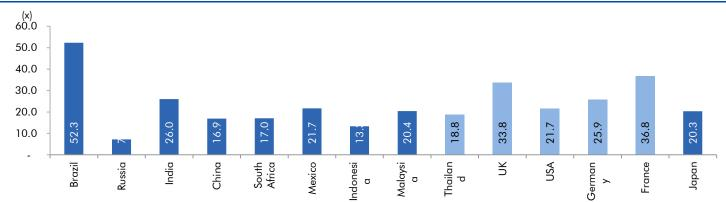


Exhibit 3: One year forward P-E ratio across select developing and developed countries

Source: IMF, Angel Research As of 05 Oct, 2020

Angel Broking Wins Global Marketing Excellence Awards Across 90 Countries LAUNCH OF THE YEAR

TECHNOLOGY EFFECTIVENESS

BEST TRADING APP

1

Powered By

Angel Broking[®] Service Truly Personalized



Exhibit 4: Relative performance of indices across globe

| | | | | Returns | (%) |
|--------------|--------------------|---------------|------|---------|-------|
| Country | Name of index | Closing price | 1M | 3M | 1YR |
| Brazil | Bovespa | 94603 | -7.4 | -4.4 | -9.1 |
| Russia | Micex | 2901 | -2.5 | 2.4 | 7.1 |
| India | Nifty | 11416 | -1.0 | 6.1 | 0.9 |
| China | Shanghai Composite | 3218 | -5.5 | -3.4 | 10.5 |
| South Africa | Тор 40 | 50159 | -3.6 | -5.2 | 1.2 |
| Mexico | Mexbol | 36626 | -1.4 | -3.3 | -15.6 |
| Indonesia | LQ45 | 761 | -9.7 | -1.8 | -19.1 |
| Malaysia | KLCI | 1496 | -1.3 | -2.6 | -3.9 |
| Thailand | SET 50 | 788 | -6.6 | -13.6 | -26.5 |
| USA | Dow Jones | 27963 | -2.4 | 6.4 | 5.2 |
| UK | FTSE | 5877 | 0.3 | -6.5 | -20.1 |
| Japan | Nikkei | 23184 | -0.3 | 2.1 | 6.5 |
| Germany | DAX | 12748 | -1.5 | 0.1 | 4.0 |
| France | CAC | 4830 | -2.2 | -4.2 | -13.7 |

Source: Bloomberg, Angel Research As of 05 Oct, 2020



1





1





Exhibit 7: Historical Angel Top Picks/Fundamental Calls

| Current Status | Target/Revised Price | Reco Price | Stocks | Top Picks/Fundamental | Date Added |
|---------------------|----------------------|------------|-----------------------|-----------------------|-------------|
| Open | 480 | 386 | Crompton greaves | Top Picks | 17-03-2021. |
| Open | 1800 | 1418 | PVR | Top Picks | 12-03-2021 |
| Open | 110 | 87 | Federal Bank | Top Picks | 18-02-2021 |
| Open | 68 | 56 | IDFC First Bank | Top Picks | 18-02-2021 |
| Open | 500 | 414 | GNA Axles | Top Picks | 17-02-2021 |
| Open | 1800 | 1492 | Shriram City Union | Top Picks | 28-02-2021 |
| Closed(17/02/2021) | | 1468 | Shriram City Union | Top Picks | 17-02-2021 |
| Closed(28/04/2021) | | 926 | HCL Technologies | Top Picks | 28-04-2021 |
| Open | 1,161 | 965 | HCL Technologies | Top Picks | 11-02-2021 |
| Open | 2100 | 1,655 | Shriram City Union | Top Picks | 06-05-2021 |
| Open | 1800 | 1,468 | Shriram City Union | Top Picks | 08-02-2021 |
| Open | 600 | 528 | Carborundum Universal | Top Picks | 09-02-2021 |
| Open | 550 | 452 | Carborundum Universal | Top Picks | 05-02-2021 |
| Closed(16/03/2021) | | 249 | PNC Infratech | Top Picks | 16-03-2021 |
| Open | 340 | 258 | PNC Infratech | Top Picks | 08-02-2021 |
| Open | 268 | 231 | PNC Infratech | Top Picks | 04-02-2021 |
| Closed(03/03/2021 | | 429 | Narayana Hrudayalaya | Top Picks | 03-03-2021 |
| Open | 550 | 419 | Narayana Hrudayalaya | Top Picks | 20-01-2021 |
| Open | 61 | 55 | IDFC First Bank | Top Picks | 20-01-2021 |
| Closed(15/01/2021 | | 372 | Gujarat Gas | Top Picks | 15-01-2021 |
| Open | 450 | 376 | Gujarat Gas | Top Picks | 24-12-2020 |
| Closed(04/02/2021) | | 2465 | Whirlpool of India | Top Picks | 04-02-2021 |
| Open | 3027 | 2527 | Whirlpool of India | Top Picks | 24-12-2020 |
| Open | 150 | 128 | NRB Bearings | Top Picks | 09-02-2021 |
| Open | 135 | 114 | NRB Bearings | Top Picks | 06-01-2021 |
| Open | 118 | 100 | NRB Bearings | Top Picks | 18-12-2020 |
| Open | 500 | 419 | Narayana Hrudalaya | Top Picks | 18-12-2020 |
| Open | 2609 | 2165 | Whirlpool of India | Top Picks | 18-12-2020 |
| Closed(13/01/2021) | | 387 | Bandhan Bank | Top Picks | 13-01-2021 |
| Open | 525 | 429 | Bandhan Bank | Top Picks | 11-12-2020 |
| Open | 450 | 359 | Bandhan Bank | Top Picks | 26-11-2020 |
| Open | 397 | 339 | Gujarat Gas | Top Picks | 25-11-2020 |
| Closed (01/02/2021) | | 6,470 | Atul Ltd | Top Picks | 01-02-2021 |
| Open | 7,339 | 6,072 | Atul Ltd | Top Picks | 28-10-2020 |
| Closed(03/11/2020) | | 681 | Hind. Aeronautics | Top Picks | 03-11-2020 |
| Open | 1,125 | 926 | Hind. Aeronautics | Top Picks | 03-09-2020 |
| Closed(28/09/2020) | | 143 | Chalet Hotel | Top Picks | 28-09-2020 |
| Open | 200 | 165 | Chalet Hotel | Top Picks | 28-08-2020 |
| Closed(27/04/2021) | | 2254 | Metropolis Healthcare | Top Picks | 27-04-2021 |
| Open | 2590 | 2270 | Metropolis Healthcare | Top Picks | 22-03-2021 |
| Open | 2380 | 1944 | Metropolis Healthcare | Top Picks | 22-03-2021 |
| Closed(11/02/2021 | | 2120 | Metropolis Healthcare | Top Picks | 11-02-2021 |
| Open | 2,360 | 1,950 | Metropolis Healthcare | Top Picks | 06-10-2020 |
| Open | 2,156 | 1,832 | Metropolis Healthcare | Top Picks | 28-08-2020 |
| Open | 350 | 304 | Inox Leisure | Top Picks | 28-08-2020 |
| Closed(04/02/2021) | | 5710 | Hawkins Cooker | Top Picks | 04-02-2021 |
| Open | 6776 | 5647 | Hawkins Cooker | Top Picks | 24-12-2020 |
| | | 5,211 | Hawkins Cooker | Top Picks | 17-09-2020 |

Angel Broking Wins Global Marketing Excellence Awards Across 90 Countries TECHNOLOGY EFFECTIVENESS

BEST TRADING APP

Market Outlook Angel Broking Service Truly Personalized May 27, 2021 5,682 27-08-2020 Top Picks Hawkins Cooker 4,918 Open 17-11-2020 Top Picks **VIP** Industries 311 Closed(17/11/2020) 17-09-2020 Top Picks **VIP** Industries 325 375 Open

| 17-09-2020 | Top Picks | VIP Industries | 325 | 3/5 | Open |
|------------|-----------|------------------------------|-------|-------|--------------------|
| 27-08-2020 | Top Picks | VIP Industries | 303 | 348 | Open |
| 16-03-2021 | Top Picks | JK Lakshmi Cement | 424 | | Closed(16/03/2021) |
| 04-12-2020 | Top Picks | JK Lakshmi Cement | 363 | 422 | Open |
| 17-11-2020 | Top Picks | JK Lakshmi Cement | 342 | 391 | Open |
| 05-11-2020 | Top Picks | JK Lakshmi Cement | 292 | 355 | Open |
| 24-08-2020 | Top Picks | JK Lakshmi Cement | 287 | 328 | Open |
| 01-12-2020 | Top Picks | Cholamandalam Inv & Fin Comp | 360 | 453 | Open |
| 05-10-2020 | Top Picks | Cholamandalam Inv & Fin Comp | 307 | 332 | Open |
| 03-10-2020 | Top Picks | Cholamandalam Inv & Fin Comp | 257 | 290 | Open |
| 24-08-2020 | Top Picks | Cholamandalam Inv & Fin Comp | 232 | 280 | Open |
| 06-05-2021 | Top Picks | Persistent Systems | 2,253 | 2500 | Open |
| 15-01-2021 | Top Picks | Persistent Systems | 1,620 | | Closed(15/01/2021) |
| 24-08-2020 | Top Picks | Persistent Systems | 1,040 | 1,149 | Open |
| 02-09-2020 | Top Picks | Alembic Pharma | 921 | | Closed(02/09/2020) |
| 04-08-2020 | Top Picks | Alembic Pharma | 1,017 | 1,400 | Open |
| 07-01-2021 | Top Picks | Persistent Systems | 1,514 | 1,776 | Open |
| 28-09-2020 | Top Picks | Persistent Systems | 1,270 | 1,531 | Open |
| 25-08-2020 | Top Picks | Persistent Systems | 1,090 | 1,276 | Open |
| 29-07-2020 | Top Picks | Persistent Systems | 885 | 1,085 | Open |
| 30-10-2020 | Top Picks | Zensar Technologies | 179 | | Closed(30/10/2020) |
| 17-09-2020 | Top Picks | Zensar Technologies | 194 | 234 | Open |
| 29-07-2020 | Top Picks | Zensar Technologies | 155 | 204 | Open |
| 13-01-2021 | Top Picks | Swaraj Engines | 1,415 | | Closed(13/01/2021) |
| 24-08-2020 | Top Picks | Swaraj Engines | 1,645 | 1,891 | Open |
| 08-06-2020 | Top Picks | Swaraj Engines | 1290 | 1,665 | Open |
| 19-11-2020 | Top Picks | Endurance Tech | 1,036 | | Closed(19/11/2020) |
| 24-08-2020 | Top Picks | Endurance Tech | 1,039 | 1,297 | Open |
| 08-06-2020 | Top Picks | Endurance Tech | 838 | 1015 | Open |
| 07-01-2021 | Top Picks | IDFC First Bank | 46 | 55 | Open |
| 25-11-2020 | Top Picks | IDFC First Bank | 36 | 44 | Open |
| 11-11-2020 | Top Picks | IDFC First Bank | 33.2 | 40 | Open |
| 29-08-2020 | Top Picks | IDFC First Bank | 34 | 36 | Open |
| 08-06-2020 | Top Picks | IDFC First Bank | 25.6 | 32 | Open |
| 14-07-2020 | Top Picks | Axis Bank | 423 | | Closed(14/07/2020) |
| 03-06-2020 | Top Picks | Axis Bank | 424 | 500 | Open |
| 21-07-2020 | Top Picks | Bajaj Finance | 3,255 | | Closed(21/07/2020) |
| 24-06-2020 | Top Picks | Bajaj Finance | 3,027 | 3,550 | Open |
| 03-06-2020 | Top Picks | Bajaj Finance | 2,455 | 3,000 | Open |
| 13-01-2021 | Top Picks | Escorts Ltd | 1,387 | 1,573 | Open |
| 03-08-2020 | Top Picks | Escorts Ltd | 1,110 | | Closed(03/08/2020) |
| 01-06-2020 | Top Picks | Escorts Ltd | 970 | 1,150 | Open |
| 14-08-2020 | Top Picks | HDFC Ltd | 1,813 | | Closed(14/08/2020 |
| 01-06-2020 | Top Picks | HDFC Ltd | 1,756 | 1,950 | Open |
| 20-08-2020 | Top Picks | Dr. Reddy Lab | 4,483 | | Closed(20/08/2020) |
| 30-06-2020 | Top Picks | Dr. Reddy Lab | 4,516 | 5,000 | Open |
| 28-05-2020 | Top Picks | , Dr. Reddy Lab | 3,877 | | Open |
| 27-05-2020 | Top Picks | , Dhanuka Agritech | 573 | | Closed(27/05/2020) |
| 16-05-2020 | Top Picks | Dhanuka Agritech | 482 | 589 | Open |
| | | 5 | | | • |

Angel Broking Wins Global Marketing Excellence Awards Across 90 Countries LAUNCH OF THE YEAR

TECHNOLOGY EFFECTIVENESS

ARQ <u>www.angelbroking.com</u>

1

BEST TRADING APP

Angel Broking[®] Service Truly Personalized



| 07-05-2020 | Top Picks | Dhanuka Agritech | 438 | 520 | Open |
|--------------------------|------------------------|--------------------------------|------------|------------|----------------------------|
| 31-08-2020 | Top Picks | PI Industries | 1,916 | | Closed(31/08/2020) |
| 07-08-2020 | Top Picks | PI Industries | 1,947 | 2,416 | Open |
| 24-04-2020 | Top Picks | PI Industries | 1,507 | 2,087 | Open |
| 28-04-2021 | Top Picks | Galaxy Surfactants | 2,685 | 3200 | Open |
| 23-04-2021 | Top Picks | Galaxy Surfactants | 2,550 | 2,750 | Open |
| 04-01-2021 | Top Picks | Galaxy Surfactants | 2,133 | 2,569 | Open |
| 18-11-2020 | Top Picks | Galaxy Surfactants | 1,996 | 2,284 | Open |
| 05-11-2020 | Top Picks | Galaxy Surfactants | 1,773 | 2,075 | Open |
| 04-11-2020 | Top Picks | Galaxy Surfactants | 1,664 | 1,997 | Open |
| 13-08-2020 | Top Picks | Galaxy Surfactants | 1,751 | | Closed(13/08/2020) |
| 07-07-2020 | Top Picks | Galaxy Surfactants | 1,576 | 1,800 | Open |
| 03-07-2020 | Top Picks | Galaxy Surfactants | 1,600 | 1,750 | Open |
| 24-04-2020 | Top Picks | Galaxy Surfactants | 1,394 | 1,610 | Open |
| 13-08-2020 | Top Picks | Aarti Industries | 1,012 | | Closed(13/08/2020) |
| 05-07-2020 | Top Picks | Aarti Industries | 926 | 1,165 | Open |
| 29-04-2020 | Top Picks | Aarti Industries | 1,111 | 1,284 | Open |
| 27-04-2020 | Top Picks | Aarti Industries | 1,018 | 1,164 | Open |
| 24-04-2020 | Top Picks | Aarti Industries | 929 | 1,084 | Open |
| 02-11-2020 | Top Picks | Reliance Ind. | 1,912 | | Closed(02/11/2020) |
| 11-09-2020 | Top Picks | Reliance Ind. | 2,319 | 2,543 | Open |
| 11-07-2020 | Top Picks | Reliance Ind. | 1,878 | 2,277 | Open |
| 22-06-2020 | Top Picks | Reliance Ind. | 1,747 | 1,937 | Open |
| 20-05-2020 | Top Picks | Reliance Ind. | 1,441 | 1,748 | Open |
| 28-04-2020 | Top Picks | Reliance Ind. | 1,430 | 1,626 | Open |
| 24-04-2020 | Top Picks | Reliance Ind. | 1,372 | 1,520 | Open |
| 17-04-2020 | Top Picks | Reliance Ind. | 1,205 | 1,412 | Open |
| 14-09-2020 | Top Picks | Britannia Ind. | 3,786 | | Closed(14/09/2020) |
| 28-04-2020 | Top Picks | Britannia Ind. | , 3,194 | 3,550 | Open |
| 16-04-2020 | Top Picks | Britannia Ind. | 2,832 | 3,320 | Open |
| 06-05-2020 | Top Picks | Dabur India | 450 | | Closed(06/05/2020) |
| 16-04-2020 | Top Picks | Dabur India | 501 | 570 | Open |
| 08-06-2020 | Top Picks | Infosys | 708 | | Closed on(08/06/2020) |
| 16-04-2020 | Top Picks | Infosys | 625 | 841 | Open |
| 13-08-2020 | Top Picks | L&T Infotech | 2,504 | | Closed(13/08/2020) |
| 22-07-2020 | Top Picks | L&T Infotech | 2,338 | 2,611 | Open |
| 08-07-2020 | Fundamental | L&T Infotech | 2,054 | | Open |
| 26-05-2020 | Top Picks | L&T Infotech | 1,787 | 2,038 | Open |
| 16-04-2020 | Top Picks | L&T Infotech | 1,493 | 1,803 | Open |
| 09-04-2020 | Top Picks | Dr.Lal Path Labs | 1,462 | 1,000 | Closed(09/04/2020) |
| 06-04-2020 | Top Picks | Dr.Lal Path Labs | 1,384 | 1,768 | Open |
| 12-08-2020 | Top Picks | Ipca Labs | 2,037 | 1,700 | Closed(12/08/2020) |
| 04-08-2020 | Top Picks | Ipca Labs | 1,987 | 2,400 | Open |
| 06-04-2020 | Top Picks | Ipca Labs | 1,332 | 1,900 | |
| 24-08-2020 | Top Picks | Bharti Airtel | 520 | 1,700 | Open Closed(24/08/2020) |
| 05-07-2020 | | | 520 | 670 | |
| | Top Picks | Bharti Airtel Bharti Airtel | | 672 | Open |
| 12-05-2020 16-04-2020 | Top Picks Top Picks | Bharti Airtel | 560 510 | 629 594 | Open |
| | | | | | Open |
| 09-04-2020 | Top Picks | Bharti Airtel Bharti Airtel | 462 421 | 543 492 | Open |
| 06-04-2020 | Top Picks | briani Amer | 421 | 472 | Open |
| | | | | | |

Angel Broking Wins Global Marketing Excellence Awards Across 90 Countries

BEST TRADING APP M Angel Broking App

1 Source: Company, Angel Research

Exhibit 8: Historical Angel Top Picks/Fundamental Calls

| Date Added | Top Picks/Fundamental | Stocks | Reco Price | Target/Revised Price | Current Status |
|------------|-----------------------|--------------------|------------|----------------------|-----------------------|
| 08-06-2020 | Top Picks | P&G Hygiene | 10150 | | Closed on(08/06/2020) |
| 16-04-2020 | Top Picks | P&G Hygiene | 11,128 | 12,230 | Open |
| 02-04-2020 | Top Picks | P&G Hygiene | 10,161 | 11,670 | Open |
| 08-06-2020 | Top Picks | Nestle India | 17,160 | | Closed on(08/06/2020) |
| 09-04-2020 | Top Picks | Nestle India | 16,848 | 20,687 | Open |
| 30-03-2020 | Top Picks | Nestle India | 15,091 | 17,355 | Open |
| 08-07-2020 | Top Picks | Hindustan Unilever | 2,185 | | Closed on(08/07/2020 |
| 08-05-2020 | Top Picks | Hindustan Unilever | 2,088 | 2,364 | Open |
| 04-05-2020 | Top Picks | Hindustan Unilever | 2,121 | | Closed on(04/05/2020) |
| 09-04-2020 | Top Picks | Hindustan Unilever | 2,459 | 3,080 | Open |
| 30-03-2020 | Top Picks | Hindustan Unilever | 2,140 | 2,461 | Open |
| 29-07-2020 | Top Picks | Colgate Palmolive | 1,413 | | Closed on(29/07/2020 |
| 28-04-2020 | Top Picks | Colgate Palmolive | 1,556 | 1,772 | Open |
| 09-04-2020 | Top Picks | Colgate Palmolive | 1,341 | 1,680 | Open |
| 06-04-2020 | Top Picks | Colgate Palmolive | 1,241 | 1,450 | Open |
| 30-03-2020 | Top Picks | Colgate Palmolive | 1,152 | 1,325 | Open |
| 13-07-2020 | Top Picks | Avenue Supermart | 2,232 | | Closed(13/07/2020) |
| 09-04-2020 | Top Picks | Avenue Supermart | 2,300 | 2,735 | Open |
| 30-03-2020 | Top Picks | Avenue Supermart | 2,038 | 2,395 | Open |
| 07-05-2020 | Top Picks | Asian Paints | 1,610 | | Closed(07/05/2020) |
| 28-04-2020 | Top Picks | Asian Paints | 1,852 | 2,131 | Open |
| 09-04-2020 | Top Picks | Asian Paints | 1,610 | 1,981 | Open |
| 11-03-2020 | Top Picks | Asian Paints | 1,864 | 2,118 | Open |
| 21-04-2020 | Fundamental | Ultratech Cement | 3,409 | | Closed(21/04/2020) |
| 30-03-2020 | Fundamental | Ultratech Cement | 3,148 | 5,373 | Hold |
| 30-10-2019 | Top Picks | Ultratech Cement | 4,481 | 5,373 | Open |
| 28-07-2020 | Top Picks | Larsen Toubro | 914 | | Closed(28/07/2020) |
| 01-06-2020 | Top Picks | Larsen Toubro | 951 | 1,093 | Open |
| 25-02-2020 | Top Picks | Larsen Toubro | 1,250 | | Closed(25/02/2020) |
| 29-10-2019 | Top Picks | Larsen Toubro | 1,365 | 1,689 | Open |
| 22-05-2020 | Top Picks | Hawkins Cooker | 4,235 | | Closed(22/05/2020) |
| 06-04-2020 | Top Picks | Hawkins Cooker | 3,860 | 5,500 | Open |
| 28-01-2020 | Top Picks | Hawkins Cooker | 4,332 | 4,732 | Open |
| 13-01-2020 | Top Picks | Hawkins Cooker | 3,591 | 4,353 | Open |
| 24-04-2020 | Fundamental | Inox Wind | 27 | | Closed(24/04/2020) |
| 06-06-2019 | Fundamental | Inox Wind | 55 | | Hold |
| 10-08-2018 | Top Picks | Inox Wind | 107 | 127 | Open |
| 08-11-2019 | Top Picks | TTK Prestige | 6075 | | Closed(08/11/2019) |
| 30-11-2018 | Top Picks | TTK Prestige | 7,206 | 8,200 | Open |
| 09-08-2018 | Top Picks | TTK Prestige | 6,206 | 7,500 | Open |
| 07-10-2019 | Fundamental | Aurobindo Pharma | 460 | | Closed(07/10/2019) |
| 26-09-2019 | Fundamental | Aurobindo Pharma | 610 | | Hold |
| 07-09-2019 | Top Picks | Aurobindo Pharma | 759 | 870 | Open |
| 06-07-2018 | Top Picks | Aurobindo Pharma | 603 | 780 | Open |

Angel Broking[®] Service Truly Personalized

Source: Company, Angel Research

Exhibit 9: Historical Angel Top Picks/Fundamental Calls

5

Angel Broking Wins Global Marketing Excellence Awards Across 90 Countries LAUNCH OF THE YEAR **ARQ**

TECHNOLOGY EFFECTIVENESS ARQ www.angelbroking.com **BEST TRADING APP** Angel Broking App

MASTER BRAND 2016 Angel Broking

Angel Broking[®] Service Truly Personalized



| Current Status | Target/Revised Price | Reco Price | Stocks | Top Picks/Fundamental | Date Added |
|--------------------|----------------------|------------|-------------------------------|-----------------------|------------|
| Closed(15/04/2020) | | 121 | RBL Bank | Top Picks | 15-04-2020 |
| Hold | | 227 | RBL Bank | Top Picks | 11-03-2020 |
| Open | 410 | 312 | RBL Bank | Top Picks | 31-10-2019 |
| Open | 650 | 500 | RBL Bank | Top Picks | 22-07-2019 |
| Open | 775 | 649 | RBL Bank | Top Picks | 04-04-2019 |
| Open | 690 | 626 | RBL Bank | Top Picks | 30-08-2018 |
| Open | 670 | 565 | RBL Bank | Top Picks | 06-07-2018 |
| Closed(02/12/2019) | | 64 | Yes Bank | Fundamental | 02-12-2019 |
| Hold | | 98 | Yes Bank | Fundamental | 18-07-2019 |
| Hold | | 168 | Yes Bank | Fundamental | 30-04-2019 |
| Open | 280 | 214 | Yes Bank | Top Picks | 25-01-2019 |
| Open | 435 | 370 | Yes Bank | Top Picks | 27-07-2019 |
| Open | 418 | 348 | Yes Bank | Top Picks | 06-07-2018 |
| Closed(02/12/2019) | | 224 | Jindal Steel & Power | Fundamental | 05-10-2019 |
| Hold | | 94 | Jindal Steel & Power | Fundamental | 05-10-2019 |
| Open | 250 | 152 | Jindal Steel & Power | Top Picks | 24-05-2019 |
| Open | 249 | 135 | Jindal Steel & Power | Top Picks | 07-02-2019 |
| Open | 320 | 175 | Jindal Steel & Power | Top Picks | 15-11-2018 |
| Open | 350 | 222 | Jindal Steel & Power | Top Picks | 30-06-2018 |
| Closed(15/04/2020) | | 685 | Shriram Transport Finance Com | Top Picks | 15-04-2020 |
| Hold | | 987 | Shriram Transport Finance Com | Top Picks | 11-03-2020 |
| Open | 1410 | 1,047 | Shriram Transport Finance Com | Top Picks | 05-02-2020 |
| Open | 1,410 | 1,090 | Shriram Transport Finance Com | Top Picks | 20-06-2018 |
| Open | 1,410 | 1,156 | Shriram Transport Finance Com | Top Picks | 20-06-2018 |
| Open | 1,764 | 1,466 | Shriram Transport Finance Com | Top Picks | 20-06-2018 |
| Closed(26/05/2020) | | 1,265 | Bata India | Top Picks | 26-05-2020 |
| Open | 1,561 | 1,240 | Bata India | Top Picks | 09-04-2020 |
| Open | 1,650 | 1,190 | Bata India | Top Picks | 06-04-2020 |
| Open | 1,800 | 1,411 | Bata India | Top Picks | 12-03-2020 |
| Closed(06/02/2020) | | 1,856 | Bata India | Fundamental | 06-02-2020 |
| Hold | 1,865 | 1,538 | Bata India | Fundamental | 03-09-2019 |
| Open | 1,525 | 1,310 | Bata India | Top Picks | 03-08-2019 |
| Open | 1,479 | 1,189 | Bata India | Top Picks | 13-02-2019 |
| Open | 1,243 | 1,008 | Bata India | Top Picks | 03-11-2018 |
| Open | 1,007 | 918 | Bata India | Top Picks | 30-07-2018 |
| Öpen | 955 | 842 | Bata India | Top Picks | 23-07-2018 |
| Open | 948 | 862 | Bata India | Top Picks | 01-07-2018 |
| Öpen | 896 | 779 | Bata India | Top Picks | 18-06-2018 |
| Closed(16/04/2020) | | 1,116 | Amber Enterprises | Fundamental | 16-04-2020 |
| Hold | 1,830 | 1,221 | Amber Enterprises | Fundamental | 30-03-2020 |
| Open | 1,830 | 1,540 | Amber Enterprises | Top Picks | 31-01-2020 |
| Hold | ., | 1,209 | Amber Enterprises | Fundamental | 09-01-2020 |
| Open | 1100 | 901 | Amber Enterprises | Top Picks | 25-09-2019 |
| Open | 910 | 637 | Amber Enterprises | Top Picks | 16-02-2019 |
| Open | 1135 | 939 | Amber Enterprises | Top Picks | 08-08-2018 |
| | 1105 | , 0 / | , ansor Emorphises | 10011003 | |

Source: Company, Angel Research

Exhibit 10: Historical Angel Top Picks/Fundamental Calls

Angel Broking Wins Global Marketing Excellence Awards Across 90 Countries

LAUNCH OF THE YEAR 7 **ARQ**

TECHNOLOGY EFFECTIVENESS ARQ <u>www.angelbroking.com</u>

1



BEST TRADING APP Angel Broking App

MASTER BRAND 2016 Angel Broking

Angel Broking[®] Service Truly Personalized



| Current Status | Target/Revised Price | Reco Price | Stocks | Top Picks/Fundamental | Date Added |
|---------------------|----------------------|------------|--------------------------|-----------------------|------------------|
| Closed(07/11/2019) | | 580 | M&M | Top Picks | 07-11-2019 |
| Open | 724 | 550 | M&M | Top Picks | 09-08-2019 |
| Open | 850 | 626 | M&M | Top Picks | 15-02-2019 |
| Open | 1050 | 918 | M&M | Top Picks | 07-06-2018 |
| Open | 990 | 860 | M&M | Top Picks | 04-05-2018 |
| Closed(22/01/2020) | | 1244 | HDFC Bank | Fundamental | 22-01-2020 |
| Hold | 1390 | 1278 | HDFC Bank | Fundamental | 20-01-2020 |
| Open | 1390 | 1241 | HDFC Bank | Top Picks | 23-10-2019 |
| Open | 2620 | 2264 | HDFC Bank | Top Picks | 23-07-2019 |
| Open | 2500 | 2145 | HDFC Bank | Top Picks | 22-01-2019 |
| Open | 2350 | 2158 | HDFC Bank | Top Picks | 24-07-2018 |
| Open | 2315 | 1944 | HDFC Bank | Top Picks | 02-05-2018 |
| Closed(17/08/2018) | 1016 | 573 | Matrimony.com Ltd | Top Picks | 04-05-2018 |
| Open | 984 | 781 | Matrimony.com Ltd | Top Picks | 20-04-2018 |
| Closed(31/01/2020) | | 138 | Parag Milk Foods Limited | Top Picks | 31-01-2020 |
| Open | 200 | 149 | Parag Milk Foods Limited | Top Picks | 25-10-2019 |
| Open | 306 | 190 | Parag Milk Foods Limited | Top Picks | 07-08-2019 |
| Open | 359 | 211 | Parag Milk Foods Limited | Top Picks | 12-02-2019 |
| Open | 330 | 256 | Parag Milk Foods Limited | Top Picks | 06-11-2018 |
| Open | 410 | 310 | Parag Milk Foods Limited | Top Picks | 15-05-2018 |
| Open | 333 | 249 | Parag Milk Foods Limited | Top Picks | 16-04-2018 |
| Closed(26/05/2020) | | 3,732 | GMM Pfaudler Limited | Fundamental | 26-05-2020 |
| Hold | 3,437 | 2,597 | GMM Pfaudler Limited | Fundamental | 06-04-2020 |
| Open | 3,437 | 2,528 | GMM Pfaudler Limited | Top Picks | 29-02-2020 |
| Hold | 3,437 | 3,255 | GMM Pfaudler Limited | Fundamental | 19-02-2020 |
| Open | 3,437 | 2,925 | GMM Pfaudler Limited | Top Picks | 07-02-2020 |
| Hold | , | 2,979 | GMM Pfaudler Limited | Fundamental | 04-02-2020 |
| Open | 2,864 | 2,528 | GMM Pfaudler Limited | Top Picks | 29-01-2020 |
| Hold | , | 1,986 | GMM Pfaudler Limited | Fundamental | 15-01-2020 |
| Open | 2059 | 1688 | GMM Pfaudler Limited | Top Picks | 19-11-2019 |
| Open | 1740 | 1520 | GMM Pfaudler Limited | Top Picks | 23-09-2019 |
| Open | 1570 | 1470 | GMM Pfaudler Limited | Top Picks | 11-06-2019 |
| Open | 1400 | 1265 | GMM Pfaudler Limited | Top Picks | 13-03-2019 |
| Open | 1,287 | 1,170 | GMM Pfaudler Limited | Top Picks | 27-08-2018 |
| Open | 1,200 | 1,024 | GMM Pfaudler Limited | Top Picks | 18-08-2018 |
| Open | 1,100 | 984 | GMM Pfaudler Limited | Top Picks | 07-08-2018 |
| Open | 1,020 | 932 | GMM Pfaudler Limited | Fundamental | 29-06-2018 |
| Open | 900 | 818 | GMM Pfaudler Limited | Fundamental | 14-05-2018 |
| Open | 861 | 712 | GMM Pfaudler Limited | Fundamental | 06-04-2018 |
| Open | 145 | 116 | Ashok Leyland | Top Picks | 19-03-2021 |
| Closed(11/02/2021 | 110 | 134 | Ashok Leyland | Top Picks | 11-02-2021 |
| Open | 150 | 132.3 | Ashok Leyland | Top Picks | 03-01-2021 |
| Open | 130 | 102.3 | Ashok Leyland | Top Picks | 04-01-2021 |
| Closed(06/12/2019) | 122 | 75 | Ashok Leyland | Fundamental | 06-12-2019 |
| Hold | | 70 | Ashok Leyland | Fundamental | 06-06-2019 |
| Open | 156 | 128 | Ashok Leyland | Top Picks | 17-08-2018 |
| Closed (26/04/2018) | 163 | 139 | Ashok Leyland Ltd | Fundamental | 07-03-2018 |
| Clused (20/04/2010) | 103 | 137 | ASHOK LEYIUHU LIU | | Source: Company, |

Source: Company, Angel Research

TECHNOLOGY EFFECTIVENESS

BEST TRADING APP

G APP 🤍 M/

Angel Broking® Service Truly Personalized



Exhibit 11: Historical Angel Top Picks/Fundamental Calls

| Date Added | Top Picks/Fundamental | Stocks | Reco Price | Target/Revised Price | Current Status |
|------------|-----------------------|-------------------------|------------|----------------------|---------------------|
| 16-12-2019 | Fundamental | Greenply Industries | 160 | | Closed(16/12/2019) |
| 31-05-2018 | Fundamental | Greenply Industries | 256 | 364 | Open |
| 03-03-2018 | Fundamental | Greenply Industries | 340 | 395 | Open |
| 16-04-2020 | Fundamental | Safari Industries | 402 | | Closed(16/04/2020) |
| 30-03-2020 | Fundamental | Safari Industries | 392 | 492 | Hold |
| 24-03-2020 | Top Picks | Safari Industries | 328 | 492 | Open |
| 43816 | Top Picks | Safari Industries | 623 | 807 | Open |
| 27-08-2018 | Top Picks | Safari Industries | 974 | 1,071 | Open |
| 14-08-2018 | Top Picks | Safari Industries | 868 | 1,000 | Open |
| 07-08-2018 | Top Picks | Safari Industries | 788 | 870 | Open |
| 16-07-2018 | Top Picks | Safari Industries | 693 | 800 | Open |
| 16-04-2018 | Top Picks | Safari Industries | 651 | 750 | Open |
| 21-02-2018 | Top Picks | Safari Industries | 532 | 650 | Open |
| 31-05-2018 | Top Picks | HSIL Ltd | 348 | | Closed (31/05/2018) |
| 16-02-2018 | Top Picks | HSIL Ltd | 433 | 510 | Open |
| 04-11-2019 | Fundamental | Elantas Beck India Ltd. | 2500 | | Closed(04/11/2019) |
| 07-02-2018 | Fundamental | Elantas Beck India Ltd. | 2155 | 2500 | Open |
| 17-08-2020 | Top Picks | ICICI Bank | 359 | | Closed(17/08/2020) |
| 01-06-2020 | Top Picks | ICICI Bank | 342 | 410 | Open |
| 05-05-2020 | Fundamental | ICICI Bank | 340 | | Closed(05/05/2020) |
| 01-04-2020 | Fundamental | ICICI Bank | 311 | 440 | Hold |
| 02-03-2020 | Top Picks | ICICI Bank | 497 | 590 | Open |
| 27-01-2020 | Fundamental | ICICI Bank | 536 | 590 | Hold |
| 09-12-2019 | Top Picks | ICICI Bank | 526 | 590 | Open |
| 29-10-2019 | Top Picks | ICICI Bank | 437 | 532 | Open |
| 25-05-2019 | Top Picks | ICICI Bank | 431 | 490 | Open |
| 15-02-2019 | Top Picks | ICICI Bank | 343 | 460 | Open |
| 30-07-2018 | Top Picks | ICICI Bank | 307 | 411 | Open |
| 01-02-2018 | Top Picks | ICICI Bank | 352 | 416 | Open |
| 06-03-2020 | Fundamental | Aditya Birla Capital | 75 | | Closed(06/03/2020) |
| 06-09-2019 | Fundamental | Aditya Birla Capital | 93 | 118 | Open |
| 09-08-2019 | Top Picks | Aditya Birla Capital | 89 | 118 | Open |
| 04-06-2019 | Top Picks | Aditya Birla Capital | 102 | 130 | Open |
| 01-02-2018 | Top Picks | Aditya Birla Capital | 167 | 218 | Open |
| 25-06-2020 | Fundamental | CCL Products | 242 | | Closed (25/06/2020) |
| 04-01-2018 | Fundamental | CCL Products | 278 | 360 | Open |
| 03-01-2018 | Fundamental | Nilkamal Ltd | 1,449 | | Closed (29/01/2020) |
| 03-01-2018 | Fundamental | Nilkamal Ltd | 1880 | 2178 | Open |
| 01-01-2018 | Fundamental | Capital First Ltd | 693 | 850 | Closed (15/01/2018) |
| 30-12-2017 | Fundamental | Shreyans Industries Ltd | 205 | 247 | Closed |
| 09-05-2018 | Fundamental | Prism Cement Ltd | 110 | 160 | Closed (09/05/2018) |
| 21-12-2017 | Fundamental | Prism Cement Ltd | 118 | 131 | |
| 18-12-2017 | Fundamental | Menon Bearings Limited | 92 | 114 | Closed (17/01/2018) |
| 14-12-2017 | Top Picks | Ruchira Papers Ltd. | 188 | 244 | Closed (09/02/2018) |
| 17-05-2018 | Top Picks | Century Plyboards India | 280 | 105 | Closed(17/05/2018) |
| 28-11-2017 | Top Picks | Century Plyboards India | 317 | 400 | Open |
| 19-12-2017 | Top Picks | LT Foods | 85 | | Closed(18/06/2018) |
| 06-11-2017 | Top Picks | LT Foods | 74 | 96 | |

Angel Broking Wins Global Marketing Excellence Awards Across 90 Countries LAUNCH OF THE YEAR

TECHNOLOGY EFFECTIVENESS

BEST TRADING APP

Source: Company, Angel Research

Exhibit 12: Historical Angel Top Picks/Fundamental Calls

| Date Added | Top Picks/Fundamental | Stocks | Reco Price | Target/Revised Price | Current Status |
|-----------------|-----------------------|----------------------------|------------|----------------------|---------------------|
| 16-10-2017 | Fundamental | Endurance Technologies Ltd | 1111 | 1277 | Closed (01/12/2017) |
| 30-01-2020 | Fundamental | GIC Housing | 154 | | Closed (30/01/2020) |
| 06-06-2019 | Fundamental | GIC Housing | 252 | | Hold |
| 11-09-2017 | Top Picks | GIC Housing | 533 | 655 | Open |
| 28-01-2020 | Fundamental | Music Broadcast Limited | 29 | | Closed (28/01/2020) |
| 06-06-2019 | Fundamental | Music Broadcast Limited | 58 | | Hold |
| 10-10-2017 | Top Picks | Music Broadcast Limited | 404 | 475 | Open |
| 20-07-2017 | Top Picks | Music Broadcast Limited | 368 | 434 | Open |
| 13-01-2020 | Top Picksl | L&T Finance Holdings Ltd | 105 | 133 | Open |
| 30-06-2020 | Fundamental | L&T Finance Holdings Ltd | 65.5 | | Closed (30/6/2020) |
| 03-05-2018 | Fundamental | L&T Finance Holdings Ltd | 171 | 210 | Open |
| 07-07-2017 | Fundamental | L&T Finance Holdings Ltd | 149 | 179 | Closed (28/8/2017) |
| 06-07-2017 | Fundamental | Syngene International | 478 | 564 | Closed (1/3/2018) |
| 28-01-2020 | Top Picks | Maruti | 7,065 | | Closed(28/01/2020) |
| 30-07-2019 | Top Picks | Maruti | 5558 | 7,783 | Open |
| 29-10-2018 | Top Picks | Maruti | 6705 | 8,552 | Open |
| 27-07-2017 | Top Picks | Maruti | 9315 | 10820 | Open |
| 05-06-2017 | Top Picks | Karur Vysya Bank | 127 | 100 | Closed (12/03/2018) |
| 16-04-2020 | Fundamental | KEI Industries | 279 | | Closed (16/04/2020) |
| 06-04-2020 | Fundamental | KEI Industries | 295 | 400 | Hold |
| 19-03-2020 | Top Picks | KEI Industries | 257 | 400 | Open |
| 21-01-2020 | Top Picks | KEI Industries | 517 | 658 | Open |
| 13-11-2019 | Fundamental | KEI Industries | 542 | | Hold |
| 07-08-2019 | Top Picks | KEI Industries | 464 | 556 | Open |
| 12-02-2019 | Top Picks | KEI Industries | 349 | 486 | Open |
| 23-05-2018 | Top Picks | KEI Industries | 481 | 589 | Open |
| 21-05-2018 | Top Picks | KEI Industries | 433 | 508 | Open |
| 25-01-2018 | Top Picks | KEI Industries | 400 | 486 | Open |
| 04-01-2017 | Top Picks | KEI Industries | 167 | 207 | Open |
| 27-05-2020 | Top Picks | Alkem Lab. | 2,425 | | Closed (27/05/2020) |
| 17-04-2020 | Top Picks | Alkem Lab. | 2,687 | 3,300 | Open |
| 31-05-2018 | Top Picks | Alkem Lab | 1978 | | Closed (31/05/2018) |
| 01-12-2016 | Top Picks | Alkem Lab | 1700 | 2441 | Open |
| 17-10-2016 | Top Picks | Asian Granito | 267 | 534 | Closed (18/02/2018) |
| 17-05-2018 | Top Picks | TV Today Network | 460 | | Closed (17/05/2018) |
| 04-08-2016 | Top Picks | TV Today Network | 297 | 603 | Open |
| 30-01-2019 | Fundamental | DHFL | 162 | | Closed(30/01/2019) |
| 05-04-2016 | Top Picks | DHFL | 189 | 720 | Open |
| 25-06-2018 | Top Picks | Navkar Corporation | 207 | | Closed(25/06/2018) |
| 05-01-2016 | Top Picks | Navkar Corporation | 207 | 265 | Open |
| 09-12-2019 | Top Picks | Blue Star | 813 | | Closed(09/12/2019) |
| 08-12-2015 | Top Picks | Blue Star | 357 | 867 | Open |
| 29-01-2020 | Fundamental | Siyaram Silk Mills | 229 | | Closed(28/01/2020) |
| 06-06-2019 | Fundamental | Siyaram Silk Mills | 337 | | Hold |
| 30-10-2015 | Top Picks | Siyaram Silk Mills | 186 | 851 | Open |
| Source: Company | | , | | | • |

Source: Company, Angel Research

7

BEST TRADING APP



Research Team Tel: 022 - 39357800

E-mail: research@angelbroking.com

Angel Broking

Service Truly Personalized

Website: www.angelbroking.com

Powered By

DISCLAIMER:

Angel Broking Limited (hereinafter referred to as "Angel") is a registered Member of National Stock Exchange of India Limited, Bombay Stock Exchange Limited, Metropolitan Stock Exchange Limited, Multi Commodity Exchange of India Ltd and National Commodity & Derivatives Exchange Ltd It is also registered as a Depository Participant with CDSL and Portfolio Manager and Investment Adviser with SEBI. It also has registration with AMFI as a Mutual Fund Distributor. Angel Broking Limited is a registered entity with SEBI for Research Analyst in terms of SEBI (Research Analyst) Regulations, 2014 vide registration number INH00000164. Angel or its associates has not been debarred/ suspended by SEBI or any other regulatory authority for accessing /dealing in securities Market. Angel or its associates/analyst has not received any compensation / managed or co-managed public offering of securities of the company covered by Analyst during the past twelve months.

This document is solely for the personal information of the recipient, and must not be singularly used as the basis of any investment decision. Nothing in this document should be construed as investment or financial advice. Each recipient of this document should make such investigations as they deem necessary to arrive at an independent evaluation of an investment in the securities of the companies referred to in this document (including the merits and risks involved), and should consult their own advisors to determine the merits and risks of such an investment.

Reports based on technical and derivative analysis center on studying charts of a stock's price movement, outstanding positions and trading volume, as opposed to focusing on a company's fundamentals and, as such, may not match with a report on a company's fundamentals. Investors are advised to refer the Fundamental and Technical Research Reports available on our website to evaluate the contrary view, if any

The information in this document has been printed on the basis of publicly available information, internal data and other reliable sources believed to be true, but we do not represent that it is accurate or complete and it should not be relied on as such, as this document is for general guidance only. Angel Broking Limited or any of its affiliates/ group companies shall not be in any way responsible for any loss or damage that may arise to any person from any inadvertent error in the information contained in this report. Angel Broking Limited has not independently verified all the information contained within this document. Accordingly, we cannot testify, nor make any representation or warranty, express or implied, to the accuracy, contents or data contained within this document. While Angel Broking Limited endeavors to update on a reasonable basis the information discussed in this material, there may be regulatory, compliance, or other reasons that prevent us from doing so.

This document is being supplied to you solely for your information, and its contents, information or data may not be reproduced, redistributed or passed on, directly or indirectly.

Neither Angel Broking Limited, nor its directors, employees or affiliates shall be liable for any loss or damage that may arise from or in connection with the use of this information.





