

Market Cues

Indian markets are likely to open positive tracking global indices and SGX Nifty.

U.S. stocks after moving to the upside early in the session, the major U.S. stock indexes turned mixed over the course of the trading day on Friday. While the Dow managed to remain in positive territory, the Nasdaq and the S&P 500 slid into the red. The major averages finished the day on opposite sides of the unchanged line. The Dow rose 0.4 percent to 34,207.84, but the Nasdaq fell 0.5 percent to 13,470.99.

European markets closed higher on Friday amid optimism about economic recovery after positive euro zone PMI data and U.K. retail sales numbers. U.K. retail sales expanded 9.2% month-on-month in April, faster than the 5.1% increase in March and the economists' forecast of +4.5% as non-essential stores reopened, official data showed. The pan European Stoxx 0.57%, benchmark U.K.'s FTSE 100 edged down 0.02%.

Indian shares closed sharply higher on Friday as new coronavirus infections remained below 3 lakhs for the fifth consecutive day and SBI reported its highest ever quarterly profit, aided by decline in bad loans. Falling oil prices and positive global cues amid a dip in Treasury yields also helped boost investor sentiment. The benchmark 30-share BSE Sensex jumped 1.97 percent, to 50,540.48, while the broader NSE Nifty index ended up 1.81 percent, at 15,175.30.

News Analysis

IFSCA in talks with overseas regulators, seeks to help Indian startups access

Detailed analysis on Pg2

Investor's Ready Reckoner

Key Domestic & Global Indicators

Stock Watch: Latest investment recommendations on 150+ stocks

Refer Pg7 onwards

Top Picks

| Company | Sector | Rating | CMP (₹) | Target (₹) | Upside (%) |
|--------------------|----------------|--------|------------|---------------|---------------|
| IDFC First Bank | Bank | Вυу | 57 | 77 | 34% |
| Galaxy Surfactants | Chemicals | Вυу | 3,074 | 3,600 | 17% |
| NRB Bearing | Auto | Виу | 113 | 150 | 33% |
| Escorts | Commercial Veh | Виу | 1,159 | 1,573 | 36% |

More Top Picks on Pg3

| Domestic Indices | Chg (%) | (Pts) | (Close) |
|------------------|---------|-------|---------|
| BSE Sensex | 2.0 | 976 | 50540 |
| Nifty 50 | 1.8 | 269 | 15175 |
| BSE MidCap | 0.8 | 174 | 21486 |
| BSE SmallCap | 0.7 | 150 | 23130 |
| BSE Bankex | 3.7 | 1413 | 39286 |

| Global Indices | Chg (%) | (Pts) | (Close) |
|----------------|---------|-------|---------|
| Dow Jones | 0.36 | 124 | 34,207 |
| Nasdaq | -0.48 | -65 | 13,471 |
| FTSE | -0.02 | -2 | 7,018 |
| Nikkei | 0.2 | 59 | 28,377 |
| Hang Seng | -0.8 | -223 | 28,235 |
| Shang Com | -0.3 | -11 | 3,476 |

| Advances / Declines | BSE | NSE |
|---------------------|-------|-------|
| Advances | 1,914 | 1,202 |
| Declines | 1,220 | 746 |
| Unchanged | 150 | 87 |

| Volumes (₹ Cr) | |
|----------------|--------|
| BSE | 5,338 |
| NSE | 76,164 |

| Net Inflows (₹ Cr) | Net | Mtd | Ytd |
|--------------------|--------|--------|---------|
| FII | 3,307 | 22,020 | 36,837 |
| *MFs | -1,118 | -5,678 | -18,659 |

| Top Gainers | Price (₹) | Chg (%) |
|-------------|-----------|---------|
| IIFLSEC | 73 | 15.8 |
| INDIANB | 141 | 10.9 |
| HFCL | 49 | 10.7 |
| JAMNAAUTO | 78 | 10.3 |
| EVEREADY | 309 | 10.3 |

| Top Loser | Price (₹) | Chg (%) |
|------------|-----------|---------|
| BAJAJHIND | 1 | -5.0 |
| DALMIASUG | 33 | 32 -4.3 |
| DHAMPURSUG | 32 | 23 -4.7 |
| BOSCHLTD | 1528 | 30 -3.5 |
| AUTOAXLES | 131 | 18 -5.7 |

As on May 21, 2021



News Analysis

IFSCA in talks with overseas regulators, seeks to help Indian startups access foreign capital

The International Financial Services Centres Authority (IFSCA) is in talks with 10 foreign jurisdictions to come up with bilateral agreements to enable Indian fintech start-ups to expand globally and access foreign capital.

The IFSCA oversees the development and regulation of financial products, financial services and financial institutions in the International Financial Services Centre (IFSC). And its latest effort is in line with the government's ambitious plan to set up a world-class fintech hub at the Gujarat International Finance Tec-City (GIFT) IFSC in Gandhinagar, Gujarat.

"We have started the preliminary activities to develop a unique platform for fintechs. Essentially, we are looking to create a "fintech bridge" with 10 identified foreign counterparts that will facilitate Indian fintech to access foreign markets," Injeti Srinivas, chairman, IFSCA, told Business Standard. He said that IFSCA has held discussions with financial regulators of these jurisdictions to see how this could be mutually beneficial.

According to Srinivas, a majority of about 2,500 fintech companies in India across all the segments are interested in an international presence. This bridge will also facilitate cross references for both domestic and foreign fintechs and help them integrate not just capital, but also infrastructure.

Meanwhile, IFSCA is also mulling a joint regulatory sandbox with cross-border payments with other regulators, including the Reserve Bank of India and some financial institutions. A regulatory sandbox refers to the live-testing of new products or services in a controlled regulatory environment where regulators may permit certain relaxations for the limited purpose of tests.

Economic News

- Centre, states stare at Rs 2-trillion GST cess gap amid Covid-19
- States likely to ask for five-year extension of GST compensation
- Cyclone Yaas updates: Howrah, Hooghly, Kolkata on high alert, says IMD

Corporate News

- Long-term investing gaining traction among mutual fund investors
- Gold saving funds see Rs 864-crore net inflow in April, shows data
- Nine of top-10 firms gain Rs 2.41 trn in m-cap; HDFC Bank, RIL lead chart











Top Picks

| Company | Market Cap (₹ Cr) | CMP (₹) | Target (₹) | Upside (%) | Rationale |
|--------------------------|----------------------|------------|---------------|---------------|---|
| IDFC First Bank | 35,556 | 57 | 77 | 34.3 | We believe efforts to built liability franchise, fresh capital infusion and provision taken on wholesale book will help to tide over this difficult time. The IDFC First Bank is trading (0.7 x FY22ABV) at a significant discount to historical average valuations. |
| Galaxy Surfactants | 10,899 | 3,074 | 3,600 | 17.1 | Galaxy Surfactants is a market leader in oleo chemical-based surfactants, which is used in personal and home care products. The company has been increasing its share of high margin specialty care products in it's portfolio which now accounts for ~ 40% of it's revenues while the balance is accounted for by the performance surfactant business. The company has a very strong relationship with MNC clients like Unilever, P&G, Henkel, Colgate-Palmolive and supplies raw materials to them not only in India but also in US, EU and MENA region. |
| NRB Bearings | 1,096 | 113 | 150 | 32.6 | NRB is one of the leading suppliers of bearings to Auto companies. The company supplies bearings to two wheelers, PV, CV, Three wheelers and tractors OEMs and has a wide customer base. The company has also been focusing on exports markets in order to diversify its revenue base. |
| Escorts Ltd | 15,628 | 1,159 | 1,573 | 35.7 | Escorts is a prominent tractor player domestically with market share in excess of 11%. With rural India relatively less impacted due to Covid-19, record food-grain procurement by government agencies as well as better than expected Kharit crop in 2020, we expect the tractor industry will continue to outperform the larger automobile space in FY21. The company has also reported a strong growth of 25.7% YoY in Q3FY21 which is expected to continue into the fourth quarter driven by strong demand. |
| Federal Bank | 16,988 | 85 | 110 | 29.3 | Federal bank is one of India's largest old generation private sector banks with total assets of Rs. 1.9 lakh cr. with deposits of Rs. 1.56 lakh cr. and a loan book of Rs. 1.2 lakh cr in F21. NPA's have remained steady for the bank over the past few years with GNPA for Q3FY21 at 3.38% while NNPA ratio stood at 1.14%. PCR at the end of Q3FY21 stood at ~67% which we believe is adequate. Restructuring book is expected to be at Rs. 1,500-1,600 crore out of which Rs. 1,067 crore has already been restructured. This is against earlier expectations of total restructuring of Rs. 3,000-3,500 crore |
| Carborundum Universal | 11,160 | 589 | 660 | 12.1 | Carborundum Universal (CUMI) is part of the Murugappa group and is a leading manufacturer of abrasives, industrial ceramics, refractories, and electro minerals in India having application across diversified user industries. The company is expected to benefit from improving demand scenarios across its end user industries such as auto, auto components, engineering and others. While demand from the Auto sector has been robust we expect demand from metal industry pick up, given increased economic activity. |









Continued....

| Company | Market Cap (₹ Cr) | CMP (₹) | Target (₹) | Upside (%) | Rationale |
|---|----------------------|------------|---------------|---------------|--|
| Shriram City Union | 12,305 | 1,864 | 2,100 | 12.6 | Shriram City Union Finance is part of the Shriram group and is in the high margin business of lending to small businesses, which account for 57.3% of the loan book as of end FY20. It reported a strong 50% sequential growth in disbursement for the quarter which led to a 3.7% qoq growth in AUM to ~ Rs. 28,500 crore. We are positive on the company as we believe that the worst is over in terms of asset quality, which along with growth momentum should lead to a rerating for the company. |
| GNA Axles | 849 | 395 | 550 | 39.1 | GNA Axles is one of the leading suppliers of rear axles to the Auto industry. GNA is expected to be one of the biggest beneficiaries of strong growth outlook for truck sales in US and Europe markets which are witnessing strong recovery in demand. US which accounts for almost 40% of the company's revenues has been registering strong class 8 truck sales. At current level the stock is trading at a P/E multiple of 9xFY23E, given inexpensive valuations we believe that the stock offers value at current levels. |
| PVR | 7,579 | 1,247 | 1,500 | 20.3 | PVR is the largest multiplex chain in India with 800+ screens across India and multiplex screens are gaining ground at the expense of single screen. Share prices have corrected significantly as most of the theaters are operating at very low capacity utilization due to the lack of major releases due to the Covid-19 crisis. However, with a significant decrease in Covid-19 cases over the past few months we believe that it's a matter of time before we see new releases by production houses post April 2021 which should lead to significant increase in business for the companies. |
| Cromptongreaves Consumer Electricals | 24,406 | 389 | 480 | 23.5 | CGCEL is of India's leading fast moving electrical goods (FMEG) company with a strong presence in the fan and residential pump category. The company is leveraging its strong distribution network to expand into other product categories like water pump, lightings and small appliances fan business up from 14% in FY17 and is expected to improve further. Moreover the company has posted a strong set of numbers for Q3FY21 with revenue growing by 25.8% YoY to Rs. 1348 crore. PBT for the quarter was up by 45.6% yoy at Rs. 202.5 crore. |
| Ashok Leyland | 36,826 | 125 | 145 | 15.6 | Ashok Leyland Ltd (ALL) is one of the leading players in Indian CV industry with a 32% market share in the MHCV segment and has strong presence in LCV segment also. While demand for the LCV segment has been growing smartly post the pandemic, demand for the MHCV segment has also started to recover over the past few months. We believe that the company is ideally placed to capture the growth revival in the CV segment and will be the biggest beneficiary of the Government's voluntary scrappage policy and hence rate the stock a BUY. |
| Apollo Hospitals | 46,688 | 3,247 | 3,700 | 14.0 | Apollo hospitals engage in the business of providing healthcare Service, Apollo hospitals is the largest private healthcare company in India. Company having 44 owned hospitals with Operational beds of 7500+. We expect the company to report very strong revenue growth in upcoming quarters as higher occupancy due to covid 2nd wave in India, we expect this quarter to report vacancy levels of more than 75% along with that We expect pharmacy growth and LOS to increase further. Company having capacity of 10300+ beds out of which 7500 beds are operational only, we expect these beds to come in operation soon and start contributing in revenue along with this company is not looking for any brown field expansion in upcoming years. |



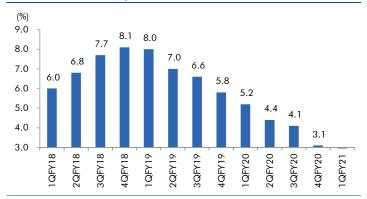






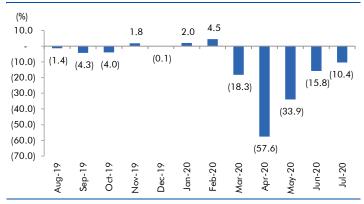
Macro watch

Exhibit 1: Quarterly GDP trends



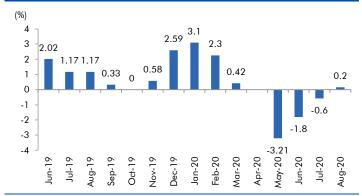
Source: CSO, Angel Research

Exhibit 2: IIP trends



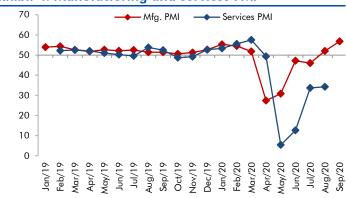
Source: MOSPI, Angel Research

Exhibit 3: Monthly WPI inflation trends



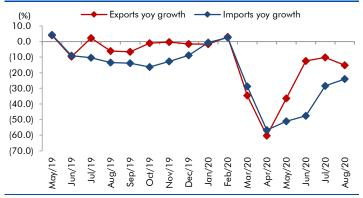
Source: MOSPI, Angel Research

Exhibit 4: Manufacturing and services PMI



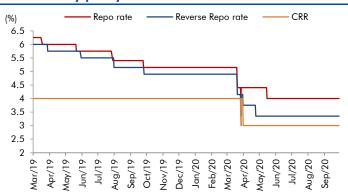
Source: Market, Angel Research; Note: Level above 50 indicates expansion

Exhibit 5: Exports and imports growth trends



Source: Bloomberg, Angel Research As of 05 Oct, 2020

Exhibit 6: Key policy rates

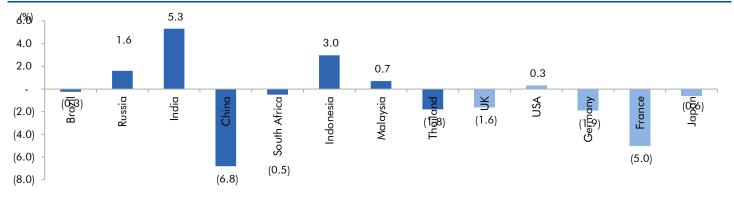


Source: RBI, Angel Research



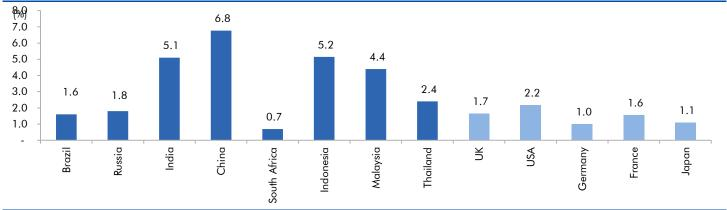
Global watch

Exhibit 1: Latest quarterly GDP Growth (%, yoy) across select developing and developed countries



Source: Bloomberg, Angel Research As of 05 Oct, 2020

Exhibit 2: 2017 GDP Growth projection by IMF (%, yoy) across select developing and developed countries



Source: IMF, Angel Research As of 05 Oct, 2020

Exhibit 3: One year forward P-E ratio across select developing and developed countries



Source: IMF, Angel Research As of 05 Oct, 2020



Exhibit 4: Relative performance of indices across globe

| | | | | Returns (| %) |
|--------------|--------------------|---------------|------|-----------|-------|
| Country | Name of index | Closing price | 1M | 3M | 1YR |
| Brazil | Bovespa | 94603 | -7.4 | -4.4 | -9.1 |
| Russia | Micex | 2901 | -2.5 | 2.4 | 7.1 |
| India | Nifty | 11416 | -1.0 | 6.1 | 0.9 |
| China | Shanghai Composite | 3218 | -5.5 | -3.4 | 10.5 |
| South Africa | Top 40 | 50159 | -3.6 | -5.2 | 1.2 |
| Mexico | Mexbol | 36626 | -1.4 | -3.3 | -15.6 |
| Indonesia | LQ45 | 761 | -9.7 | -1.8 | -19.1 |
| Malaysia | KLCI | 1496 | -1.3 | -2.6 | -3.9 |
| Thailand | SET 50 | 788 | -6.6 | -13.6 | -26.5 |
| USA | Dow Jones | 27963 | -2.4 | 6.4 | 5.2 |
| UK | FTSE | 5877 | 0.3 | -6.5 | -20.1 |
| Japan | Nikkei | 23184 | -0.3 | 2.1 | 6.5 |
| Germany | DAX | 12748 | -1.5 | 0.1 | 4.0 |
| France | CAC | 4830 | -2.2 | -4.2 | -13.7 |

Source: Bloomberg, Angel Research As of 05 Oct, 2020







Exhibit 7: Historical Angel Top Picks/Fundamental Calls

| Current Status | Target/Revised Price | Reco Price | Stocks | Top Picks/Fundamental | Date Added |
|---------------------|----------------------|------------|-----------------------|-----------------------|--------------------------|
| Open | 480 | 386 | Crompton greaves | Top Picks | 17-03-2021. |
| Open | 1800 | 1418 | PVR | Top Picks | 12-03-2021 |
| Open | 110 | 87 | Federal Bank | Top Picks | 18-02-2021 |
| Open | 68 | 56 | IDFC First Bank | Top Picks | 18-02-2021 |
| Open | 500 | 414 | GNA Axles | Top Picks | 17-02-2021 |
| Open | 1800 | 1492 | Shriram City Union | Top Picks | 28-02-2021 |
| Closed(17/02/2021) | | 1468 | Shriram City Union | Top Picks | 7-02-2021 |
| Closed(28/04/2021) | | 926 | HCL Technologies | Top Picks | 28-04-2021 |
| Open | 1,161 | 965 | HCL Technologies | Top Picks | 11-02-2021 |
| Open | 2100 | 1,655 | Shriram City Union | Top Picks | 06-05-2021 |
| Open | 1800 | 1,468 | Shriram City Union | Top Picks | 08-02-2021 |
| Open | 600 | 528 | Carborundum Universal | Top Picks | 09-02-2021 |
| Open | 550 | 452 | Carborundum Universal | Top Picks | 05-02-2021 |
| Closed(16/03/2021) | | 249 | PNC Infratech | Top Picks | 16-03-2021 |
| Open | 340 | 258 | PNC Infratech | Top Picks | 08-02-2021 |
| Open | 268 | 231 | PNC Infratech | Top Picks | 04-02-2021 |
| Closed(03/03/2021 | | 429 | Narayana Hrudayalaya | Top Picks | 03-03-2021 |
| Open | 550 | 419 | Narayana Hrudayalaya | Top Picks | 20-01-2021 |
| Open | 61 | 55 | IDFC First Bank | Top Picks | 20-01-2021 |
| Closed(15/01/2021 | | 372 | Gujarat Gas | Top Picks | 15-01-2021 |
| Open | 450 | 376 | Gujarat Gas | Top Picks | 24-12-2020 |
| Closed(04/02/2021) | | 2465 | Whirlpool of India | Top Picks | 04-02-2021 |
| Open | 3027 | 2527 | Whirlpool of India | Top Picks | 24-12-2020 |
| Open | 150 | 128 | NRB Bearings | Top Picks | 09-02-2021 |
| Open | 135 | 114 | NRB Bearings | Top Picks | 06-01-2021 |
| Open | 118 | 100 | NRB Bearings | Top Picks | 8-12-2020 |
| Open | 500 | 419 | Narayana Hrudalaya | Top Picks | 18-12-2020 |
| Open | 2609 | 2165 | Whirlpool of India | Top Picks | 18-12-2020 |
| Closed(13/01/2021) | | 387 | Bandhan Bank | Top Picks | 13-01-2021 |
| Open | 525 | 429 | Bandhan Bank | Top Picks | 11-12-2020 |
| Open | 450 | 359 | Bandhan Bank | Top Picks | 26-11-2020 |
| Open | 397 | 339 | Gujarat Gas | Top Picks | 25-11-2020 |
| Closed (01/02/2021) | | 6,470 | Atul Ltd | Top Picks | 01-02-2021 |
| Open | 7,339 | 6,072 | Atul Ltd | Top Picks | 28-10-2020 |
| Closed(03/11/2020) | ., | 681 | Hind. Aeronautics | Top Picks | 03-11-2020 |
| Open | 1,125 | 926 | Hind. Aeronautics | Top Picks | 03-09-2020 |
| Closed(28/09/2020) | .,.20 | 143 | Chalet Hotel | Top Picks | 28-09-2020 |
| Open | 200 | 165 | Chalet Hotel | Top Picks | 28-08-2020 |
| Closed(27/04/2021) | 200 | 2254 | Metropolis Healthcare | Top Picks | 27-04-2021 |
| Open | 2590 | 2270 | Metropolis Healthcare | Top Picks | 22-03-2021 |
| Open | 2380 | 1944 | Metropolis Healthcare | Top Picks | 22-03-2021 |
| Closed(11/02/2021 | 2000 | 2120 | Metropolis Healthcare | Top Picks | 11-02-2021 |
| Open | 2,360 | 1,950 | Metropolis Healthcare | Top Picks | 06-10-2020 |
| Open Open | 2,356 | 1,832 | Metropolis Healthcare | Top Picks | 28-08-2020 |
| Open Open | 350 | 304 | Inox Leisure | Top Picks | 28-08-2020 |
| Closed(04/02/2021) | 330 | 5710 | Hawkins Cooker | Top Picks | 26-06-2020 04-02-2021 |
| · | 6776 | 5647 | Hawkins Cooker | Top Picks | 24-12-2020 |
| Open | | | HUWKIIIS COOKER | TOD FICKS | 47-14-4UZU |





| 07.00.0000 | D. 1 | 4.010 | 5 (00 | |
|----------------|---|-------|-------|--------------------|
| • | Picks Hawkins Cooker Picks VIP Industries | | 5,682 | Open |
| · | | | 27.5 | Closed(17/11/2020) |
| • | Picks VIP Industries | | 375 | Open |
| · | Picks VIP Industries | | 348 | Open |
| • | Picks JK Lakshmi Cement | | 400 | Closed(16/03/2021) |
| • | Picks JK Lakshmi Cement | | 422 | Open |
| · | Picks JK Lakshmi Cement | | 391 | Open |
| · | Picks JK Lakshmi Cement | | 355 | Open |
| | Picks JK Lakshmi Cement | | 328 | Open |
| • | Picks Cholamandalam Inv & Fin Comp | | 453 | Open |
| • | Picks Cholamandalam Inv & Fin Comp | | 332 | Open |
| · | Picks Cholamandalam Inv & Fin Comp | | 290 | Open |
| • | Picks Cholamandalam Inv & Fin Comp | | 280 | Open |
| • | Picks Persistent Systems | | 2500 | Open |
| • | Picks Persistent Systems | 1,620 | | Closed(15/01/2021) |
| 24-08-2020 Top | Picks Persistent Systems | | 1,149 | Open |
| 02-09-2020 Top | Picks Alembic Pharma | 921 | | Closed(02/09/2020) |
| 04-08-2020 Top | Picks Alembic Pharma | 1,017 | 1,400 | Open |
| 07-01-2021 Top | Picks Persistent Systems | 1,514 | 1,776 | Open |
| 28-09-2020 Top | Picks Persistent Systems | 1,270 | 1,531 | Open |
| 25-08-2020 Тор | Picks Persistent Systems | 1,090 | 1,276 | Open |
| 29-07-2020 Тор | Picks Persistent Systems | 885 | 1,085 | Open |
| 30-10-2020 Top | Picks Zensar Technologies | 179 | | Closed(30/10/2020) |
| 17-09-2020 Top | Picks Zensar Technologies | 194 | 234 | Open |
| 29-07-2020 Тор | Picks Zensar Technologies | 155 | 204 | Open |
| 13-01-2021 Top | Picks Swaraj Engines | 1,415 | | Closed(13/01/2021) |
| 24-08-2020 Top | Picks Swaraj Engines | 1,645 | 1,891 | Open |
| 08-06-2020 Top | Picks Swaraj Engines | 1290 | 1,665 | Open |
| 19-11-2020 Top | Picks Endurance Tech | 1,036 | | Closed(19/11/2020) |
| 24-08-2020 Top | Picks Endurance Tech | 1,039 | 1,297 | Open |
| 08-06-2020 Top | Picks Endurance Tech | 838 | 1015 | Open |
| 07-01-2021 Top | Picks IDFC First Bank | 46 | 55 | Open |
| 25-11-2020 Top | Picks IDFC First Bank | 36 | 44 | Open |
| 11-11-2020 Top | Picks IDFC First Bank | 33.2 | 40 | Open |
| | Picks IDFC First Bank | | 36 | Open |
| | Picks IDFC First Bank | | 32 | Open |
| | Picks Axis Bank | | | Closed(14/07/2020) |
| • | Picks Axis Bank | | 500 | Open |
| · | Picks Bajaj Finance | | | Closed(21/07/2020) |
| • | Picks Bajaj Finance | | 3,550 | Open |
| · | Picks Bajaj Finance | | 3,000 | Open |
| • | Picks Escorts Ltd | | 1,573 | Open |
| • | Picks Escorts Ltd | | 1,370 | Closed(03/08/2020) |
| • | Picks Escorts Ltd | | 1,150 | Open |
| | Picks HDFC Ltd | | 1,130 | Closed(14/08/2020 |
| · | | | 1.050 | · |
| • | Picks HDFC Ltd | | 1,950 | Open |
| • | Picks Dr. Reddy Lab | | 5.000 | Closed(20/08/2020) |
| · | Picks Dr. Reddy Lab | | 5,000 | Open |
| · | Picks Dr. Reddy Lab | | | Open |
| | Picks Dhanuka Agritech | | | Closed(27/05/2020) |
| 16-05-2020 Top | Picks Dhanuka Agritech | 482 | 589 | Open |







| 07-05-2020 | Top Picks | Dhanuka Agritech | 438 | 520 | Open |
|------------|-------------|--------------------|-------|-------|-----------------------|
| 31-08-2020 | Top Picks | PI Industries | 1,916 | | Closed(31/08/2020) |
| 07-08-2020 | Top Picks | PI Industries | 1,947 | 2,416 | Open |
| 24-04-2020 | Top Picks | PI Industries | 1,507 | 2,087 | Open |
| 28-04-2021 | Top Picks | Galaxy Surfactants | 2,685 | 3200 | Open |
| 23-04-2021 | Top Picks | Galaxy Surfactants | 2,550 | 2,750 | Open |
| 04-01-2021 | Top Picks | Galaxy Surfactants | 2,133 | 2,569 | Open |
| 18-11-2020 | Top Picks | Galaxy Surfactants | 1,996 | 2,284 | Open |
| 05-11-2020 | Top Picks | Galaxy Surfactants | 1,773 | 2,075 | Open |
| 04-11-2020 | Top Picks | Galaxy Surfactants | 1,664 | 1,997 | Open |
| 13-08-2020 | Top Picks | Galaxy Surfactants | 1,751 | | Closed(13/08/2020) |
| 07-07-2020 | Top Picks | Galaxy Surfactants | 1,576 | 1,800 | Open |
| 03-07-2020 | Top Picks | Galaxy Surfactants | 1,600 | 1,750 | Open |
| 24-04-2020 | Top Picks | Galaxy Surfactants | 1,394 | 1,610 | Open |
| 13-08-2020 | Top Picks | Aarti Industries | 1,012 | | Closed(13/08/2020) |
| 05-07-2020 | Top Picks | Aarti Industries | 926 | 1,165 | Open |
| 29-04-2020 | Top Picks | Aarti Industries | 1,111 | 1,284 | Open |
| 27-04-2020 | Top Picks | Aarti Industries | 1,018 | 1,164 | Open |
| 24-04-2020 | Top Picks | Aarti Industries | 929 | 1,084 | Open |
| 02-11-2020 | Top Picks | Reliance Ind. | 1,912 | | Closed(02/11/2020) |
| 11-09-2020 | Top Picks | Reliance Ind. | 2,319 | 2,543 | Open |
| 11-07-2020 | Top Picks | Reliance Ind. | 1,878 | 2,277 | Open |
| 22-06-2020 | Top Picks | Reliance Ind. | 1,747 | 1,937 | Open |
| 20-05-2020 | Top Picks | Reliance Ind. | 1,441 | 1,748 | Open |
| 28-04-2020 | Top Picks | Reliance Ind. | 1,430 | 1,626 | Open |
| 24-04-2020 | Top Picks | Reliance Ind. | 1,372 | 1,520 | Open |
| 17-04-2020 | Top Picks | Reliance Ind. | 1,205 | 1,412 | Open |
| 14-09-2020 | Top Picks | Britannia Ind. | 3,786 | | Closed(14/09/2020) |
| 28-04-2020 | Top Picks | Britannia Ind. | 3,194 | 3,550 | Open |
| 16-04-2020 | Top Picks | Britannia Ind. | 2,832 | 3,320 | Open |
| 06-05-2020 | Top Picks | Dabur India | 450 | | Closed(06/05/2020) |
| 16-04-2020 | Top Picks | Dabur India | 501 | 570 | Open |
| 08-06-2020 | Top Picks | Infosys | 708 | | Closed on(08/06/2020) |
| 16-04-2020 | Top Picks | Infosys | 625 | 841 | Open |
| 13-08-2020 | Top Picks | L&T Infotech | 2,504 | | Closed(13/08/2020) |
| 22-07-2020 | Top Picks | L&T Infotech | 2,338 | 2,611 | Open |
| 08-07-2020 | Fundamental | L&T Infotech | 2,054 | | Open |
| 26-05-2020 | Top Picks | L&T Infotech | 1,787 | 2,038 | Open |
| 16-04-2020 | Top Picks | L&T Infotech | 1,493 | 1,803 | Open |
| 09-04-2020 | Top Picks | Dr.Lal Path Labs | 1,462 | · | Closed(09/04/2020) |
| 06-04-2020 | Top Picks | Dr.Lal Path Labs | 1,384 | 1,768 | Open |
| 12-08-2020 | Top Picks | Ipca Labs | 2,037 | · | Closed(12/08/2020) |
| 04-08-2020 | Top Picks | lpca Labs | 1,987 | 2,400 | Open |
| 06-04-2020 | Top Picks | lpca Labs | 1,332 | 1,900 | Open |
| 24-08-2020 | Top Picks | Bharti Airtel | 520 | • | Closed(24/08/2020) |
| 05-07-2020 | Top Picks | Bharti Airtel | 581 | 672 | Open |
| 12-05-2020 | Top Picks | Bharti Airtel | 560 | 629 | Open |
| 16-04-2020 | Top Picks | Bharti Airtel | 510 | 594 | Open |
| 09-04-2020 | Top Picks | Bharti Airtel | 462 | 543 | Open |
| 06-04-2020 | Top Picks | Bharti Airtel | 421 | 492 | Open |
| | | | | 2 | 5 p 3 i i |



Exhibit 8: Historical Angel Top Picks/Fundamental Calls

| Current Status | Target/Revised Price | Reco Price | Stocks | Top Picks/Fundamental | Date Added |
|-----------------------|----------------------|------------|--------------------|-----------------------|------------|
| Closed on(08/06/2020) | | 10150 | P&G Hygiene | Top Picks | 08-06-2020 |
| Open | 12,230 | 11,128 | P&G Hygiene | Top Picks | 16-04-2020 |
| Open | 11,670 | 10,161 | P&G Hygiene | Top Picks | 02-04-2020 |
| Closed on(08/06/2020) | | 17,160 | Nestle India | Top Picks | 08-06-2020 |
| Open | 20,687 | 16,848 | Nestle India | Top Picks | 09-04-2020 |
| Open | 17,355 | 15,091 | Nestle India | Top Picks | 30-03-2020 |
| Closed on(08/07/2020 | | 2,185 | Hindustan Unilever | Top Picks | 08-07-2020 |
| Open | 2,364 | 2,088 | Hindustan Unilever | Top Picks | 08-05-2020 |
| Closed on(04/05/2020) | | 2,121 | Hindustan Unilever | Top Picks | 04-05-2020 |
| Open | 3,080 | 2,459 | Hindustan Unilever | Top Picks | 09-04-2020 |
| Open | 2,461 | 2,140 | Hindustan Unilever | Top Picks | 30-03-2020 |
| Closed on(29/07/2020 | | 1,413 | Colgate Palmolive | Top Picks | 29-07-2020 |
| Open | 1,772 | 1,556 | Colgate Palmolive | Top Picks | 28-04-2020 |
| Open | 1,680 | 1,341 | Colgate Palmolive | Top Picks | 09-04-2020 |
| Open | 1,450 | 1,241 | Colgate Palmolive | Top Picks | 06-04-2020 |
| Open | 1,325 | 1,152 | Colgate Palmolive | Top Picks | 30-03-2020 |
| Closed(13/07/2020) | | 2,232 | Avenue Supermart | Top Picks | 13-07-2020 |
| Open | 2,735 | 2,300 | Avenue Supermart | Top Picks | 09-04-2020 |
| Open | 2,395 | 2,038 | Avenue Supermart | Top Picks | 30-03-2020 |
| Closed(07/05/2020) | | 1,610 | Asian Paints | Top Picks | 07-05-2020 |
| Open | 2,131 | 1,852 | Asian Paints | Top Picks | 28-04-2020 |
| Open | 1,981 | 1,610 | Asian Paints | Top Picks | 09-04-2020 |
| Open | 2,118 | 1,864 | Asian Paints | Top Picks | 11-03-2020 |
| Closed(21/04/2020) | | 3,409 | Ultratech Cement | Fundamental | 21-04-2020 |
| Hold | 5,373 | 3,148 | Ultratech Cement | Fundamental | 30-03-2020 |
| Open | 5,373 | 4,481 | Ultratech Cement | Top Picks | 30-10-2019 |
| Closed(28/07/2020) | | 914 | Larsen Toubro | Top Picks | 28-07-2020 |
| Open | 1,093 | 951 | Larsen Toubro | Top Picks | 01-06-2020 |
| Closed(25/02/2020) | | 1,250 | Larsen Toubro | Top Picks | 25-02-2020 |
| Open | 1,689 | 1,365 | Larsen Toubro | Top Picks | 29-10-2019 |
| Closed(22/05/2020) | | 4,235 | Hawkins Cooker | Top Picks | 22-05-2020 |
| Open | 5,500 | 3,860 | Hawkins Cooker | Top Picks | 06-04-2020 |
| Open | 4,732 | 4,332 | Hawkins Cooker | Top Picks | 28-01-2020 |
| Open | 4,353 | 3,591 | Hawkins Cooker | Top Picks | 13-01-2020 |
| Closed(24/04/2020) | | 27 | Inox Wind | Fundamental | 24-04-2020 |
| Hold | | 55 | Inox Wind | Fundamental | 06-06-2019 |
| Open | 127 | 107 | Inox Wind | Top Picks | 10-08-2018 |
| Closed(08/11/2019) | | 6075 | TTK Prestige | Top Picks | 08-11-2019 |
| Open | 8,200 | 7,206 | TTK Prestige | Top Picks | 30-11-2018 |
| Open | 7,500 | 6,206 | TTK Prestige | Top Picks | 09-08-2018 |
| Closed(07/10/2019) | | 460 | Aurobindo Pharma | Fundamental | 07-10-2019 |
| Hold | | 610 | Aurobindo Pharma | Fundamental | 26-09-2019 |
| Open | 870 | 759 | Aurobindo Pharma | Top Picks | 07-09-2019 |
| Open | 780 | 603 | Aurobindo Pharma | Top Picks | 06-07-2018 |

Source: Company, Angel Research

Exhibit 9: Historical Angel Top Picks/Fundamental Calls











| Date Added | Top Picks/Fundamental | Stocks | Reco Price | Target/Revised Price | Current Status |
|------------|-------------------------------|-------------------------------|------------|----------------------|--------------------|
| 15-04-2020 | Top Picks | RBL Bank | 121 | | Closed(15/04/2020) |
| 11-03-2020 | Top Picks | RBL Bank | 227 | | Hold |
| 31-10-2019 | Top Picks | RBL Bank | 312 | 410 | Open |
| 22-07-2019 | Top Picks | RBL Bank | 500 | 650 | Open |
| 04-04-2019 | Top Picks | RBL Bank | 649 | 775 | Open |
| 30-08-2018 | Top Picks | RBL Bank | 626 | 690 | Open |
| 06-07-2018 | Top Picks | RBL Bank | 565 | 670 | Open |
| 02-12-2019 | Fundamental | Yes Bank | 64 | | Closed(02/12/2019) |
| 18-07-2019 | Fundamental | Yes Bank | 98 | | Hold |
| 30-04-2019 | Fundamental | Yes Bank | 168 | | Hold |
| 25-01-2019 | Top Picks | Yes Bank | 214 | 280 | Open |
| 27-07-2019 | Top Picks | Yes Bank | 370 | 435 | Open |
| 06-07-2018 | Top Picks | Yes Bank | 348 | 418 | Open |
| 05-10-2019 | Fundamental | Jindal Steel & Power | 224 | | Closed(02/12/2019) |
| 05-10-2019 | Fundamental | Jindal Steel & Power | 94 | | Hold |
| 24-05-2019 | Top Picks | Jindal Steel & Power | 152 | 250 | Open |
| 07-02-2019 | Top Picks | Jindal Steel & Power | 135 | 249 | Open |
| 15-11-2018 | Top Picks | Jindal Steel & Power | 175 | 320 | Open |
| 30-06-2018 | Top Picks | Jindal Steel & Power | 222 | 350 | Open |
| 15-04-2020 | Top Picks | Shriram Transport Finance Com | 685 | | Closed(15/04/2020) |
| 11-03-2020 | Top Picks | Shriram Transport Finance Com | 987 | | Hold |
| 05-02-2020 | Top Picks | Shriram Transport Finance Com | 1,047 | 1410 | Open |
| 20-06-2018 | Top Picks | Shriram Transport Finance Com | 1,090 | 1,410 | Open |
| 20-06-2018 | Top Picks | Shriram Transport Finance Com | 1,156 | 1,410 | Open |
| 20-06-2018 | Top Picks | Shriram Transport Finance Com | 1,466 | 1,764 | Open |
| 26-05-2020 | Top Picks | Bata India | 1,265 | .,, . | Closed(26/05/2020) |
| 09-04-2020 | Top Picks | Bata India | 1,240 | 1,561 | Open |
| 06-04-2020 | Top Picks | Bata India | 1,190 | 1,650 | Open |
| 12-03-2020 | Top Picks | Bata India | 1,411 | 1,800 | Open |
| 06-02-2020 | Fundamental | Bata India | 1,856 | 1,000 | Closed(06/02/2020) |
| 03-09-2019 | Fundamental | Bata India | 1,538 | 1,865 | Hold |
| 03-08-2019 | Top Picks | Bata India | 1,310 | 1,525 | Open |
| 13-02-2019 | Top Picks | Bata India | 1,189 | 1,479 | Open |
| 03-11-2018 | Top Picks | Bata India | 1,008 | 1,243 | Open |
| 30-07-2018 | Top Picks | Bata India | 918 | 1,007 | Open |
| 23-07-2018 | Top Picks | Bata India | 842 | 955 | Open |
| 01-07-2018 | Top Picks | Bata India | 862 | 948 | Open |
| 18-06-2018 | Top Picks | Bata India | 779 | 896 | Open |
| 16-04-2020 | Fundamental | Amber Enterprises | 1,116 | 070 | Closed(16/04/2020) |
| 30-03-2020 | Fundamental | Amber Enterprises | 1,110 | 1,830 | Hold |
| 31-01-2020 | Top Picks | · | 1,540 | | |
| 09-01-2020 | Fundamental | Amber Enterprises | | 1,830 | Open Hold |
| | | Amber Enterprises | 1,209 | 1100 | |
| 25-09-2019 | Top Picks | Amber Enterprises | 901 | 1100 | Open |
| 16-02-2019 | Top Picks | Amber Enterprises | 637 | 910 | Open |
| 08-08-2018 | Top Picks | Amber Enterprises | 939 | 1135 | Open |
| 14-06-2018 | Top Picks , Angel Research | Amber Enterprises | 1,026 | 1,230 | Open |

Exhibit 10: Historical Angel Top Picks/Fundamental Calls









| Current Status | Target/Revised Price | Reco Price | Stocks | Top Picks/Fundamental | Date Added |
|---------------------|----------------------|------------|-----------------------------|-----------------------------|------------|
| Closed(07/11/2019) | | 580 | M&M | Top Picks | 07-11-2019 |
| Open | 724 | 550 | M&M | Top Picks | 09-08-2019 |
| Open | 850 | 626 | M&M | Top Picks | 15-02-2019 |
| Open | 1050 | 918 | M&M | Top Picks | 07-06-2018 |
| Open | 990 | 860 | M&M | Top Picks | 04-05-2018 |
| Closed(22/01/2020) | | 1244 | HDFC Bank | Fundamental | 22-01-2020 |
| Hold | 1390 | 1278 | HDFC Bank | Fundamental | 20-01-2020 |
| Open | 1390 | 1241 | HDFC Bank | Top Picks | 23-10-2019 |
| Open | 2620 | 2264 | HDFC Bank | Top Picks | 23-07-2019 |
| Open | 2500 | 2145 | HDFC Bank | Top Picks | 22-01-2019 |
| Open | 2350 | 2158 | HDFC Bank | Top Picks | 24-07-2018 |
| Open | 2315 | 1944 | HDFC Bank | Top Picks | 02-05-2018 |
| Closed(17/08/2018) | 1016 | 573 | Matrimony.com Ltd | Top Picks | 04-05-2018 |
| Open | 984 | 781 | Matrimony.com Ltd | Top Picks | 20-04-2018 |
| Closed(31/01/2020) | | 138 | Parag Milk Foods Limited | Top Picks | 31-01-2020 |
| Open | 200 | 149 | Parag Milk Foods Limited | Top Picks | 25-10-2019 |
| Open | 306 | 190 | Parag Milk Foods Limited | Top Picks | 07-08-2019 |
| Open | 359 | 211 | Parag Milk Foods Limited | Top Picks | 12-02-2019 |
| Open | 330 | 256 | Parag Milk Foods Limited | Top Picks | 06-11-2018 |
| Open | 410 | 310 | Parag Milk Foods Limited | Top Picks | 15-05-2018 |
| Open | 333 | 249 | Parag Milk Foods Limited | Top Picks | 16-04-2018 |
| Closed(26/05/2020) | | 3,732 | GMM Pfaudler Limited | Fundamental | 26-05-2020 |
| Hold | 3,437 | 2,597 | GMM Pfaudler Limited | Fundamental | 06-04-2020 |
| Open | 3,437 | 2,528 | GMM Pfaudler Limited | Top Picks | 29-02-2020 |
| Hold | 3,437 | 3,255 | GMM Pfaudler Limited | Fundamental | 19-02-2020 |
| Open | 3,437 | 2,925 | GMM Pfaudler Limited | Top Picks | 07-02-2020 |
| Hold | 5,15, | 2,979 | GMM Pfaudler Limited | Fundamental | 04-02-2020 |
| Open | 2,864 | 2,528 | GMM Pfaudler Limited | Top Picks | 29-01-2020 |
| Hold | 2,00 . | 1,986 | GMM Pfaudler Limited | Fundamental | 15-01-2020 |
| Open | 2059 | 1688 | GMM Pfaudler Limited | Top Picks | 19-11-2019 |
| Open | 1740 | 1520 | GMM Pfaudler Limited | Top Picks | 23-09-2019 |
| Open | 1570 | 1470 | GMM Pfaudler Limited | Top Picks | 11-06-2019 |
| Open | 1400 | 1265 | GMM Pfaudler Limited | Top Picks | 13-03-2019 |
| Open | 1,287 | 1,170 | GMM Pfaudler Limited | Top Picks | 27-08-2018 |
| Open | 1,200 | 1,024 | GMM Pfaudler Limited | Top Picks | 18-08-2018 |
| Open | 1,100 | 984 | GMM Pfaudler Limited | Top Picks | 07-08-2018 |
| Open | 1,020 | 932 | GMM Pfaudler Limited | Fundamental | 29-06-2018 |
| Open | 900 | 818 | GMM Pfaudler Limited | Fundamental | 14-05-2018 |
| Open | 861 | 712 | GMM Pfaudler Limited | Fundamental | 06-04-2018 |
| Open | 145 | 116 | Ashok Leyland | Top Picks | 19-03-2021 |
| Closed(11/02/2021 | 143 | 134 | Ashok Leyland | Top Picks | 11-02-2021 |
| Open | 150 | 132.3 | Ashok Leyland | Top Picks | 03-01-2021 |
| Open | 122 | 100.4 | Ashok Leyland | Top Picks | 04-01-2021 |
| Closed(06/12/2019) | 122 | 75 | Ashok Leyland | Fundamental | 06-12-2019 |
| Closed(00/12/2019) | | 70 | Ashok Leyland | Fundamental | 06-06-2019 |
| Ореп | 156 | 128 | Ashok Leyland Ashok Leyland | Top Picks | 17-08-2018 |
| | | | | | |
| Closed (26/04/2018) | 163 | 139 | Ashok Leyland Ltd | Fundamental Angel Research | 07-03-2018 |











Exhibit 11: Historical Angel Top Picks/Fundamental Calls

| Date Added | Top Picks/Fundamental | Stocks | Reco Price | Target/Revised Price | Current Status |
|------------|-----------------------|-------------------------|------------|----------------------|---------------------|
| 16-12-2019 | Fundamental | Greenply Industries | 160 | | Closed(16/12/2019) |
| 31-05-2018 | Fundamental | Greenply Industries | 256 | 364 | Open |
| 03-03-2018 | Fundamental | Greenply Industries | 340 | 395 | Open |
| 16-04-2020 | Fundamental | Safari Industries | 402 | | Closed(16/04/2020) |
| 30-03-2020 | Fundamental | Safari Industries | 392 | 492 | Hold |
| 24-03-2020 | Top Picks | Safari Industries | 328 | 492 | Open |
| 43816 | Top Picks | Safari Industries | 623 | 807 | Open |
| 27-08-2018 | Top Picks | Safari Industries | 974 | 1,071 | Open |
| 14-08-2018 | Top Picks | Safari Industries | 868 | 1,000 | Open |
| 07-08-2018 | Top Picks | Safari Industries | 788 | 870 | Open |
| 16-07-2018 | Top Picks | Safari Industries | 693 | 800 | Open |
| 16-04-2018 | Top Picks | Safari Industries | 651 | 750 | Open |
| 21-02-2018 | Top Picks | Safari Industries | 532 | 650 | Open |
| 31-05-2018 | Top Picks | HSIL Ltd | 348 | | Closed (31/05/2018) |
| 16-02-2018 | Top Picks | HSIL Ltd | 433 | 510 | Open |
| 04-11-2019 | Fundamental | Elantas Beck India Ltd. | 2500 | | Closed(04/11/2019) |
| 07-02-2018 | Fundamental | Elantas Beck India Ltd. | 2155 | 2500 | Open |
| 17-08-2020 | Top Picks | ICICI Bank | 359 | | Closed(17/08/2020) |
| 01-06-2020 | Top Picks | ICICI Bank | 342 | 410 | Open |
| 05-05-2020 | Fundamental | ICICI Bank | 340 | | Closed(05/05/2020) |
| 01-04-2020 | Fundamental | ICICI Bank | 311 | 440 | Hold |
| 02-03-2020 | Top Picks | ICICI Bank | 497 | 590 | Open |
| 27-01-2020 | Fundamental | ICICI Bank | 536 | 590 | Hold |
| 09-12-2019 | Top Picks | ICICI Bank | 526 | 590 | Open |
| 29-10-2019 | Top Picks | ICICI Bank | 437 | 532 | Open |
| 25-05-2019 | Top Picks | ICICI Bank | 431 | 490 | Open |
| 15-02-2019 | Top Picks | ICICI Bank | 343 | 460 | Open |
| 30-07-2018 | Top Picks | ICICI Bank | 307 | 411 | Open |
| 01-02-2018 | Top Picks | ICICI Bank | 352 | 416 | Open |
| 06-03-2020 | Fundamental | Aditya Birla Capital | 75 | | Closed(06/03/2020) |
| 06-09-2019 | Fundamental | Aditya Birla Capital | 93 | 118 | Open |
| 09-08-2019 | Top Picks | Aditya Birla Capital | 89 | 118 | Open |
| 04-06-2019 | Top Picks | Aditya Birla Capital | 102 | 130 | Open |
| 01-02-2018 | Top Picks | Aditya Birla Capital | 167 | 218 | Open |
| 25-06-2020 | Fundamental | CCL Products | 242 | | Closed (25/06/2020) |
| 04-01-2018 | Fundamental | CCL Products | 278 | 360 | Open |
| 03-01-2018 | Fundamental | Nilkamal Ltd | 1,449 | | Closed (29/01/2020) |
| 03-01-2018 | Fundamental | Nilkamal Ltd | 1880 | 2178 | Open |
| 01-01-2018 | Fundamental | Capital First Ltd | 693 | 850 | Closed (15/01/2018) |
| 30-12-2017 | Fundamental | Shreyans Industries Ltd | 205 | 247 | Closed |
| 09-05-2018 | Fundamental | Prism Cement Ltd | | 160 | Closed (09/05/2018) |
| 21-12-2017 | Fundamental | Prism Cement Ltd | 118 | 131 | |
| 18-12-2017 | Fundamental | Menon Bearings Limited | 92 | 114 | Closed (17/01/2018) |
| 14-12-2017 | Top Picks | Ruchira Papers Ltd. | 188 | 244 | Closed (09/02/2018) |
| 17-05-2018 | Top Picks | Century Plyboards India | 280 | | Closed(17/05/2018) |
| 28-11-2017 | Top Picks | Century Plyboards India | 317 | 400 | Open |
| 19-12-2017 | Top Picks | LT Foods | 85 | | Closed(18/06/2018) |
| 06-11-2017 | Top Picks | LT Foods | 74 | 96 | |







Exhibit 12: Historical Angel Top Picks/Fundamental Calls

| Current Status | Target/Revised Price | Reco Price | Stocks | Top Picks/Fundamental | Date Added |
|--------------------|----------------------|------------|----------------------------|-----------------------|------------|
| Closed (01/12/2017 | 1277 | 1111 | Endurance Technologies Ltd | Fundamental | 16-10-2017 |
| Closed (30/01/2020 | | 154 | GIC Housing | Fundamental | 30-01-2020 |
| Hold | | 252 | GIC Housing | Fundamental | 06-06-2019 |
| Oper | 655 | 533 | GIC Housing | Top Picks | 11-09-2017 |
| Closed (28/01/2020 | | 29 | Music Broadcast Limited | Fundamental | 28-01-2020 |
| Hold | | 58 | Music Broadcast Limited | Fundamental | 06-06-2019 |
| Oper | 475 | 404 | Music Broadcast Limited | Top Picks | 10-10-2017 |
| Oper | 434 | 368 | Music Broadcast Limited | Top Picks | 20-07-2017 |
| Oper | 133 | 105 | L&T Finance Holdings Ltd | Top Picksl | 13-01-2020 |
| Closed (30/6/2020 | | 65.5 | L&T Finance Holdings Ltd | Fundamental | 30-06-2020 |
| Oper | 210 | 171 | L&T Finance Holdings Ltd | Fundamental | 03-05-2018 |
| Closed (28/8/2017 | 179 | 149 | L&T Finance Holdings Ltd | Fundamental | 07-07-2017 |
| Closed (1/3/2018 | 564 | 478 | Syngene International | Fundamental | 06-07-2017 |
| Closed(28/01/2020 | | 7,065 | Maruti | Top Picks | 28-01-2020 |
| Oper | 7,783 | 5558 | Maruti | Top Picks | 30-07-2019 |
| Oper | 8,552 | 6705 | Maruti | Top Picks | 29-10-2018 |
| Oper | 10820 | 9315 | Maruti | Top Picks | 27-07-2017 |
| Closed (12/03/2018 | 100 | 127 | Karur Vysya Bank | Top Picks | 05-06-2017 |
| Closed (16/04/2020 | | 279 | KEI Industries | Fundamental | 16-04-2020 |
| Hold | 400 | 295 | KEI Industries | Fundamental | 06-04-2020 |
| Oper | 400 | 257 | KEI Industries | Top Picks | 19-03-2020 |
| Oper | 658 | 517 | KEI Industries | Top Picks | 21-01-2020 |
| Hold | | 542 | KEI Industries | Fundamental | 13-11-2019 |
| Oper | 556 | 464 | KEI Industries | Top Picks | 07-08-2019 |
| Oper | 486 | 349 | KEI Industries | Top Picks | 12-02-2019 |
| Oper | 589 | 481 | KEI Industries | Top Picks | 23-05-2018 |
| Oper | 508 | 433 | KEI Industries | Top Picks | 21-05-2018 |
| Oper | 486 | 400 | KEI Industries | Top Picks | 25-01-2018 |
| Oper | 207 | 167 | KEI Industries | Top Picks | 04-01-2017 |
| Closed (27/05/2020 | | 2,425 | Alkem Lab. | Top Picks | 27-05-2020 |
| Oper | 3,300 | 2,687 | Alkem Lab. | Top Picks | 17-04-2020 |
| Closed (31/05/2018 | | 1978 | Alkem Lab | Top Picks | 31-05-2018 |
| Oper | 2441 | 1700 | Alkem Lab | Top Picks | 01-12-2016 |
| Closed (18/02/2018 | 534 | 267 | Asian Granito | Top Picks | 17-10-2016 |
| Closed (17/05/2018 | | 460 | TV Today Network | Top Picks | 17-05-2018 |
| Oper | 603 | 297 | TV Today Network | Top Picks | 04-08-2016 |
| Closed(30/01/2019 | | 162 | DHFL | Fundamental | 30-01-2019 |
| Oper | 720 | 189 | DHFL | Top Picks | 05-04-2016 |
| Closed(25/06/2018 | | 207 | Navkar Corporation | Top Picks | 25-06-2018 |
| Oper | 265 | 207 | Navkar Corporation | Top Picks | 05-01-2016 |
| Closed(09/12/2019 | | 813 | Blue Star | Top Picks | 09-12-2019 |
| Oper | 867 | 357 | Blue Star | Top Picks | 08-12-2015 |
| Closed(28/01/2020 | | 229 | Siyaram Silk Mills | Fundamental | 29-01-2020 |
| Hold | | 337 | Siyaram Silk Mills | Fundamental | 06-06-2019 |
| Oper | 851 | 186 | Siyaram Silk Mills | Top Picks | 30-10-2015 |

Source: Company, Angel Research











Research Team Tel: 022 - 39357800 E-mail: research@angelbroking.com Website: www.angelbroking.com

DISCLAIMER:

Angel Broking Limited (hereinafter referred to as "Angel") is a registered Member of National Stock Exchange of India Limited, Bombay Stock Exchange Limited, Metropolitan Stock Exchange Limited, Multi Commodity Exchange of India Ltd and National Commodity & Derivatives Exchange Ltd It is also registered as a Depository Participant with CDSL and Portfolio Manager and Investment Adviser with SEBI. It also has registration with AMFI as a Mutual Fund Distributor. Angel Broking Limited is a registered entity with SEBI for Research Analyst in terms of SEBI (Research Analyst) Regulations, 2014 vide registration number INH000000164. Angel or its associates has not been debarred/ suspended by SEBI or any other regulatory authority for accessing /dealing in securities Market. Angel or its associates/analyst has not received any compensation / managed or co-managed public offering of securities of the company covered by Analyst during the past twelve months.

This document is solely for the personal information of the recipient, and must not be singularly used as the basis of any investment decision. Nothing in this document should be construed as investment or financial advice. Each recipient of this document should make such investigations as they deem necessary to arrive at an independent evaluation of an investment in the securities of the companies referred to in this document (including the merits and risks involved), and should consult their own advisors to determine the merits and risks of such an investment.

Reports based on technical and derivative analysis center on studying charts of a stock's price movement, outstanding positions and trading volume, as opposed to focusing on a company's fundamentals and, as such, may not match with a report on a company's fundamentals. Investors are advised to refer the Fundamental and Technical Research Reports available on our website to evaluate the contrary view, if any

The information in this document has been printed on the basis of publicly available information, internal data and other reliable sources believed to be true, but we do not represent that it is accurate or complete and it should not be relied on as such, as this document is for general guidance only. Angel Broking Limited or any of its affiliates/ group companies shall not be in any way responsible for any loss or damage that may arise to any person from any inadvertent error in the information contained in this report. Angel Broking Limited has not independently verified all the information contained within this document. Accordingly, we cannot testify, nor make any representation or warranty, express or implied, to the accuracy, contents or data contained within this document. While Angel Broking Limited endeavors to update on a reasonable basis the information discussed in this material, there may be regulatory, compliance, or other reasons that prevent us from doing so.

This document is being supplied to you solely for your information, and its contents, information or data may not be reproduced, redistributed or passed on, directly or indirectly.

Neither Angel Broking Limited, nor its directors, employees or affiliates shall be liable for any loss or damage that may arise from or in connection with the use of this information.





