Market Outlook

October 21, 2020

Market Cues

Indian markets are likely to open positive tracking global indices and SGX Nifty.

US stocks closed modestly higher on Tuesday as investors continued to hope the lawmakers will eventually agree on a stimulus plan sometime soon. The Dow went up by 0.4 percent to 28,309 and the Nasdaq moved up by 0.3 percent to 11,516.

UK stocks rose yesterday and the pound fluctuated versus the euro amid a lack of progress in the Brexit talks. The benchmark FTSE 100 was up by 0.3 per cent to 5,900.

On the domestic front Indian shares rose for the third day running on Tuesday as earnings optimism coupled with signs that Covid-19 cases in India are decreasing helped investors shrug off muted global cues. The benchmark S&P BSE Sensex rose by 0.3 percent to 40,544.

News Analysis

FDI up 16% to \$27.1 bn in Apr-Aug compared to \$23.35 bn year ago

Detailed analysis on Pg2

Investor's Ready Reckoner

🕜 Key Domestic & Global Indicators

🔍 Stock Watch: Latest investment recommendations on 150+ stocks

Refer Pg7 onwards

Top Picks

Company	Sector	Rating	CMP (₹)	Target (₹)	Upside (%)
Persistent Systems	Others	Виу	1,207	1,531	26.9
IDFC First Bank	Bank	Accumulate	32	36	13.9
Hind. Aeronautics	Defence	Виу	717	1,125	56.8
Endurance Tech	Others	Виу	1,072	1,297	21.0

More Top Picks on Pg3

Domestic Indices Chg (%) (Pts) (Close) 40,544 **BSE Sensex** 0.3 113 Nifty 0.2 24 11,897 Mid Cap 0.5 69 14,775 Small Cap 0.3 14,896 45 Bankex 0.1 27,593 19

Powered By

\lambda Angel Broking

Service Truly Personalized

Chg (%)	(Pts)	(Close)
0.4	113	28,309
0.3	38	11,516
0.3	16	5,900
-0.4	-105	23,567
0.1	27	24,570
0.5	15	3,328
	0.4 0.3 0.3 -0.4 0.1	0.4 113 0.3 38 0.3 16 -0.4 -105 0.1 27

Advances / Declines	BSE	NSE
Advances	1,326	975
Declines	1,355	878
Unchanged	168	120

Volumes (₹ Cr)	
BSE	2,332
NSE	47,641

Net Inflows (₹ Cr)	Net	Mtd	Ytd
FII	1,149	8,321	34,960
*MFs	-665	-4,010	4,292

Top Gainers	Price (₹)	Chg (%)
JUSTDIAL	598	18.4
OBEROIRLTY	456	17.2
HINDCOPPER	36	11.0
IBULISL	54	10.0
DHFL	15	10.0
Top Losers	Price (₹)	Chg (%)
BRITANNIA	3552	-5.9
GESHIP	224	-4.3

BANKBARODA	42	-4.0
PERSISTENT	1207	-4.0
RALLIS	262	-4.2

As on Oct 20, 2020

News Analysis

FDI up 16% to \$27.1 bn in Apr-Aug compared to \$23.35 bn year ago

Powered By

Foreign direct investment (FDI) in India has increased by 16 per cent year-onyear to \$27.1 billion during April-August this year, as per the government data.

During April-August last year, India had received FDI worth \$23.35 billion. The total FDI, which includes reinvested earnings, grew by 13 per cent to \$35.73 billion. The total FDI inflow grew by 55 per cent from \$231.37 billion in 2008-14 to \$358.29 billion in 2014-20.

Measures taken by the government on the fronts of FDI policy reforms, investment facilitation and ease of doing business have resulted in increased FDI inflows into the country. The following trends in India's FDI are an endorsement of its status as a preferred investment destination amongst global investors

Economic and Political News

- China warns India on eyeing trade talks with Taiwan, said could be violative to the China-Delhi policy
- Rajnath releases new DRDO procurement manual to engage private sector
- Govt procures 9.81 mn tonnes of paddy at MSP for Rs 18,540 crore

Corporate News

- ONGC, Indian Oil Corp raise Rs 3,140 cr in debt to meet business expenses
- US-based Oaktree offers Rs 20k-cr for DHFL, Piramal, Adani also in fray
- JSPL becomes first Indian firm to develop rails for high-speed corridors
- L&T Infotech net rises 26.7%, announces interim dividend of Rs 15 a share
- Shriram Transport Finance raises Rs 100 cr via NCDs on pvt placement basis

Quarterly Bloomberg Brokers Consensus Estimate

Colgate-Palmolive (India) Ltd – Oct 21, 2020

Particulars (₹ cr)	2QFY21E	2QFY20	у-о-у (%)	1QFY21	q-o-q (%)
Sales	1,257	1,222	2.8	1,041	20.7
EBIDTA	355	323	9.8	308	15.2
%	28.2	26.4		29.6	
PAT	240	244	-1.6	198	21.2

Ultratech Cement Ltd – Oct 21, 2020

Particulars (₹ cr)	2QFY21E	2QFY20	у-о-у (%)	1QFY21	q-o-q (%)
Sales	9,140	9,620	-5.0	7,634	19.7
EBIDTA	1,550	1,918	-19.2	2,074	-25.2
%	17.0	19.9		27.2	
PAT	835	579	44.3	797	4.8

Bajaj Finserv Ltd – Oct 21, 2020

Particulars (₹ cr)	2QFY21E	2QFY20	у-о-у (%)	1QFY21	q-o-q (%)
PAT	330	345	-4.3	1	31630.8

Bajaj Finance Ltd – Oct 21, 2020

Particulars (₹ cr)	2QFY21E	2QFY20	у-о-у (%)	1QFY21	q-o-q (%)
PAT	849	1377	-38.4	870	-2.4

Market Outlook

October 21, 2020



Powered By

Top Picks

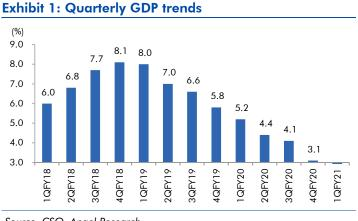
Company	Market Cap (₹ Cr)	CMP (₹)	Target (₹)	Upside (%)	Rationale
Reliance Ind.	14,20,305	2,156	2,543	18.0	Reliance Industries Ltd. (RIL) is India's largest company with a dominant presence in Refining, Petrochemicals, Telecom and Retail businesses. Telecom business to witness robust growth over next few years due to tariff hikes and shift of subscribers from Vodafone Idea to other telecom players.
Swaraj Engine	1,718	1,416	1,891	33.6	Swaraj Engines is engaged in the business of manufacturing diesel engines and hi-tech engine components. Diesel Engines are specifically designed for tractor application. Going forward, we expect recovery in the tractor industry (due to robust Rabi crop production, hike in MSP & the forecast of a normal monsoon) will benefit players like Swaraj Engines.
IDFC First Bank	17,925	32	36	13.9	We believe efforts to built liability franchise, fresh capital infusion and provision taken on wholesale book will help to tide over this difficult time. The IDFC First Bank is trading (0.7 x FY22ABV) at a significant discount to historical average valuations.
Endurance Tech.	15,083	1,072	1,297	21.0	Post Covid19, evolving consumer preference for lower ticket priced means of private transport amid pressurized incomes & awareness around social distancing are expected to act as tailwinds for domestic 2-Ws in India, 4-Ws across developed nations.
Persistent Systems	9,221	1,207	1,531	26.9	Company has won a large deal during the quarter which will ramp up over the next few quarters. We expect the company to post revenue/EBITDA/PAT growth of 11.6%/21.4%/19.7% between FY20- FY22 given negligible impact of Covid-19 on FY21 numbers strong deal wins, ramp up of existing projects along with margins expansion.
Zensar Technologies	4,307	191	238	24.6	Company was adversely impacted in FY2020 due to ramp down in the retail and consumer group segment. However Company has won deals worth USD 150mn during the quarter and management has said that the deal pipeline is very strong at USD 1.5bn as compared to USD 1.0bn a quarter ago. We expect the company to post revenue/EBITDA/PAT growth of 4.5%/17.8%/19.7% between FY20-FY22 given that the worst is over for the company in terms of client ramp downs.
JK Lakshmi Cement	3,290	280	328	17.3	JK Lakshmi is predominantly a north India cement company with capacity of 13.3 Mn Mt. Currently, north India is favorable location for the cement industry as it is consolidated to a large extent as well as demand and supply outlook is better compared to other locations. It is also trading at a significant discount compared to other north based cement companies
Cholamandalam Inv & Fin Comp	19,668	240	290	20.9	The Cholaman.Inv.&Fn has diversified product mix which helps them to capture growth in tractor and 2 W segment. Adequate capital adequacy (20%+) and declined trend in Cost of fund and strong parentage provide comfort.



Continued....

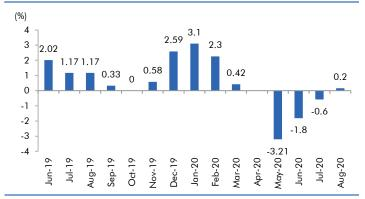
Company	Market Cap (₹ Cr)	CMP (₹)	Target (₹)	Upside (%)	Rationale
Hawkins Cooker	2,634	4,979	5,992	20.3	Gaining market share with peer, strong demand post Covid-19 and increase in penetration of cooking gas to drive higher growth.
VIP Industries	4,010	284	375	32.2	Market leader (~50%+ share) with strong brand and wide distribution network. Recent correction provides investment opportunity in high quality stock from long term perspective
Metropolis Healthcare	9,554	1,876	2,360	25.8	We are positive on the company given expected long term growth rates of ~15% CAGR. Stable margins profile and moderating competitive intensity
Inox Leisure	2,744	267	350	31.2	Share prices have corrected more than 40% as all theatres are closed down due to covid-19 issue. Although, long term fundamentals are intact. Covid-19 can lead to further consolidation in the industry
Hind. Aeronautics	23,989	717	1,125	56.8	HAL is one of the premier defense PSU in India along with BRL and has over the years showcased research. Currently the company has an order backlog of ~Rs. 52,000 cr which is expected increase substantially over the next few years as the company is likely to get many new orders.

Macro watch



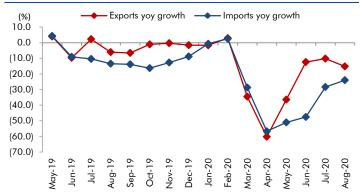
Source: CSO, Angel Research

Exhibit 3: Monthly WPI inflation trends



Source: MOSPI, Angel Research

Exhibit 5: Exports and imports growth trends

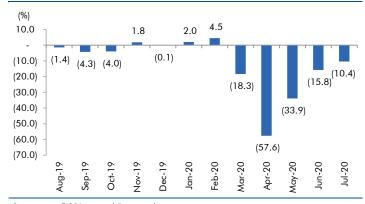


Source: Bloomberg, Angel Research As of 05 Oct, 2020

Exhibit 2: IIP trends

Angel Broking

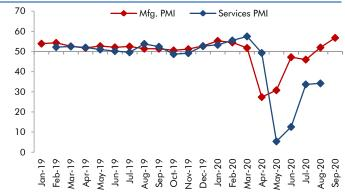
Service Truly Personalized



Powered By

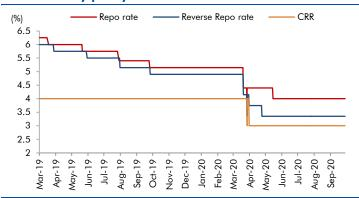
Source: MOSPI, Angel Research

Exhibit 4: Manufacturing and services PMI



Source: Market, Angel Research; Note: Level above 50 indicates expansion

Exhibit 6: Key policy rates



Source: RBI, Angel Research

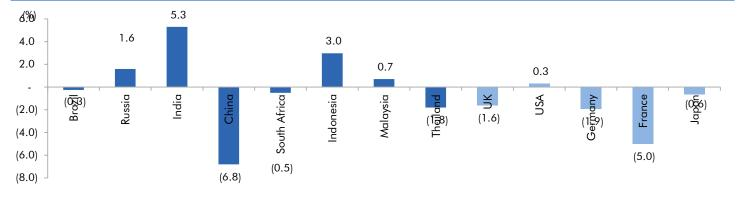
Global watch

🚵 Angel Broking

Service Truly Personalized

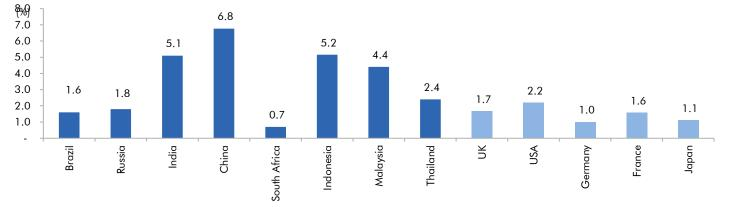
Powered By





Source: Bloomberg, Angel Research As of 05 Oct, 2020

Exhibit 2: 2017 GDP Growth projection by IMF (%, yoy) across select developing and developed countries



Source: IMF, Angel Research As of 05 Oct, 2020

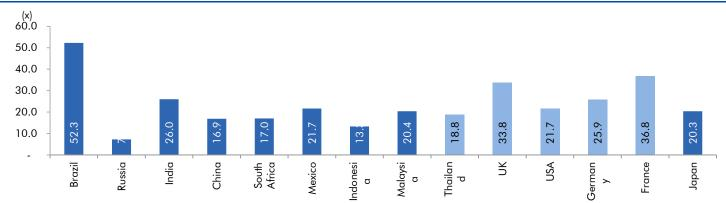


Exhibit 3: One year forward P-E ratio across select developing and developed countries

Source: IMF, Angel Research As of 05 Oct, 2020

Service Truly Personalized



	<u> </u>			Returns (%		
Country	Name of index	Closing price	1M	3M	1YR	
Brazil	Bovespa	94603	-7.4	-4.4	-9.1	
Russia	Micex	2901	-2.5	2.4	7.1	
India	Nifty	11416	-1.0	6.1	0.9	
China	Shanghai Composite	3218	-5.5	-3.4	10.5	
South Africa	Тор 40	50159	-3.6	-5.2	1.2	
Mexico	Mexbol	36626	-1.4	-3.3	-15.6	
Indonesia	LQ45	761	-9.7	-1.8	-19.1	
Malaysia	KLCI	1496	-1.3	-2.6	-3.9	
Thailand	SET 50	788	-6.6	-13.6	-26.5	
USA	Dow Jones	27963	-2.4	6.4	5.2	
UK	FTSE	5877	0.3	-6.5	-20.1	
Japan	Nikkei	23184	-0.3	2.1	6.5	
Germany	DAX	12748	-1.5	0.1	4.0	
France	CAC	4830	-2.2	-4.2	-13.7	

Source: Bloomberg, Angel Research As of 05 Oct, 2020

Angel Broking[®] Service Truly Personalized



Exhibit 7: Historical Angel Top Picks/Fundamental Calls

Date Added	Top Picks/Fundamental	Stocks	Reco Price	Target/Revised Price	Current Status
03-09-2020	Top Picks	Hind. Aeronautics	926	1,125	Open
28-09-2020	Top Picks	Chalet Hotel	143		Closed(28/09/2020)
28-08-2020	Top Picks	Chalet Hotel	165	200	Open
06-10-2020	Top Picks	Metropolis Healthcare	1,950	2,360	Open
28-08-2020	Top Picks	Metropolis Healthcare	1,832	2,156	Open
28-08-2020	Top Picks	Inox Leisure	304	350	Open
17-09-2020	Top Picks	Hawkins Cooker	5,211	5,992	Open
27-08-2020	Top Picks	Hawkins Cooker	4,918	5,682	Open
17-09-2020	Top Picks	VIP Industries	325	375	Open
27-08-2020	Top Picks	VIP Industries	303	348	Open
24-08-2020	Top Picks	JK Lakshmi Cement	287	328	Open
03-10-2020	Top PicksChola	mandalam Inv & Fin Comp	257	290	Open
24-08-2020	Top PicksChola	mandalam Inv & Fin Comp	232	280	Open
24-08-2020	Top Picks	Persistent Systems	1,040	1,149	Open
02-09-2020	Top Picks	Alembic Pharma	921		Closed(02/09/2020)
04-08-2020	Top Picks	Alembic Pharma	1,017	1,400	Open
28-09-2020	Top Picks	Persistent Systems	1,270	1,531	Open
25-08-2020	Top Picks	Persistent Systems	1,090	1,276	Open
29-07-2020	Top Picks	Persistent Systems	885	1,085	Open
17-09-2020	Top Picks	Zensar Technologies	194	234	Open
29-07-2020	Top Picks	Zensar Technologies	155	204	Open
24-08-2020	Top Picks	Swaraj Engines	1,645	1,891	Open
08-06-2020	Top Picks	Swaraj Engines	1290	1,665	Open
24-08-2020	Top Picks	Endurance Tech	1,039	1,297	Open
08-06-2020	Top Picks	Endurance Tech	838	1015	Open
08-06-2020	Top Picks	IDFC First Bank	25.6	32	Open
14-07-2020	Top Picks	Axis Bank	423		Closed(14/07/2020)
03-06-2020	Top Picks	Axis Bank	424	500	Open
21-07-2020	Top Picks	Bajaj Finance	3,255		Closed(21/07/2020)
24-06-2020	Top Picks	Bajaj Finance	3,027	3,550	Open
03-06-2020	Top Picks	Bajaj Finance	2,455	3,000	Open
03-08-2020	Top Picks	Escorts Ltd	1,110		Closed(03/08/2020)
01-06-2020	Top Picks	Escorts Ltd	970	1,150	Open
14-08-2020	Top Picks	HDFC Ltd	1,813		Closed(14/08/2020
01-06-2020	Top Picks	HDFC Ltd	1,756	1,950	Open
20-08-2020	Top Picks	Dr. Reddy Lab	4,483		Closed(20/08/2020)
30-06-2020	Top Picks	Dr. Reddy Lab	4,516	5,000	Open
28-05-2020	Top Picks	Dr. Reddy Lab	3,877		Open
27-05-2020	Top Picks	Dhanuka Agritech	573		Closed(27/05/2020)
16-05-2020	Top Picks	Dhanuka Agritech	482	589	Open
07-05-2020	Top Picks	Dhanuka Agritech	438	520	Open
31-08-2020	Top Picks	PI Industries	1,916		Closed(31/08/2020)
07-08-2020	Top Picks	PI Industries	1,947	2,416	Open
24-04-2020	Top Picks	PI Industries	1,507	2,087	Open
13-08-2020	Top Picks	Galaxy Surfactants	1,751		Closed(13/08/2020)
07-07-2020	Top Picks	Galaxy Surfactants	1,576	1,800	Open
03-07-2020	Top Picks	Galaxy Surfactants	1,600	1,750	Open
24-04-2020	Top Picks	Galaxy Surfactants	1,394	1,610	Open

Market Outloc October 21, 2020	ok			Broking [®] Truly Personalized	
			and Units Ar		
13-08-2020	Top Picks	Aarti Industries	1,012		Closed(13/08/2020)
05-07-2020	Top Picks	Aarti Industries	926	1,165	Open
29-04-2020	Top Picks	Aarti Industries	1,111	1,284	Open
27-04-2020	Top Picks	Aarti Industries	1,018	1,164	Open
24-04-2020	Top Picks	Aarti Industries	929	1,084	Open
11-09-2020	Top Picks	Reliance Ind.	2,319	2,543	Open
11-07-2020	Top Picks	Reliance Ind.	1,878	2,277	Open
22-06-2020	Top Picks	Reliance Ind.	1,747	1,937	Open
20-05-2020	Top Picks	Reliance Ind.	1,441	1,748	Open
28-04-2020	Top Picks	Reliance Ind.	1,430	1,626	Open
24-04-2020	Top Picks	Reliance Ind.	1,372	1,520	Open
17-04-2020	Top Picks	Reliance Ind.	1,205	1,412	Open
14-09-2020	Top Picks	Britannia Ind.	3,786		Closed(14/09/2020)
28-04-2020	Top Picks	Britannia Ind.	3,194	3,550	Open
16-04-2020	Top Picks	Britannia Ind.	2,832	3,320	Open
06-05-2020	Top Picks	Dabur India	450		Closed(06/05/2020)
16-04-2020	Top Picks	Dabur India	501	570	Open
08-06-2020	Top Picks	Infosys	708		Closed on(08/06/2020)
16-04-2020	Top Picks	Infosys	625	841	Open
13-08-2020	Top Picks	L&T Infotech	2,504		Closed(13/08/2020)
22-07-2020	Top Picks	L&T Infotech	2,338	2,611	Open
08-07-2020	Fundamental	L&T Infotech	2,054		Open
26-05-2020	Top Picks	L&T Infotech	1,787	2,038	Open
16-04-2020	Top Picks	L&T Infotech	1,493	1,803	Open
09-04-2020	Top Picks	Dr.Lal Path Labs	1,462		Closed(09/04/2020)
06-04-2020	Top Picks	Dr.Lal Path Labs	1,384	1,768	Open
12-08-2020	Top Picks	Ipca Labs	2,037		Closed(12/08/2020)
04-08-2020	Top Picks	Ipca Labs	1,987	2,400	Open
06-04-2020	Top Picks	Ipca Labs	1,332	1,900	Open
24-08-2020	Top Picks	Bharti Airtel	520		Closed(24/08/2020)
05-07-2020	Top Picks	Bharti Airtel	581	672	Open
12-05-2020	Top Picks	Bharti Airtel	560	629	Open
16-04-2020	Top Picks	Bharti Airtel	510	594	Open
09-04-2020	Top Picks	Bharti Airtel	462	543	Open
06-04-2020	Top Picks	Bharti Airtel	421	492	Open
Source: Company Angel Rese	arch				

Source: Company, Angel Research

Exhibit 8: Historical Angel Top Picks/Fundamental Calls

Current Status	Target/Revised Price	Reco Price	Stocks	Top Picks/Fundamental	Date Added
Closed on(08/06/2020)		10150	P&G Hygiene	Top Picks	08-06-2020
Open	12,230	11,128	P&G Hygiene	Top Picks	16-04-2020
Open	11,670	10,161	P&G Hygiene	Top Picks	02-04-2020
Closed on(08/06/2020)		17,160	Nestle India	Top Picks	08-06-2020
Open	20,687	16,848	Nestle India	Top Picks	09-04-2020
Open	17,355	15,091	Nestle India	Top Picks	30-03-2020
Closed on(08/07/2020		2,185	Hindustan Unilever	Top Picks	08-07-2020
Open	2,364	2,088	Hindustan Unilever	Top Picks	08-05-2020
Closed on(04/05/2020)		2,121	Hindustan Unilever	Top Picks	04-05-2020
Open	3,080	2,459	Hindustan Unilever	Top Picks	09-04-2020
Open	2,461	2,140	Hindustan Unilever	Top Picks	30-03-2020
Closed on(29/07/2020		1,413	Colgate Palmolive	Top Picks	29-07-2020

Market Outlook October 21, 2020				Broking [®]	Powered By
28-04-2020	Top Picks	Colgate Palmolive	1,556	1,772	Open
09-04-2020	Top Picks	Colgate Palmolive	1,341	1,680	Open
06-04-2020	Top Picks	Colgate Palmolive	1,241	1,450	Open
30-03-2020	Top Picks	Colgate Palmolive	1,152	1,325	Open
13-07-2020	Top Picks	Avenue Supermart	2,232		Closed(13/07/2020)
09-04-2020	Top Picks	Avenue Supermart	2,300	2,735	Open
30-03-2020	Top Picks	Avenue Supermart	2,038	2,395	Open
07-05-2020	Top Picks	Asian Paints	1,610		Closed(07/05/2020)
28-04-2020	Top Picks	Asian Paints	1,852	2,131	Open
09-04-2020	Top Picks	Asian Paints	1,610	1,981	Open
11-03-2020	Top Picks	Asian Paints	1,864	2,118	Open
21-04-2020	Fundamental	Ultratech Cement	3,409		Closed(21/04/2020)
30-03-2020	Fundamental	Ultratech Cement	3,148	5,373	Hold
30-10-2019	Top Picks	Ultratech Cement	4,481	5,373	Open
28-07-2020	Top Picks	Larsen Toubro	914		Closed(28/07/2020)
01-06-2020	Top Picks	Larsen Toubro	951	1,093	Open
25-02-2020	Top Picks	Larsen Toubro	1,250		Closed(25/02/2020)
29-10-2019	Top Picks	Larsen Toubro	1,365	1,689	Open
22-05-2020	Top Picks	Hawkins Cooker	4,235		Closed(22/05/2020)
06-04-2020	Top Picks	Hawkins Cooker	3,860	5,500	Open
28-01-2020	Top Picks	Hawkins Cooker	4,332	4,732	Open
13-01-2020	Top Picks	Hawkins Cooker	3,591	4,353	Open
24-04-2020	Fundamental	Inox Wind	27		Closed(24/04/2020)
06-06-2019	Fundamental	Inox Wind	55		Hold
10-08-2018	Top Picks	Inox Wind	107	127	Open
08-11-2019	Top Picks	TTK Prestige	6075		Closed(08/11/2019)
30-11-2018	Top Picks	TTK Prestige	7,206	8,200	Open
09-08-2018	Top Picks	TTK Prestige	6,206	7,500	Open
07-10-2019	Fundamental	Aurobindo Pharma	460		Closed(07/10/2019)
26-09-2019	Fundamental	Aurobindo Pharma	610		Hold
07-09-2019	Top Picks	Aurobindo Pharma	759	870	Open
06-07-2018	Top Picks	Aurobindo Pharma	603	780	Open

Source: Company, Angel Research

Exhibit 9: Historical Angel Top Picks/Fundamental Calls

Date Added	Top Picks/Fundamental	Stocks	Reco Price	Target/Revised Price	Current Status
15-04-2020	Top Picks	RBL Bank	121		Closed(15/04/2020)
11-03-2020	Top Picks	RBL Bank	227		Hold
31-10-2019	Top Picks	RBL Bank	312	410	Open
22-07-2019	Top Picks	RBL Bank	500	650	Open
04-04-2019	Top Picks	RBL Bank	649	775	Open
30-08-2018	Top Picks	RBL Bank	626	690	Open
06-07-2018	Top Picks	RBL Bank	565	670	Open
02-12-2019	Fundamental	Yes Bank	64		Closed(02/12/2019)
18-07-2019	Fundamental	Yes Bank	98		Hold
30-04-2019	Fundamental	Yes Bank	168		Hold
25-01-2019	Top Picks	Yes Bank	214	280	Open
27-07-2019	Top Picks	Yes Bank	370	435	Open
06-07-2018	Top Picks	Yes Bank	348	418	Open
05-10-2019	Fundamental	Jindal Steel & Power	224		Closed(02/12/2019)
05-10-2019	Fundamental	Jindal Steel & Power	94		Hold

Market Outlook Angel Broking® Service Truly Personalized October 21, 2020 24-05-2019 Top Picks Jindal Steel & Power 250 Open 152 07-02-2019 Top Picks Jindal Steel & Power 135 249 Open 15-11-2018 Top Picks Jindal Steel & Power 175 320 Open

30-06-2018	Top Picks	Jindal Steel & Power	222	350	Open
15-04-2020	Top Picks	Shriram Transport Finance Com	685		Closed(15/04/2020)
11-03-2020	Top Picks	Shriram Transport Finance Com	987		Hold
05-02-2020	Top Picks	Shriram Transport Finance Com	1,047	1410	Open
20-06-2018	Top Picks	Shriram Transport Finance Com	1,090	1,410	Open
20-06-2018	Top Picks	Shriram Transport Finance Com	1,156	1,410	Open
20-06-2018	Top Picks	Shriram Transport Finance Com	1,466	1,764	Open
26-05-2020	Top Picks	Bata India	1,265		Closed(26/05/2020)
09-04-2020	Top Picks	Bata India	1,240	1,561	Open
06-04-2020	Top Picks	Bata India	1,190	1,650	Open
12-03-2020	Top Picks	Bata India	1,411	1,800	Open
06-02-2020	Fundamental	Bata India	1,856		Closed(06/02/2020)
03-09-2019	Fundamental	Bata India	1,538	1,865	Hold
03-08-2019	Top Picks	Bata India	1,310	1,525	Open
13-02-2019	Top Picks	Bata India	1,189	1,479	Open
03-11-2018	Top Picks	Bata India	1,008	1,243	Open
30-07-2018	Top Picks	Bata India	918	1,007	Open
23-07-2018	Top Picks	Bata India	842	955	Open
01-07-2018	Top Picks	Bata India	862	948	Open
18-06-2018	Top Picks	Bata India	779	896	Open
16-04-2020	Fundamental	Amber Enterprises	1,116		Closed(16/04/2020)
30-03-2020	Fundamental	Amber Enterprises	1,221	1,830	Hold
31-01-2020	Top Picks	Amber Enterprises	1,540	1,830	Open
09-01-2020	Fundamental	Amber Enterprises	1,209		Hold
25-09-2019	Top Picks	Amber Enterprises	901	1100	Open
16-02-2019	Top Picks	Amber Enterprises	637	910	Open
08-08-2018	Top Picks	Amber Enterprises	939	1135	Open
14-06-2018	Top Picks	Amber Enterprises	1,026	1,230	Open
Source: Company, Ang	el Research				

Source: Company, Angel Research

Exhibit 10: Historical Angel Top Picks/Fundamental Calls

Date Added	Top Picks/Fundamental	Stocks	Reco Price	Target/Revised Price	Current Status
07-11-2019	Top Picks	M&M	580		Closed(07/11/2019)
09-08-2019	Top Picks	M&M	550	724	Open
15-02-2019	Top Picks	M&M	626	850	Open
07-06-2018	Top Picks	M&M	918	1050	Open
04-05-2018	Top Picks	M&M	860	990	Open
22-01-2020	Fundamental	HDFC Bank	1244		Closed(22/01/2020)
20-01-2020	Fundamental	HDFC Bank	1278	1390	Hold
23-10-2019	Top Picks	HDFC Bank	1241	1390	Open
23-07-2019	Top Picks	HDFC Bank	2264	2620	Open
22-01-2019	Top Picks	HDFC Bank	2145	2500	Open
24-07-2018	Top Picks	HDFC Bank	2158	2350	Open
02-05-2018	Top Picks	HDFC Bank	1944	2315	Open
04-05-2018	Top Picks	Matrimony.com Ltd	573	1016	Closed(17/08/2018)
20-04-2018	Top Picks	Matrimony.com Ltd	781	984	Open
31-01-2020	Top Picks	Parag Milk Foods Limited	138		Closed(31/01/2020)
25-10-2019	Top Picks	Parag Milk Foods Limited	149	200	Open

Market Outlook				Broking	
October 21, 2020			Service	e Truly Personalized	
07-08-2019	Top Picks	Parag Milk Foods Limited	190	306	Open
12-02-2019	Top Picks	Parag Milk Foods Limited	211	359	Open
06-11-2018	Top Picks	Parag Milk Foods Limited	256	330	Open
15-05-2018	Top Picks	Parag Milk Foods Limited	310	410	Open
16-04-2018	Top Picks	Parag Milk Foods Limited	249	333	Open
26-05-2020	Fundamental	GMM Pfaudler Limited	3,732		Closed(26/05/2020)
06-04-2020	Fundamental	GMM Pfaudler Limited	2,597	3,437	Hold
29-02-2020	Top Picks	GMM Pfaudler Limited	2,528	3,437	Open
19-02-2020	Fundamental	GMM Pfaudler Limited	3,255	3,437	Hold
07-02-2020	Top Picks	GMM Pfaudler Limited	2,925	3,437	Open
04-02-2020	Fundamental	GMM Pfaudler Limited	2,979		Hold
29-01-2020	Top Picks	GMM Pfaudler Limited	2,528	2,864	Open
15-01-2020	Fundamental	GMM Pfaudler Limited	1,986		Hold
19-11-2019	Top Picks	GMM Pfaudler Limited	1688	2059	Open
23-09-2019	Top Picks	GMM Pfaudler Limited	1520	1740	Open
11-06-2019	Top Picks	GMM Pfaudler Limited	1470	1570	Open
13-03-2019	Top Picks	GMM Pfaudler Limited	1265	1400	Open
27-08-2018	Top Picks	GMM Pfaudler Limited	1,170	1,287	Open
18-08-2018	Top Picks	GMM Pfaudler Limited	1,024	1,200	Open
07-08-2018	Top Picks	GMM Pfaudler Limited	984	1,100	Open
29-06-2018	Fundamental	GMM Pfaudler Limited	932	1,020	Open
14-05-2018	Fundamental	GMM Pfaudler Limited	818	900	Open
06-04-2018	Fundamental	GMM Pfaudler Limited	712	861	Open
06-12-2019	Fundamental	Ashok Leyland	75		Closed(06/12/2019)
06-06-2019	Fundamental	Ashok Leyland	70		Hold
17-08-2018	Top Picks	Ashok Leyland	128	156	Open
07-03-2018	Fundamental	Ashok Leyland Ltd	139	163	Closed (26/04/2018)

Source: Company, Angel Research

Angel Broking[®] Service Truly Personalized



Exhibit 11: Historical Angel Top Picks/Fundamental Calls

16-12-2019FundamentalGreenply Industries16031-05-2018FundamentalGreenply Industries25636403-03-2018FundamentalGreenply Industries34039516-04-2020FundamentalSafari Industries40230-03-2020FundamentalSafari Industries39249224-03-2020Top PicksSafari Industries32849243816Top PicksSafari Industries62380727-08-2018Top PicksSafari Industries9741,07114-08-2018Top PicksSafari Industries8681,000	Closed(16/12/2019) Open Open Closed(16/04/2020) Hold Open Open Open Open Open
03-03-2018FundamentalGreenply Industries34039516-04-2020FundamentalSafari Industries40230-03-2020FundamentalSafari Industries39249224-03-2020Top PicksSafari Industries32849243816Top PicksSafari Industries62380727-08-2018Top PicksSafari Industries9741,071	Open Closed(16/04/2020) Hold Open Open Open Open Open
16-04-2020FundamentalSafari Industries40230-03-2020FundamentalSafari Industries39249224-03-2020Top PicksSafari Industries32849243816Top PicksSafari Industries62380727-08-2018Top PicksSafari Industries9741,071	Closed(16/04/2020) Hold Open Open Open Open Open
30-03-2020 Fundamental Safari Industries 392 492 24-03-2020 Top Picks Safari Industries 328 492 43816 Top Picks Safari Industries 623 807 27-08-2018 Top Picks Safari Industries 974 1,071	Hold Open Open Open Open Open Open
24-03-2020 Top Picks Safari Industries 328 492 43816 Top Picks Safari Industries 623 807 27-08-2018 Top Picks Safari Industries 974 1,071	Open Open Open Open Open Open
43816 Top Picks Safari Industries 623 807 27-08-2018 Top Picks Safari Industries 974 1,071	Open Open Open Open Open
27-08-2018 Top Picks Safari Industries 974 1,071	Open Open Open Open
	Open Open Open
14-08-2018 Top Picks Safari Industries 868 1.000	Open Open
	Open
07-08-2018 Top Picks Safari Industries 788 870	
16-07-2018 Top Picks Safari Industries 693 800	
16-04-2018 Top Picks Safari Industries 651 750	Open
21-02-2018 Top Picks Safari Industries 532 650	Open
31-05-2018 Top Picks HSIL Ltd 348	Closed (31/05/2018)
16-02-2018 Top Picks HSIL Ltd 433 510	Open
04-11-2019 Fundamental Elantas Beck India Ltd. 2500	Closed(04/11/2019)
07-02-2018 Fundamental Elantas Beck India Ltd. 2155 2500	Open
17-08-2020 Top Picks ICICI Bank 359	Closed(17/08/2020)
01-06-2020 Top Picks ICICI Bank 342 410	Open
05-05-2020 Fundamental ICICI Bank 340	Closed(05/05/2020)
01-04-2020 Fundamental ICICI Bank 311 440	Hold
02-03-2020 Top Picks ICICI Bank 497 590	Open
27-01-2020 Fundamental ICICI Bank 536 590	Hold
09-12-2019 Top Picks ICICI Bank 526 590	Open
29-10-2019 Top Picks ICICI Bank 437 532	Open
25-05-2019 Top Picks ICICI Bank 431 490	Open
15-02-2019 Top Picks ICICI Bank 343 460	Open
30-07-2018 Top Picks ICICI Bank 307 411	Open
01-02-2018 Top Picks ICICI Bank 352 416	Open
06-03-2020 Fundamental Aditya Birla Capital 75	Closed(06/03/2020)
06-09-2019 Fundamental Aditya Birla Capital 93 118	Open
09-08-2019 Top Picks Aditya Birla Capital 89 118	Open
04-06-2019 Top Picks Aditya Birla Capital 102 130	Open
01-02-2018 Top Picks Aditya Birla Capital 167 218	Open
25-06-2020 Fundamental CCL Products 242	Closed (25/06/2020)
04-01-2018 Fundamental CCL Products 278 360	Open
03-01-2018 Fundamental Nilkamal Ltd 1,449	Closed (29/01/2020)
03-01-2018 Fundamental Nilkamal Ltd 1880 2178	Open
01-01-2018 Fundamental Capital First Ltd 693 850	Closed (15/01/2018)
30-12-2017 Fundamental Shreyans Industries Ltd 205 247	Closed
09-05-2018 Fundamental Prism Cement Ltd 160	Closed (09/05/2018)
21-12-2017 Fundamental Prism Cement Ltd 118 131	
18-12-2017 Fundamental Menon Bearings Limited 92 114	Closed (17/01/2018)
14-12-2017 Top Picks Ruchira Papers Ltd. 188 244	Closed (09/02/2018)
17-05-2018 Top Picks Century Plyboards India 280	Closed(17/05/2018)
28-11-2017 Top Picks Century Plyboards India 317 400	Open
19-12-2017 Top Picks LT Foods 85	Closed(18/06/2018)
06-11-2017 Top Picks LT Foods 74 96	

Source: Company, Angel Research

Exhibit 12: Historical Angel Top Picks/Fundamental Calls

Date Added	Top Picks/Fundamental	Stocks	Reco Price	Target/Revised Price	Current Status
16-10-2017	Fundamental	Endurance Technologies Ltd	1111	1277	Closed (01/12/2017)
30-01-2020	Fundamental	GIC Housing	154		Closed (30/01/2020)
06-06-2019	Fundamental	GIC Housing	252		Hold
11-09-2017	Top Picks	GIC Housing	533	655	Open
28-01-2020	Fundamental	Music Broadcast Limited	29		Closed (28/01/2020)
06-06-2019	Fundamental	Music Broadcast Limited	58		Hold
10-10-2017	Top Picks	Music Broadcast Limited	404	475	Open
20-07-2017	Top Picks	Music Broadcast Limited	368	434	Open
30-06-2020	Fundamental	L&T Finance Holdings Ltd	65.5		Closed (30/6/2020)
03-05-2018	Fundamental	L&T Finance Holdings Ltd	171	210	Open
07-07-2017	Fundamental	L&T Finance Holdings Ltd	149	179	Closed (28/8/2017)
06-07-2017	Fundamental	Syngene International	478	564	Closed (1/3/2018)
28-01-2020	Top Picks	Maruti	7,065		Closed(28/01/2020)
30-07-2019	Top Picks	Maruti	5558	7,783	Open
29-10-2018	Top Picks	Maruti	6705	8,552	Open
27-07-2017	Top Picks	Maruti	9315	10820	Open
05-06-2017	Top Picks	Karur Vysya Bank	127	100	Closed (12/03/2018)
16-04-2020	Fundamental	KEI Industries	279		Closed (16/04/2020)
06-04-2020	Fundamental	KEI Industries	295	400	Hold
19-03-2020	Top Picks	KEI Industries	257	400	Open
21-01-2020	Top Picks	KEI Industries	517	658	Open
13-11-2019	Fundamental	KEI Industries	542		Hold
07-08-2019	Top Picks	KEI Industries	464	556	Open
12-02-2019	Top Picks	KEI Industries	349	486	Open
23-05-2018	Top Picks	KEI Industries	481	589	Open
21-05-2018	Top Picks	KEI Industries	433	508	Open
25-01-2018	Top Picks	KEI Industries	400	486	Open
04-01-2017	Top Picks	KEI Industries	167	207	Open
27-05-2020	Top Picks	Alkem Lab.	2,425		Closed (27/05/2020)
17-04-2020	Top Picks	Alkem Lab.	2,687	3,300	Open
31-05-2018	Top Picks	Alkem Lab	1978		Closed (31/05/2018)
01-12-2016	Top Picks	Alkem Lab	1700	2441	Open
17-10-2016	Top Picks	Asian Granito	267	534	Closed (18/02/2018)
17-05-2018	Top Picks	TV Today Network	460		Closed (17/05/2018)
04-08-2016	Top Picks	TV Today Network	297	603	Open
30-01-2019	Fundamental	DHFL	162		Closed(30/01/2019)
05-04-2016	Top Picks	DHFL	189	720	Open
25-06-2018	Top Picks	Navkar Corporation	207		Closed(25/06/2018)
05-01-2016	Top Picks	Navkar Corporation	207	265	Open
09-12-2019	Top Picks	Blue Star	813		Closed(09/12/2019)
08-12-2015	Top Picks	Blue Star	357	867	Open
29-01-2020	Fundamental	Siyaram Silk Mills	229		Closed(28/01/2020)
06-06-2019	Fundamental	Siyaram Silk Mills	337		Hold
30-10-2015	Top Picks	Siyaram Silk Mills	186	851	Open

Angel Broking® Service Truly Personalized

Source: Company, Angel Research

Research Team Tel: 022 - 39357800

E-mail: research@angelbroking.com

Angel Broking

Service Truly Personalized

Website: www.angelbroking.com

Powered By

DISCLAIMER:

Angel Broking Limited (hereinafter referred to as "Angel") is a registered Member of National Stock Exchange of India Limited, Bombay Stock Exchange Limited, Metropolitan Stock Exchange Limited, Multi Commodity Exchange of India Ltd and National Commodity & Derivatives Exchange Ltd It is also registered as a Depository Participant with CDSL and Portfolio Manager and Investment Adviser with SEBI. It also has registration with AMFI as a Mutual Fund Distributor. Angel Broking Limited is a registered entity with SEBI for Research Analyst in terms of SEBI (Research Analyst) Regulations, 2014 vide registration number INH000000164. Angel or its associates has not been debarred/ suspended by SEBI or any other regulatory authority for accessing /dealing in securities Market. Angel or its associates/analyst has not received any compensation / managed or co-managed public offering of securities of the company covered by Analyst during the past twelve months.

This document is solely for the personal information of the recipient, and must not be singularly used as the basis of any investment decision. Nothing in this document should be construed as investment or financial advice. Each recipient of this document should make such investigations as they deem necessary to arrive at an independent evaluation of an investment in the securities of the companies referred to in this document (including the merits and risks involved), and should consult their own advisors to determine the merits and risks of such an investment.

Reports based on technical and derivative analysis center on studying charts of a stock's price movement, outstanding positions and trading volume, as opposed to focusing on a company's fundamentals and, as such, may not match with a report on a company's fundamentals. Investors are advised to refer the Fundamental and Technical Research Reports available on our website to evaluate the contrary view, if any

The information in this document has been printed on the basis of publicly available information, internal data and other reliable sources believed to be true, but we do not represent that it is accurate or complete and it should not be relied on as such, as this document is for general guidance only. Angel Broking Limited or any of its affiliates/ group companies shall not be in any way responsible for any loss or damage that may arise to any person from any inadvertent error in the information contained in this report. Angel Broking Limited has not independently verified all the information contained within this document. Accordingly, we cannot testify, nor make any representation or warranty, express or implied, to the accuracy, contents or data contained within this document. While Angel Broking Limited endeavors to update on a reasonable basis the information discussed in this material, there may be regulatory, compliance, or other reasons that prevent us from doing so.

This document is being supplied to you solely for your information, and its contents, information or data may not be reproduced, redistributed or passed on, directly or indirectly.

Neither Angel Broking Limited, nor its directors, employees or affiliates shall be liable for any loss or damage that may arise from or in connection with the use of this information.