

Market Cues

Indian markets are likely to open flat tracking global indices and SGX Nifty.

U.S. stocks ended notably lower on Wednesday, as worries about inflation and the bitcoin's sharp plunge weighed on the market. The Dow lost 0.5 percent and closed at 33,896 and the tech laden Nasdaq settled at almost flat level of 13,300.

U.K. stocks retreated on Wednesday after official data showed that consumer price inflation accelerated more than expected in April on higher household utility and fuel prices. The benchmark FTSE 100 plunged by 1.1 percent to 6,995.

Indian shares fell notably on Wednesday, with a cautious commentary by Tata Motors' management and weak global cues weighing on sentiment. Global cues were weak amid lingering worries that a persistent overshoot in inflation might force central banks to tighten their easy monetary policies. The benchmark BSE Sensex fell by 0.6 percent to 49,903.

News Analysis

■ Forex reserves rise by \$1.444 billion to \$589.465 billion

Detailed analysis on Pg2

Investor's Ready Reckoner

Key Domestic & Global Indicators

Stock Watch: Latest investment recommendations on 150+ stocks

Refer Pg7 onwards

Top Picks

| Company | Sector | Rating | CMP (₹) | Target (₹) | Upside (%) |
|--------------------|----------------|------------|------------|---------------|---------------|
| IDFC First Bank | Bank | Виу | 56 | 77 | 38.6 |
| Galaxy Surfactants | Chemicals | Accumulate | 3,132 | 3,600 | 15.0 |
| NRB Bearing | Auto | Виу | 114 | 150 | 31.9 |
| Escorts | Commercial Veh | Виу | 1,176 | 1,573 | 33.7 |
| More Top Picks on | Pg3 | | | | |

| Domestic Indices | Chg (%) | (Pts) | (Close) |
|------------------|---------|-------|---------|
| BSE Sensex | -0.6 | -291 | 49,903 |
| Nifty 50 | -0.5 | -78 | 15,030 |
| BSE MidCap | 0.5 | 113 | 21,346 |
| BSE SmallCap | 0.4 | 81 | 22,929 |
| BSE Bankex | -0.7 | -274 | 38,255 |

| Global Indices | Chg (%) | (Pts) | (Close) |
|----------------|---------|-------|---------|
| Dow Jones | -0.5 | -165 | 34,382 |
| Nasdaq | 0.0 | -4 | 13,300 |
| FTSE | -1.1 | -78 | 6,955 |
| Nikkei | -1.3 | -362 | 28,044 |
| Hang Seng | 1.4 | 400 | 28,594 |
| Shang Com | -0.5 | -18 | 3,511 |

| Advances / Declines | BSE | NSE |
|---------------------|-------|-------|
| Advances | 1,767 | 1,097 |
| Declines | 1,301 | 860 |
| Unchanged | 164 | 86 |

| Volumes (₹ Cr) | |
|----------------|--------|
| BSE | 5,906 |
| NSE | 74,859 |

| Net Inflows (₹ Cr) | Net | Mtd | Ytd |
|--------------------|--------|--------|---------|
| FII | 3,307 | 22,020 | 36,837 |
| *MFs | -1,118 | -5,678 | -18,659 |

| Top Gainers | Price (₹) | Chg (%) |
|-------------|-----------|---------|
| BIRLACORPN | 1,327 | 10.5 |
| SAGCEM | 890 | 10.5 |
| HIL | 4,523 | 9.1 |
| VINDHYATEL | 1,087 | 10.8 |
| RELAXO | 1,013 | 10.4 |

| Top Loser | Price (₹) | Ch | g (%) |
|------------|-----------|----|-------|
| AEGISLOG | 3 | 33 | -4.2 |
| TATAMOTORS | 3 | 15 | -5.4 |
| PIIND | 2,5 | 70 | -6.2 |
| AARTIIND | 1,6 | 65 | -4.6 |
| CAPPL | 5 | 87 | -6.1 |

As on May 19, 2021



News Analysis

Forex reserves rise by \$1.444 billion to \$589.465 billion

The country's foreign exchange reserves increased by USD 1.444 billion to USD 589.465 billion in the week ended May 7, 2021, as per the RBI data.

In the previous week ended April 30, 2021, the reserves had risen by USD 3.913 billion to USD 588.02 billion. The reserves had touched a lifetime high of USD 590.185 billion in the week ended January 29, 2021.

During the reporting week ended May 7, 2021, the increase in reserves was on account of a rise in foreign currency assets (FCA), a major component of the overall reserves. FCA rose by USD 434 million to USD 546.493 billion in the reporting week, the Reserve Bank of India's (RBI) weekly data showed.

Expressed in dollar terms, the foreign currency assets include the effect of appreciation or depreciation of non-US units like the euro, pound and yen held in the foreign exchange reserves. Gold reserves surged by USD 1.016 billion to USD 36.48 billion in the reporting week

Economic News

- Centre hikes fertiliser subsidy by 140%; farmers to get DAP at old rate
- Indian refiners set to curb spot buying to make room for Iranian oil
- Exporters' profit margins under pressure even as demand picks up

Corporate News

- NCLT asks DHFL administrator to place Wadhawan's offer before CoC
- NBCC bags a contract worth about Rs 597 crore in Uttarakhand
- IOC posts all-time high profit in FY21 of Rs 21,638 cr versus year-ago loss
- RIL seeks NCLT nod for shareholder meeting to approve Future group deal



Top Picks

| Company | Market Cap (₹ Cr) | | CMP (₹) | Target (₹) | Upside (%) | Rationale |
|--------------------------|----------------------|-------|------------|---------------|---------------|---|
| IDFC First Bank | 34,440 | 56 | 77 | | 38.6 | We believe efforts to built liability franchise, fresh capital infusion and provision taken on wholesale book will help to tide over this difficult time. The IDFC First Bank is trading (0.7 x FY22ABV) at a significant discount to historical average valuations. |
| Galaxy Surfactants | 11,103 | 3,132 | 3,600 | | 15.0 | Galaxy Surfactants is a market leader in oleachemical-based surfactants, which is used in personal and home care products. The company has been increasing its share of high margin specialty care products in it's portfolio which now accounts for ~ 40% of it's revenues while the balance is accounted for by the performance surfactant business. The company has a very strong relationship with MNC clients like Unilever, P&G, Henkel, Colgate-Palmolive and supplies raw materials to them not only in India but also in US, EU and MENA region. |
| NRB Bearings | 1,102 | 114 | 150 | | 31.9 | NRB is one of the leading suppliers of bearings to Auto companies. The company supplies bearings to two wheelers, PV, CV, Three wheelers and tractors OEMs and has a wide customer base. The company has also been focusing on exports markets in order to diversify its revenue base. |
| Escorts Ltd | 15,859 | 1,176 | 1,573 | | 33.7 | Escorts is a prominent tractor player domestically with market share in excess of 11%. With rural India relatively less impacted due to Covid-19, record food-grain procurement by government agencies as well as better than expected Kharit crop in 2020, we expect the tractor industry will continue to outperform the larger automobile space in FY21. The company has also reported a strong growth of 25.7% YoY in Q3FY21 which is expected to continue into the fourth quarter driven by strong demand. |
| Federal Bank | 16,858 | 84 | 110 | | 30.3 | Federal bank is one of India's largest old generation private sector banks with total assets of Rs. 1.9 lakh cr. with deposits of Rs. 1.56 lakh cr. and a loan book of Rs. 1.2 lakh cr in F21. NPA's have remained steady for the bank over the past few years with GNPA for Q3FY21 at 3.38% while NNPA ratio stood at 1.14%. PCR at the end of Q3FY21 stood at ~67% which we believe is adequate. Restructuring book is expected to be at Rs. 1,500-1,600 crore out of which Rs. 1,067 crore has already been restructured. This is against earlier expectations of total restructuring of Rs. 3,000-3,500 crore |
| Carborundum Universal | 11,342 | 598 | 660 | | 10.3 | Carborundum Universal (CUMI) is part of the Murugappa group and is a leading manufacturer of abrasives, industrial ceramics, refractories, and electro minerals in India having application across diversified user industries. The company is expected to benefit from improving demand scenarios across its end user industries such as auto, auto components, engineering and others. While demand from the Auto sector has been robust we expect demand from metal industry pick up, given increased economic activity. |



Continued....

| Company | Market Cap (₹ Cr) | | CMP (₹) | Target (₹) | Upside (%) | Rationale |
|---|----------------------|-------|------------|---------------|---------------|--|
| Shriram City Union | 11,394 | 1,726 | | 2,100 | 21.6 | Shriram City Union Finance is part of the Shriram group and is in the high margin business of lending to small businesses, which account for 57.3% of the loan book as of end FY20. It reported a strong 50% sequential growth in disbursement for the quarter which led to a 3.7% qoq growth in AUM to ~ Rs. 28,500 crore. We are positive on the company as we believe that the worst is over in terms of asset quality, which along with growth momentum should lead to a rerating for the company. |
| GNA Axles | 814 | 379 | | 550 | 45.0 | GNA Axles is one of the leading suppliers of rear axles to the Auto industry. GNA is expected to be one of the biggest beneficiaries of strong growth outlook for truck sales in US and Europe markets which are witnessing strong recovery in demand. US which accounts for almost 40% of the company's revenues has been registering strong class 8 truck sales. At current level the stock is trading at a P/E multiple of 9xFY23E, given inexpensive valuations we believe that the stock offers value at current levels. |
| PVR | 7,302 | 1,202 | | 1,500 | 24.8 | PVR is the largest multiplex chain in India with 800+ screens across India and multiplex screens are gaining ground at the expense of single screen. Share prices have corrected significantly as most of the theaters are operating at very low capacity utilization due to the lack of major releases due to the Covid-19 crisis. However, with a significant decrease in Covid-19 cases over the past few months we believe that it's a matter of time before we see new releases by production houses post April 2021 which should lead to significant increase in business for the companies. |
| Cromptongreaves Consumer Electricals | 24,042 | 383 | | 480 | 25.3 | CGCEL is of India's leading fast moving electrical goods (FMEG) company with a strong presence in the fan and residential pump category. The company is leveraging its strong distribution network to expand into other product categories like water pump, lightings and small appliances fan business up from 14% in FY17 and is expected to improve further. Moreover the company has posted a strong set of numbers for Q3FY21 with revenue growing by 25.8% YoY to Rs. 1348 crore. PBT for the quarter was up by 45.6% yoy at Rs. 202.5 crore. |
| Ashok Leyland | 36,635 | 125 | | 145 | 16.2 | Ashok Leyland Ltd (ALL) is one of the leading players in Indian CV industry with a 32% market share in the MHCV segment and has strong presence in LCV segment also. While demand for the LCV segment has been growing smartly post the pandemic, demand for the MHCV segment has also started to recover over the past few months. We believe that the company is ideally placed to capture the growth revival in the CV segment and will be the biggest beneficiary of the Government's voluntary scrappage policy and hence rate the stock a BUY. |
| Apollo Hospitals | 46,448 | 3,230 | | 3,700 | 14.6 | Apollo hospitals engage in the business of providing healthcare Service, Apollo hospitals is the largest private healthcare company in India. Company having 44 owned hospitals with Operational beds of 7500+. We expect the company to report very strong revenue growth in upcoming quarters as higher occupancy due to covid 2nd wave in India, we expect this quarter to report vacancy levels of more than 75% along with that We expect pharmacy growth and LOS to increase further. Company having capacity of 10300+ beds out of which 7500 beds are operational only, we expect these beds to come in operation soon and start contributing in revenue along with this company is not looking for any brown field expansion in upcoming years. |



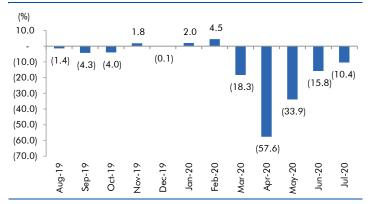
Macro watch

Exhibit 1: Quarterly GDP trends



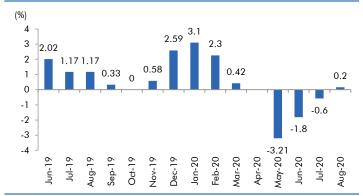
Source: CSO, Angel Research

Exhibit 2: IIP trends



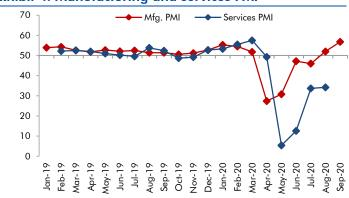
Source: MOSPI, Angel Research

Exhibit 3: Monthly WPI inflation trends



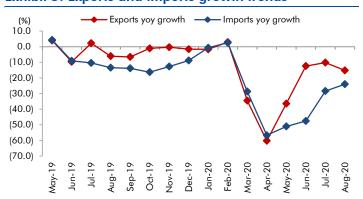
Source: MOSPI, Angel Research

Exhibit 4: Manufacturing and services PMI



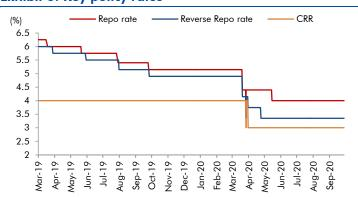
Source: Market, Angel Research; Note: Level above 50 indicates expansion

Exhibit 5: Exports and imports growth trends



Source: Bloomberg, Angel Research As of 05 Oct, 2020

Exhibit 6: Key policy rates

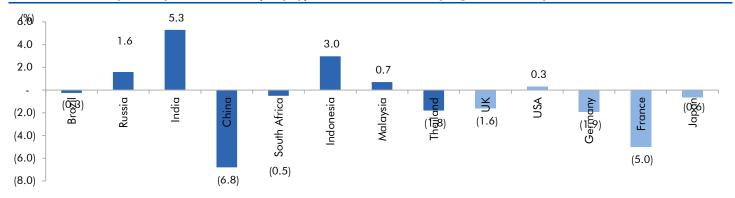


Source: RBI, Angel Research



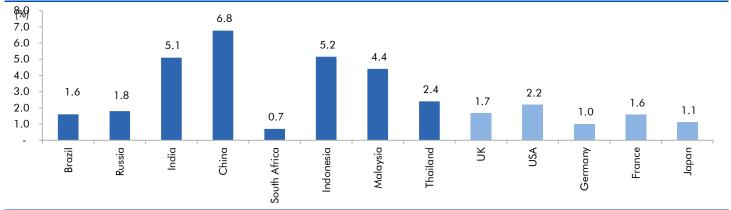
Global watch

Exhibit 1: Latest quarterly GDP Growth (%, yoy) across select developing and developed countries



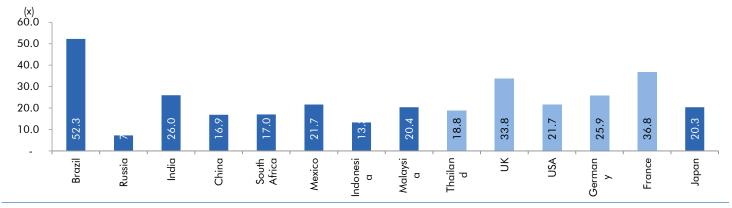
Source: Bloomberg, Angel Research As of 05 Oct, 2020

Exhibit 2: 2017 GDP Growth projection by IMF (%, yoy) across select developing and developed countries



Source: IMF, Angel Research As of 05 Oct, 2020

Exhibit 3: One year forward P-E ratio across select developing and developed countries



Source: IMF, Angel Research As of 05 Oct, 2020



Exhibit 4: Relative performance of indices across globe

| | | | | Return | s (%) |
|--------------|--------------------|---------------|------|--------|-------|
| Country | Name of index | Closing price | 1M | 3M | 1YR |
| Brazil | Bovespa | 94603 | -7.4 | -4.4 | -9.1 |
| Russia | Micex | 2901 | -2.5 | 2.4 | 7.1 |
| India | Nifty | 11416 | -1.0 | 6.1 | 0.9 |
| China | Shanghai Composite | 3218 | -5.5 | -3.4 | 10.5 |
| South Africa | Top 40 | 50159 | -3.6 | -5.2 | 1.2 |
| Mexico | Mexbol | 36626 | -1.4 | -3.3 | -15.6 |
| Indonesia | LQ45 | 761 | -9.7 | -1.8 | -19.1 |
| Malaysia | KLCI | 1496 | -1.3 | -2.6 | -3.9 |
| Thailand | SET 50 | 788 | -6.6 | -13.6 | -26.5 |
| USA | Dow Jones | 27963 | -2.4 | 6.4 | 5.2 |
| UK | FTSE | 5877 | 0.3 | -6.5 | -20.1 |
| Japan | Nikkei | 23184 | -0.3 | 2.1 | 6.5 |
| Germany | DAX | 12748 | -1.5 | 0.1 | 4.0 |
| France | CAC | 4830 | -2.2 | -4.2 | -13.7 |

Source: Bloomberg, Angel Research As of 05 Oct, 2020



Exhibit 7: Historical Angel Top Picks/Fundamental Calls

| Date Added | Top Picks/Fundamental | Stocks | Reco Price | Target/Revised Price | Current Status |
|-------------|-----------------------|-----------------------|------------|----------------------|---------------------|
| 17-03-2021. | Top Picks | Crompton greaves | 386 | 480 | Open |
| 12-03-2021 | Top Picks | PVR | 1418 | 1800 | Open |
| 18-02-2021 | Top Picks | Federal Bank | 87 | 110 | Open |
| 18-02-2021 | Top Picks | IDFC First Bank | 56 | 68 | Open |
| 17-02-2021 | Top Picks | GNA Axles | 414 | 500 | Open |
| 28-02-2021 | Top Picks | Shriram City Union | 1492 | 1800 | Open |
| 17-02-2021 | Top Picks | Shriram City Union | 1468 | | Closed(17/02/2021) |
| 28-04-2021 | Top Picks | HCL Technologies | 926 | | Closed(28/04/2021) |
| 11-02-2021 | Top Picks | HCL Technologies | 965 | 1,161 | Open |
| 06-05-2021 | Top Picks | Shriram City Union | 1,655 | 2100 | Open |
| 08-02-2021 | Top Picks | Shriram City Union | 1,468 | 1800 | Open |
| 09-02-2021 | Top Picks | Carborundum Universal | 528 | 600 | Open |
| 05-02-2021 | Top Picks | Carborundum Universal | 452 | 550 | Open |
| 16-03-2021 | Top Picks | PNC Infratech | 249 | | Closed(16/03/2021) |
| 08-02-2021 | Top Picks | PNC Infratech | 258 | 340 | Open |
| 04-02-2021 | Top Picks | PNC Infratech | 231 | 268 | Open |
| 03-03-2021 | Top Picks | Narayana Hrudayalaya | 429 | | Closed(03/03/2021 |
| 20-01-2021 | Top Picks | Narayana Hrudayalaya | 419 | 550 | Open |
| 20-01-2021 | Top Picks | IDFC First Bank | 55 | 61 | Open |
| 15-01-2021 | Top Picks | Gujarat Gas | 372 | | Closed(15/01/2021 |
| 24-12-2020 | Top Picks | Gujarat Gas | 376 | 450 | Open |
| 04-02-2021 | Top Picks | Whirlpool of India | 2465 | | Closed(04/02/2021) |
| 24-12-2020 | Top Picks | Whirlpool of India | 2527 | 3027 | Open |
| 09-02-2021 | Top Picks | NRB Bearings | 128 | 150 | Open |
| 06-01-2021 | Top Picks | NRB Bearings | 114 | 135 | Open |
| 18-12-2020 | Top Picks | NRB Bearings | 100 | 118 | Open |
| 18-12-2020 | Top Picks | Narayana Hrudalaya | 419 | 500 | Open |
| 18-12-2020 | Top Picks | Whirlpool of India | 2165 | 2609 | Open |
| 13-01-2021 | Top Picks | Bandhan Bank | 387 | | Closed(13/01/2021) |
| 11-12-2020 | Top Picks | Bandhan Bank | 429 | 525 | Open |
| 26-11-2020 | Top Picks | Bandhan Bank | 359 | 450 | Open |
| 25-11-2020 | Top Picks | Gujarat Gas | 339 | 397 | Open |
| 01-02-2021 | Top Picks | Atul Ltd | 6,470 | | Closed (01/02/2021) |
| 28-10-2020 | Top Picks | Atul Ltd | 6,072 | 7,339 | Open |
| 03-11-2020 | Top Picks | Hind. Aeronautics | 681 | ., | Closed(03/11/2020) |
| 03-09-2020 | Top Picks | Hind. Aeronautics | 926 | 1,125 | Open |
| 28-09-2020 | Top Picks | Chalet Hotel | 143 | .,.20 | Closed(28/09/2020) |
| 28-08-2020 | Top Picks | Chalet Hotel | 165 | 200 | Open |
| 27-04-2021 | Top Picks | Metropolis Healthcare | 2254 | 200 | Closed(27/04/2021) |
| 22-03-2021 | Top Picks | Metropolis Healthcare | 2270 | 2590 | Open |
| 22-03-2021 | Top Picks | Metropolis Healthcare | 1944 | 2380 | Open |
| 11-02-2021 | Top Picks | Metropolis Healthcare | 2120 | 2000 | Closed(11/02/2021 |
| 06-10-2020 | Top Picks | Metropolis Healthcare | 1,950 | 2,360 | Open |
| 28-08-2020 | Top Picks | Metropolis Healthcare | 1,832 | 2,156 | Open |
| 28-08-2020 | Top Picks | Inox Leisure | 304 | 350 | Open |
| 04-02-2021 | Top Picks | Hawkins Cooker | 5710 | 000 | Closed(04/02/2021) |
| 24-12-2020 | Top Picks | Hawkins Cooker | 5647 | 6776 | Open |
| 17-09-2020 | Top Picks | Hawkins Cooker | 5,211 | 5,992 | Open |
| 17-07-2020 | 10p Ficks | i idwkiiis Cooker | 3,211 | 3,772 | Open |

May 20, 2021







| 07.00.0000 | T D: I | | 4.010 | 5 (00 | |
|--------------------------|------------------------|----------------------------------|--------------|-------|----------------------------|
| 27-08-2020 17-11-2020 | Top Picks Top Picks | Hawkins Cooker VIP Industries | 4,918 311 | 5,682 | Open Closed(17/11/2020) |
| 17-11-2020 | Top Picks | VIP Industries | 325 | 375 | · |
| 27-08-2020 | Top Picks | VIP Industries | 303 | 348 | Open |
| 16-03-2021 | • | JK Lakshmi Cement | | 340 | Open |
| | Top Picks | | 424 | 100 | Closed(16/03/2021) |
| 04-12-2020 | Top Picks | JK Lakshmi Cement | 363 | 422 | Open |
| 17-11-2020 | Top Picks | JK Lakshmi Cement | 342 | 391 | Open |
| 05-11-2020 | Top Picks | JK Lakshmi Cement | 292 | 355 | Open |
| 24-08-2020 | Top Picks | JK Lakshmi Cement | 287 | 328 | Open |
| 01-12-2020 | Top Picks | Cholamandalam Inv & Fin Comp | 360 | 453 | Open |
| 05-10-2020 | Top Picks | Cholamandalam Inv & Fin Comp | 307 | 332 | Open |
| 03-10-2020 | Top Picks | Cholamandalam Inv & Fin Comp | 257 | 290 | Open |
| 24-08-2020 | Top Picks | Cholamandalam Inv & Fin Comp | 232 | 280 | Open |
| 06-05-2021 | Top Picks | Persistent Systems | 2,253 | 2500 | Open |
| 15-01-2021 | Top Picks | Persistent Systems | 1,620 | | Closed(15/01/2021) |
| 24-08-2020 | Top Picks | Persistent Systems | 1,040 | 1,149 | Open |
| 02-09-2020 | Top Picks | Alembic Pharma | 921 | | Closed(02/09/2020) |
| 04-08-2020 | Top Picks | Alembic Pharma | 1,017 | 1,400 | Open |
| 07-01-2021 | Top Picks | Persistent Systems | 1,514 | 1,776 | Open |
| 28-09-2020 | Top Picks | Persistent Systems | 1,270 | 1,531 | Open |
| 25-08-2020 | Top Picks | Persistent Systems | 1,090 | 1,276 | Open |
| 29-07-2020 | Top Picks | Persistent Systems | 885 | 1,085 | Open |
| 30-10-2020 | Top Picks | Zensar Technologies | 179 | | Closed(30/10/2020) |
| 17-09-2020 | Top Picks | Zensar Technologies | 194 | 234 | Open |
| 29-07-2020 | Top Picks | Zensar Technologies | 155 | 204 | Open |
| 13-01-2021 | Top Picks | Swaraj Engines | 1,415 | | Closed(13/01/2021) |
| 24-08-2020 | Top Picks | Swaraj Engines | 1,645 | 1,891 | Open |
| 08-06-2020 | Top Picks | Swaraj Engines | 1290 | 1,665 | Open |
| 19-11-2020 | Top Picks | Endurance Tech | 1,036 | | Closed(19/11/2020) |
| 24-08-2020 | Top Picks | Endurance Tech | 1,039 | 1,297 | Open |
| 08-06-2020 | Top Picks | Endurance Tech | 838 | 1015 | Open |
| 07-01-2021 | Top Picks | IDFC First Bank | 46 | 55 | Open |
| 25-11-2020 | Top Picks | IDFC First Bank | 36 | 44 | Open |
| 11-11-2020 | Top Picks | IDFC First Bank | 33.2 | 40 | Open |
| 29-08-2020 | Top Picks | IDFC First Bank | 34 | 36 | Open |
| 08-06-2020 | Top Picks | IDFC First Bank | 25.6 | 32 | Open |
| 14-07-2020 | Top Picks | Axis Bank | 423 | | Closed(14/07/2020) |
| 03-06-2020 | Top Picks | Axis Bank | 424 | 500 | Open |
| 21-07-2020 | Top Picks | Bajaj Finance | 3,255 | | Closed(21/07/2020) |
| 24-06-2020 | Top Picks | Bajaj Finance | 3,027 | 3,550 | Open |
| 03-06-2020 | Top Picks | Bajaj Finance | 2,455 | 3,000 | Open |
| 13-01-2021 | Top Picks | Escorts Ltd | 1,387 | 1,573 | Open |
| 03-08-2020 | Top Picks | Escorts Ltd | 1,110 | | Closed(03/08/2020) |
| 01-06-2020 | Top Picks | Escorts Ltd | 970 | 1,150 | Open |
| 14-08-2020 | Top Picks | HDFC Ltd | 1,813 | | Closed(14/08/2020 |
| 01-06-2020 | Top Picks | HDFC Ltd | 1,756 | 1,950 | , Open |
| 20-08-2020 | Top Picks | Dr. Reddy Lab | 4,483 | , | Closed(20/08/2020) |
| 30-06-2020 | Top Picks | Dr. Reddy Lab | 4,516 | 5,000 | Open |
| 28-05-2020 | Top Picks | Dr. Reddy Lab | 3,877 | , | Open |
| 27-05-2020 | Top Picks | Dhanuka Agritech | 573 | | Closed(27/05/2020) |
| 16-05-2020 | Top Picks | Dhanuka Agritech | 482 | 589 | Open |
| | 15 | | | 55, | 2 5311 |

| 07-05-2020 | Top Picks | Dhanuka Agritech | 438 | 520 | Open |
|------------|-------------|--------------------|-------|-------|-----------------------|
| 31-08-2020 | Top Picks | PI Industries | 1,916 | | Closed(31/08/2020) |
| 07-08-2020 | Top Picks | PI Industries | 1,947 | 2,416 | Open |
| 24-04-2020 | Top Picks | PI Industries | 1,507 | 2,087 | Open |
| 17-05-2021 | Top Picks | Galaxy Surfactants | 3,158 | 3,600 | Open |
| 28-04-2021 | Top Picks | Galaxy Surfactants | 2,685 | 3200 | Open |
| 23-04-2021 | Top Picks | Galaxy Surfactants | 2,550 | 2,750 | Open |
| 04-01-2021 | Top Picks | Galaxy Surfactants | 2,133 | 2,569 | Open |
| 18-11-2020 | Top Picks | Galaxy Surfactants | 1,996 | 2,284 | Open |
| 05-11-2020 | Top Picks | Galaxy Surfactants | 1,773 | 2,075 | Open |
| 04-11-2020 | Top Picks | Galaxy Surfactants | 1,664 | 1,997 | Open |
| 13-08-2020 | Top Picks | Galaxy Surfactants | 1,751 | | Closed(13/08/2020) |
| 07-07-2020 | Top Picks | Galaxy Surfactants | 1,576 | 1,800 | Open |
| 03-07-2020 | Top Picks | Galaxy Surfactants | 1,600 | 1,750 | Open |
| 24-04-2020 | Top Picks | Galaxy Surfactants | 1,394 | 1,610 | Open |
| 13-08-2020 | Top Picks | Aarti Industries | 1,012 | | Closed(13/08/2020) |
| 05-07-2020 | Top Picks | Aarti Industries | 926 | 1,165 | Open |
| 29-04-2020 | Top Picks | Aarti Industries | 1,111 | 1,284 | Open |
| 27-04-2020 | Top Picks | Aarti Industries | 1,018 | 1,164 | Open |
| 24-04-2020 | Top Picks | Aarti Industries | 929 | 1,084 | Open |
| 02-11-2020 | Top Picks | Reliance Ind. | 1,912 | 1,001 | Closed(02/11/2020) |
| 11-09-2020 | Top Picks | Reliance Ind. | 2,319 | 2,543 | Open |
| 11-07-2020 | Top Picks | Reliance Ind. | 1,878 | 2,277 | Open |
| 22-06-2020 | Top Picks | Reliance Ind. | 1,747 | 1,937 | Open |
| 20-05-2020 | Top Picks | Reliance Ind. | 1,441 | 1,748 | • |
| 28-04-2020 | Top Picks | Reliance Ind. | 1,441 | 1,626 | Open |
| | · | | | 1,520 | Open |
| 24-04-2020 | Top Picks | Reliance Ind. | 1,372 | | Open |
| 17-04-2020 | Top Picks | Reliance Ind. | 1,205 | 1,412 | Open |
| 14-09-2020 | Top Picks | Britannia Ind. | 3,786 | 2.550 | Closed(14/09/2020) |
| 28-04-2020 | Top Picks | Britannia Ind. | 3,194 | 3,550 | Open |
| 16-04-2020 | Top Picks | Britannia Ind. | 2,832 | 3,320 | Open |
| 06-05-2020 | Top Picks | Dabur India | 450 | | Closed(06/05/2020) |
| 16-04-2020 | Top Picks | Dabur India | 501 | 570 | Open |
| 08-06-2020 | Top Picks | Infosys | 708 | | Closed on(08/06/2020) |
| 16-04-2020 | Top Picks | Infosys | 625 | 841 | Open |
| 13-08-2020 | Top Picks | L&T Infotech | 2,504 | | Closed(13/08/2020) |
| 22-07-2020 | Top Picks | L&T Infotech | 2,338 | 2,611 | Open |
| 08-07-2020 | Fundamental | L&T Infotech | 2,054 | | Open |
| 26-05-2020 | Top Picks | L&T Infotech | 1,787 | 2,038 | Open |
| 16-04-2020 | Top Picks | L&T Infotech | 1,493 | 1,803 | Open |
| 09-04-2020 | Top Picks | Dr.Lal Path Labs | 1,462 | | Closed(09/04/2020) |
| 06-04-2020 | Top Picks | Dr.Lal Path Labs | 1,384 | 1,768 | Open |
| 12-08-2020 | Top Picks | Ipca Labs | 2,037 | | Closed(12/08/2020) |
| 04-08-2020 | Top Picks | Ipca Labs | 1,987 | 2,400 | Open |
| 06-04-2020 | Top Picks | Ipca Labs | 1,332 | 1,900 | Open |
| 24-08-2020 | Top Picks | Bharti Airtel | 520 | | Closed(24/08/2020) |
| 05-07-2020 | Top Picks | Bharti Airtel | 581 | 672 | Open |
| 12-05-2020 | Top Picks | Bharti Airtel | 560 | 629 | Open |
| 16-04-2020 | Top Picks | Bharti Airtel | 510 | 594 | Open |
| 09-04-2020 | Top Picks | Bharti Airtel | 462 | 543 | Open |
| 06-04-2020 | Top Picks | Bharti Airtel | 421 | 492 | Open |
| | | | | | |



Exhibit 8: Historical Angel Top Picks/Fundamental Calls

| Date Added | Top Picks/Fundamental | Stocks | Reco Price | Target/Revised Price | Current Status |
|-------------------|-----------------------|--------------------|------------|----------------------|-----------------------|
| 08-06-2020 | Top Picks | P&G Hygiene | 10150 | | Closed on(08/06/2020) |
| 16-04-2020 | Top Picks | P&G Hygiene | 11,128 | 12,230 | Open |
| 02-04-2020 | Top Picks | P&G Hygiene | 10,161 | 11,670 | Open |
| 08-06-2020 | Top Picks | Nestle India | 17,160 | | Closed on(08/06/2020) |
| 09-04-2020 | Top Picks | Nestle India | 16,848 | 20,687 | Open |
| 30-03-2020 | Top Picks | Nestle India | 15,091 | 17,355 | Open |
| 08-07-2020 | Top Picks | Hindustan Unilever | 2,185 | | Closed on(08/07/2020 |
| 08-05-2020 | Top Picks | Hindustan Unilever | 2,088 | 2,364 | Open |
| 04-05-2020 | Top Picks | Hindustan Unilever | 2,121 | | Closed on(04/05/2020) |
| 09-04-2020 | Top Picks | Hindustan Unilever | 2,459 | 3,080 | Open |
| 30-03-2020 | Top Picks | Hindustan Unilever | 2,140 | 2,461 | Open |
| 29-07-2020 | Top Picks | Colgate Palmolive | 1,413 | | Closed on(29/07/2020 |
| 28-04-2020 | Top Picks | Colgate Palmolive | 1,556 | 1,772 | Open |
| 09-04-2020 | Top Picks | Colgate Palmolive | 1,341 | 1,680 | Open |
| 06-04-2020 | Top Picks | Colgate Palmolive | 1,241 | 1,450 | Open |
| 30-03-2020 | Top Picks | Colgate Palmolive | 1,152 | 1,325 | Open |
| 13-07-2020 | Top Picks | Avenue Supermart | 2,232 | | Closed(13/07/2020) |
| 09-04-2020 | Top Picks | Avenue Supermart | 2,300 | 2,735 | Open |
| 30-03-2020 | Top Picks | Avenue Supermart | 2,038 | 2,395 | Open |
| 07-05-2020 | Top Picks | Asian Paints | 1,610 | | Closed(07/05/2020) |
| 28-04-2020 | Top Picks | Asian Paints | 1,852 | 2,131 | Open |
| 09-04-2020 | Top Picks | Asian Paints | 1,610 | 1,981 | Open |
| 11-03-2020 | Top Picks | Asian Paints | 1,864 | 2,118 | Open |
| 21-04-2020 | Fundamental | Ultratech Cement | 3,409 | | Closed(21/04/2020) |
| 30-03-2020 | Fundamental | Ultratech Cement | 3,148 | 5,373 | Hold |
| 30-10-2019 | Top Picks | Ultratech Cement | 4,481 | 5,373 | Open |
| 28-07-2020 | Top Picks | Larsen Toubro | 914 | | Closed(28/07/2020) |
| 01-06-2020 | Top Picks | Larsen Toubro | 951 | 1,093 | Open |
| 25-02-2020 | Top Picks | Larsen Toubro | 1,250 | | Closed(25/02/2020) |
| 29-10-2019 | Top Picks | Larsen Toubro | 1,365 | 1,689 | Open |
| 22-05-2020 | Top Picks | Hawkins Cooker | 4,235 | | Closed(22/05/2020) |
| 06-04-2020 | Top Picks | Hawkins Cooker | 3,860 | 5,500 | Open |
| 28-01-2020 | Top Picks | Hawkins Cooker | 4,332 | 4,732 | Open |
| 13-01-2020 | Top Picks | Hawkins Cooker | 3,591 | 4,353 | Open |
| 24-04-2020 | Fundamental | Inox Wind | 27 | | Closed(24/04/2020) |
| 06-06-2019 | Fundamental | Inox Wind | 55 | | Hold |
| 10-08-2018 | Top Picks | Inox Wind | 107 | 127 | Open |
| 08-11-2019 | Top Picks | TTK Prestige | 6075 | | Closed(08/11/2019) |
| 30-11-2018 | Top Picks | TTK Prestige | 7,206 | 8,200 | Open |
| 09-08-2018 | Top Picks | TTK Prestige | 6,206 | 7,500 | Open |
| 07-10-2019 | Fundamental | Aurobindo Pharma | 460 | | Closed(07/10/2019) |
| 26-09-2019 | Fundamental | Aurobindo Pharma | 610 | | Hold |
| 07-09-2019 | Top Picks | Aurobindo Pharma | 759 | 870 | Open |
| 06-07-2018 | Top Picks | Aurobindo Pharma | 603 | 780 | Open |
| Source: Company A | • | | | | · |

Exhibit 9: Historical Angel Top Picks/Fundamental Calls

| Current State | Target/Revised Price | Reco Price | Stocks | Top Picks/Fundamental | Date Added |
|-------------------|----------------------|------------|-------------------------------|-----------------------|------------|
| Closed(15/04/202 | | 121 | RBL Bank | Top Picks | 15-04-2020 |
| Но | | 227 | RBL Bank | Top Picks | 11-03-2020 |
| Оре | 410 | 312 | RBL Bank | Top Picks | 31-10-2019 |
| Оре | 650 | 500 | RBL Bank | Top Picks | 22-07-2019 |
| Оре | 775 | 649 | RBL Bank | Top Picks | 04-04-2019 |
| Оре | 690 | 626 | RBL Bank | Top Picks | 30-08-2018 |
| Оре | 670 | 565 | RBL Bank | Top Picks | 06-07-2018 |
| Closed(02/12/2019 | | 64 | Yes Bank | Fundamental | 02-12-2019 |
| Но | | 98 | Yes Bank | Fundamental | 18-07-2019 |
| Но | | 168 | Yes Bank | Fundamental | 30-04-2019 |
| Оре | 280 | 214 | Yes Bank | Top Picks | 25-01-2019 |
| Оре | 435 | 370 | Yes Bank | Top Picks | 27-07-2019 |
| Оре | 418 | 348 | Yes Bank | Top Picks | 06-07-2018 |
| Closed(02/12/2019 | | 224 | Jindal Steel & Power | Fundamental | 05-10-2019 |
| Но | | 94 | Jindal Steel & Power | Fundamental | 05-10-2019 |
| Оре | 250 | 152 | Jindal Steel & Power | Top Picks | 24-05-2019 |
| Оре | 249 | 135 | Jindal Steel & Power | Top Picks | 07-02-2019 |
| Оре | 320 | 175 | Jindal Steel & Power | Top Picks | 15-11-2018 |
| Оре | 350 | 222 | Jindal Steel & Power | Top Picks | 30-06-2018 |
| Closed(15/04/202 | | 685 | Shriram Transport Finance Com | Top Picks | 15-04-2020 |
| Но | | 987 | Shriram Transport Finance Com | Top Picks | 11-03-2020 |
| Оре | 1410 | 1,047 | Shriram Transport Finance Com | Top Picks | 05-02-2020 |
| Оре | 1,410 | 1,090 | Shriram Transport Finance Com | Top Picks | 20-06-2018 |
| Оре | 1,410 | 1,156 | Shriram Transport Finance Com | Top Picks | 20-06-2018 |
| Оре | 1,764 | 1,466 | Shriram Transport Finance Com | Top Picks | 20-06-2018 |
| Closed(26/05/202 | | 1,265 | Bata India | Top Picks | 26-05-2020 |
| Оре | 1,561 | 1,240 | Bata India | Top Picks | 09-04-2020 |
| Оре | 1,650 | 1,190 | Bata India | Top Picks | 06-04-2020 |
| Оре | 1,800 | 1,411 | Bata India | Top Picks | 12-03-2020 |
| Closed(06/02/202 | | 1,856 | Bata India | Fundamental | 06-02-2020 |
| Но | 1,865 | 1,538 | Bata India | Fundamental | 03-09-2019 |
| Оре | 1,525 | 1,310 | Bata India | Top Picks | 03-08-2019 |
| Оре | 1,479 | 1,189 | Bata India | Top Picks | 13-02-2019 |
| Оре | 1,243 | 1,008 | Bata India | Top Picks | 03-11-2018 |
| Оре | 1,007 | 918 | Bata India | Top Picks | 30-07-2018 |
| Оре | 955 | 842 | Bata India | Top Picks | 23-07-2018 |
| Оре | 948 | 862 | Bata India | Top Picks | 01-07-2018 |
| Оре | 896 | 779 | Bata India | Top Picks | 18-06-2018 |
| Closed(16/04/202 | | 1,116 | Amber Enterprises | Fundamental | 16-04-2020 |
| Но | 1,830 | 1,221 | Amber Enterprises | Fundamental | 30-03-2020 |
| Оре | 1,830 | 1,540 | Amber Enterprises | Top Picks | 31-01-2020 |
| Но | | 1,209 | Amber Enterprises | Fundamental | 09-01-2020 |
| Оре | 1100 | 901 | Amber Enterprises | Top Picks | 25-09-2019 |
| Оре | 910 | 637 | Amber Enterprises | Top Picks | 16-02-2019 |
| Оре | 1135 | 939 | Amber Enterprises | Top Picks | 08-08-2018 |
| Оре | 1,230 | 1,026 | Amber Enterprises | Top Picks | 14-06-2018 |



Exhibit 10: Historical Angel Top Picks/Fundamental Calls

| Date Added | Top Picks/Fundamental | Stocks | Reco Price | Target/Revised Price | Current Status |
|-----------------|-----------------------|--------------------------|------------|----------------------|-----------------------|
| 07-11-2019 | Top Picks | M&M | 580 | | Closed(07/11/2019) |
| 09-08-2019 | Top Picks | M&M | 550 | 724 | Open |
| 15-02-2019 | Top Picks | M&M | 626 | 850 | Open |
| 07-06-2018 | Top Picks | M&M | 918 | 1050 | Open |
| 04-05-2018 | Top Picks | M&M | 860 | 990 | Open |
| 22-01-2020 | Fundamental | HDFC Bank | 1244 | | Closed(22/01/2020) |
| 20-01-2020 | Fundamental | HDFC Bank | 1278 | 1390 | Hold |
| 23-10-2019 | Top Picks | HDFC Bank | 1241 | 1390 | Open |
| 23-07-2019 | Top Picks | HDFC Bank | 2264 | 2620 | Open |
| 22-01-2019 | Top Picks | HDFC Bank | 2145 | 2500 | Open |
| 24-07-2018 | Top Picks | HDFC Bank | 2158 | 2350 | Open |
| 02-05-2018 | Top Picks | HDFC Bank | 1944 | 2315 | Open |
| 04-05-2018 | Top Picks | Matrimony.com Ltd | 573 | 1016 | Closed(17/08/2018) |
| 20-04-2018 | Top Picks | Matrimony.com Ltd | 781 | 984 | Open |
| 31-01-2020 | Top Picks | Parag Milk Foods Limited | 138 | | Closed(31/01/2020) |
| 25-10-2019 | Top Picks | Parag Milk Foods Limited | 149 | 200 | Open |
| 07-08-2019 | Top Picks | Parag Milk Foods Limited | 190 | 306 | Open |
| 12-02-2019 | Top Picks | Parag Milk Foods Limited | 211 | 359 | Open |
| 06-11-2018 | Top Picks | Parag Milk Foods Limited | 256 | 330 | Open |
| 15-05-2018 | Top Picks | Parag Milk Foods Limited | 310 | 410 | Open |
| 16-04-2018 | Top Picks | Parag Milk Foods Limited | 249 | 333 | Open |
| 26-05-2020 | Fundamental | GMM Pfaudler Limited | 3,732 | | Closed(26/05/2020) |
| 06-04-2020 | Fundamental | GMM Pfaudler Limited | 2,597 | 3,437 | Hold |
| 29-02-2020 | Top Picks | GMM Pfaudler Limited | 2,528 | 3,437 | Open |
| 19-02-2020 | Fundamental | GMM Pfaudler Limited | 3,255 | 3,437 | Hold |
| 07-02-2020 | Top Picks | GMM Pfaudler Limited | 2,925 | 3,437 | Open |
| 04-02-2020 | Fundamental | GMM Pfaudler Limited | 2,979 | | Hold |
| 29-01-2020 | Top Picks | GMM Pfaudler Limited | 2,528 | 2,864 | Open |
| 15-01-2020 | Fundamental | GMM Pfaudler Limited | 1,986 | | Hold |
| 19-11-2019 | Top Picks | GMM Pfaudler Limited | 1688 | 2059 | Open |
| 23-09-2019 | Top Picks | GMM Pfaudler Limited | 1520 | 1740 | Open |
| 11-06-2019 | Top Picks | GMM Pfaudler Limited | 1470 | 1570 | Open |
| 13-03-2019 | Top Picks | GMM Pfaudler Limited | 1265 | 1400 | Open |
| 27-08-2018 | Top Picks | GMM Pfaudler Limited | 1,170 | 1,287 | Open |
| 18-08-2018 | Top Picks | GMM Pfaudler Limited | 1,024 | 1,200 | Open |
| 07-08-2018 | Top Picks | GMM Pfaudler Limited | 984 | 1,100 | Open |
| 29-06-2018 | Fundamental | GMM Pfaudler Limited | 932 | 1,020 | Open |
| 14-05-2018 | Fundamental | GMM Pfaudler Limited | 818 | 900 | Open |
| 06-04-2018 | Fundamental | GMM Pfaudler Limited | 712 | 861 | Open |
| 19-03-2021 | Top Picks | Ashok Leyland | 116 | 145 | Open |
| 11-02-2021 | Top Picks | Ashok Leyland | 134 | | Closed(11/02/2021 |
| 03-01-2021 | Top Picks | Ashok Leyland | 132.3 | 150 | Open |
| 04-01-2021 | Top Picks | Ashok Leyland | 100.4 | 122 | Open |
| 06-12-2019 | Fundamental | Ashok Leyland | 75 | | Closed(06/12/2019) |
| 06-06-2019 | Fundamental | Ashok Leyland | 70 | | Hold |
| 17-08-2018 | Top Picks | Ashok Leyland | 128 | 156 | Open |
| 07-03-2018 | Fundamental | Ashok Leyland Ltd | 139 | 163 | Closed (26/04/2018) |
| Source: Company | | , who is to yid it a lid | .07 | 100 | 2.3334 (20, 54, 2010) |



Exhibit 11: Historical Angel Top Picks/Fundamental Calls

| Date Added | Top Picks/Fundamental | Stocks | Reco Price | Target/Revised Price | Current Status |
|------------|-----------------------|-------------------------|------------|----------------------|---------------------|
| 16-12-2019 | Fundamental | Greenply Industries | 160 | | Closed(16/12/2019) |
| 31-05-2018 | Fundamental | Greenply Industries | 256 | 364 | Open |
| 03-03-2018 | Fundamental | Greenply Industries | 340 | 395 | Open |
| 16-04-2020 | Fundamental | Safari Industries | 402 | | Closed(16/04/2020) |
| 30-03-2020 | Fundamental | Safari Industries | 392 | 492 | Hold |
| 24-03-2020 | Top Picks | Safari Industries | 328 | 492 | Open |
| 43816 | Top Picks | Safari Industries | 623 | 807 | Open |
| 27-08-2018 | Top Picks | Safari Industries | 974 | 1,071 | Open |
| 14-08-2018 | Top Picks | Safari Industries | 868 | 1,000 | Open |
| 07-08-2018 | Top Picks | Safari Industries | 788 | 870 | Open |
| 16-07-2018 | Top Picks | Safari Industries | 693 | 800 | Open |
| 16-04-2018 | Top Picks | Safari Industries | 651 | 750 | Open |
| 21-02-2018 | Top Picks | Safari Industries | 532 | 650 | Open |
| 31-05-2018 | Top Picks | HSIL Ltd | 348 | | Closed (31/05/2018) |
| 16-02-2018 | Top Picks | HSIL Ltd | 433 | 510 | Open |
| 04-11-2019 | Fundamental | Elantas Beck India Ltd. | 2500 | | Closed(04/11/2019) |
| 07-02-2018 | Fundamental | Elantas Beck India Ltd. | 2155 | 2500 | Open |
| 17-08-2020 | Top Picks | ICICI Bank | 359 | | Closed(17/08/2020) |
| 01-06-2020 | Top Picks | ICICI Bank | 342 | 410 | Open |
| 05-05-2020 | Fundamental | ICICI Bank | 340 | | Closed(05/05/2020) |
| 01-04-2020 | Fundamental | ICICI Bank | 311 | 440 | Hold |
| 02-03-2020 | Top Picks | ICICI Bank | 497 | 590 | Open |
| 27-01-2020 | Fundamental | ICICI Bank | 536 | 590 | Hold |
| 09-12-2019 | Top Picks | ICICI Bank | 526 | 590 | Open |
| 29-10-2019 | Top Picks | ICICI Bank | 437 | 532 | Open |
| 25-05-2019 | Top Picks | ICICI Bank | 431 | 490 | Open |
| 15-02-2019 | Top Picks | ICICI Bank | 343 | 460 | Open |
| 30-07-2018 | Top Picks | ICICI Bank | 307 | 411 | Open |
| 01-02-2018 | Top Picks | ICICI Bank | 352 | 416 | Open |
| 06-03-2020 | Fundamental | Aditya Birla Capital | 75 | | Closed(06/03/2020) |
| 06-09-2019 | Fundamental | Aditya Birla Capital | 93 | 118 | Open |
| 09-08-2019 | Top Picks | Aditya Birla Capital | 89 | 118 | Open |
| 04-06-2019 | Top Picks | Aditya Birla Capital | 102 | 130 | Open |
| 01-02-2018 | Top Picks | Aditya Birla Capital | 167 | 218 | Open |
| 25-06-2020 | Fundamental | CCL Products | 242 | | Closed (25/06/2020) |
| 04-01-2018 | Fundamental | CCL Products | 278 | 360 | Open |
| 03-01-2018 | Fundamental | Nilkamal Ltd | 1,449 | | Closed (29/01/2020) |
| 03-01-2018 | Fundamental | Nilkamal Ltd | 1880 | 2178 | Open |
| 01-01-2018 | Fundamental | Capital First Ltd | 693 | 850 | Closed (15/01/2018) |
| 30-12-2017 | Fundamental | Shreyans Industries Ltd | 205 | 247 | Closed |
| 09-05-2018 | Fundamental | Prism Cement Ltd | | 160 | Closed (09/05/2018) |
| 21-12-2017 | Fundamental | Prism Cement Ltd | 118 | 131 | |
| 18-12-2017 | Fundamental | Menon Bearings Limited | 92 | 114 | Closed (17/01/2018) |
| 14-12-2017 | Top Picks | Ruchira Papers Ltd. | 188 | 244 | Closed (09/02/2018) |
| 17-05-2018 | Top Picks | Century Plyboards India | 280 | | Closed(17/05/2018) |
| 28-11-2017 | Top Picks | Century Plyboards India | 317 | 400 | Open |
| 19-12-2017 | Top Picks | LT Foods | 85 | | Closed(18/06/2018) |
| 06-11-2017 | Top Picks | LT Foods | 74 | 96 | |



Exhibit 12: Historical Angel Top Picks/Fundamental Calls

| Current Status | Target/Revised Price | Reco Price | Stocks | Top Picks/Fundamental | Date Added |
|---------------------|----------------------|------------|----------------------------|-----------------------|------------|
| Closed (01/12/2017) | 1277 | 1111 | Endurance Technologies Ltd | Fundamental | 16-10-2017 |
| Closed (30/01/2020) | | 154 | GIC Housing | Fundamental | 30-01-2020 |
| Hold | | 252 | GIC Housing | Fundamental | 06-06-2019 |
| Open | 655 | 533 | GIC Housing | Top Picks | 11-09-2017 |
| Closed (28/01/2020) | | 29 | Music Broadcast Limited | Fundamental | 28-01-2020 |
| Hold | | 58 | Music Broadcast Limited | Fundamental | 06-06-2019 |
| Open | 475 | 404 | Music Broadcast Limited | Top Picks | 10-10-2017 |
| Open | 434 | 368 | Music Broadcast Limited | Top Picks | 20-07-2017 |
| Open | 133 | 105 | L&T Finance Holdings Ltd | Top Picksl | 13-01-2020 |
| Closed (30/6/2020) | | 65.5 | L&T Finance Holdings Ltd | Fundamental | 30-06-2020 |
| Open | 210 | 171 | L&T Finance Holdings Ltd | Fundamental | 03-05-2018 |
| Closed (28/8/2017) | 179 | 149 | L&T Finance Holdings Ltd | Fundamental | 07-07-2017 |
| Closed (1/3/2018) | 564 | 478 | Syngene International | Fundamental | 06-07-2017 |
| Closed(28/01/2020) | | 7,065 | Maruti | Top Picks | 28-01-2020 |
| Open | 7,783 | 5558 | Maruti | Top Picks | 30-07-2019 |
| Open | 8,552 | 6705 | Maruti | Top Picks | 29-10-2018 |
| Open | 10820 | 9315 | Maruti | Top Picks | 27-07-2017 |
| Closed (12/03/2018) | 100 | 127 | Karur Vysya Bank | Top Picks | 05-06-2017 |
| Closed (16/04/2020) | | 279 | KEI Industries | Fundamental | 16-04-2020 |
| Hold | 400 | 295 | KEI Industries | Fundamental | 06-04-2020 |
| Open | 400 | 257 | KEI Industries | Top Picks | 19-03-2020 |
| Open | 658 | 517 | KEI Industries | Top Picks | 21-01-2020 |
| Hold | | 542 | KEI Industries | Fundamental | 13-11-2019 |
| Open | 556 | 464 | KEI Industries | Top Picks | 07-08-2019 |
| Open | 486 | 349 | KEI Industries | Top Picks | 12-02-2019 |
| Open | 589 | 481 | KEI Industries | Top Picks | 23-05-2018 |
| Open | 508 | 433 | KEI Industries | Top Picks | 21-05-2018 |
| Open | 486 | 400 | KEI Industries | Top Picks | 25-01-2018 |
| Open | 207 | 167 | KEI Industries | Top Picks | 04-01-2017 |
| Closed (27/05/2020) | | 2,425 | Alkem Lab. | Top Picks | 27-05-2020 |
| Open | 3,300 | 2,687 | Alkem Lab. | Top Picks | 17-04-2020 |
| Closed (31/05/2018) | | 1978 | Alkem Lab | Top Picks | 31-05-2018 |
| Open | 2441 | 1700 | Alkem Lab | Top Picks | 01-12-2016 |
| Closed (18/02/2018) | 534 | 267 | Asian Granito | Top Picks | 17-10-2016 |
| Closed (17/05/2018) | | 460 | TV Today Network | Top Picks | 17-05-2018 |
| Open | 603 | 297 | TV Today Network | Top Picks | 04-08-2016 |
| Closed(30/01/2019) | | 162 | DHFL | Fundamental | 30-01-2019 |
| Open | 720 | 189 | DHFL | Top Picks | 05-04-2016 |
| Closed(25/06/2018) | | 207 | Navkar Corporation | Top Picks | 25-06-2018 |
| Open | 265 | 207 | Navkar Corporation | Top Picks | 05-01-2016 |
| Closed(09/12/2019) | | 813 | Blue Star | Top Picks | 09-12-2019 |
| Open | 867 | 357 | Blue Star | Top Picks | 08-12-2015 |
| Closed(28/01/2020) | | 229 | Siyaram Silk Mills | Fundamental | 29-01-2020 |
| Hold | | 337 | Siyaram Silk Mills | Fundamental | 06-06-2019 |
| Open | 851 | 186 | Siyaram Silk Mills | Top Picks | 30-10-2015 |



Research Team Tel: 022 - 39357800 E-mail: research@angelbroking.com Website: www.angelbroking.com

DISCLAIMER:

Angel Broking Limited (hereinafter referred to as "Angel") is a registered Member of National Stock Exchange of India Limited, Bombay Stock Exchange Limited, Metropolitan Stock Exchange Limited, Multi Commodity Exchange of India Ltd and National Commodity & Derivatives Exchange Ltd It is also registered as a Depository Participant with CDSL and Portfolio Manager and Investment Adviser with SEBI. It also has registration with AMFI as a Mutual Fund Distributor. Angel Broking Limited is a registered entity with SEBI for Research Analyst in terms of SEBI (Research Analyst) Regulations, 2014 vide registration number INH000000164. Angel or its associates has not been debarred/ suspended by SEBI or any other regulatory authority for accessing /dealing in securities Market. Angel or its associates/analyst has not received any compensation / managed or co-managed public offering of securities of the company covered by Analyst during the past twelve months.

This document is solely for the personal information of the recipient, and must not be singularly used as the basis of any investment decision. Nothing in this document should be construed as investment or financial advice. Each recipient of this document should make such investigations as they deem necessary to arrive at an independent evaluation of an investment in the securities of the companies referred to in this document (including the merits and risks involved), and should consult their own advisors to determine the merits and risks of such an investment.

Reports based on technical and derivative analysis center on studying charts of a stock's price movement, outstanding positions and trading volume, as opposed to focusing on a company's fundamentals and, as such, may not match with a report on a company's fundamentals. Investors are advised to refer the Fundamental and Technical Research Reports available on our website to evaluate the contrary view, if any

The information in this document has been printed on the basis of publicly available information, internal data and other reliable sources believed to be true, but we do not represent that it is accurate or complete and it should not be relied on as such, as this document is for general guidance only. Angel Broking Limited or any of its affiliates/ group companies shall not be in any way responsible for any loss or damage that may arise to any person from any inadvertent error in the information contained in this report. Angel Broking Limited has not independently verified all the information contained within this document. Accordingly, we cannot testify, nor make any representation or warranty, express or implied, to the accuracy, contents or data contained within this document. While Angel Broking Limited endeavors to update on a reasonable basis the information discussed in this material, there may be regulatory, compliance, or other reasons that prevent us from doing so.

This document is being supplied to you solely for your information, and its contents, information or data may not be reproduced, redistributed or passed on, directly or indirectly.

Neither Angel Broking Limited, nor its directors, employees or affiliates shall be liable for any loss or damage that may arise from or in connection with the use of this information.