October 16, 2020

Market Cues

Indian markets are likely to open positive tracking global indices and SGX Nifty.

US Stocks after moving sharply lower in early trading, stocks showed a significant recovery attempt over the course of the session on Thursday. The major averages climbed well off their worst levels of the day but still ended the day in negative territory. The Dow and the Nasdaq closed down by 0.1 percent and 0.5 per cent to 28,494 and 11,713 respectively.

UK stocks closed sharply lower on Thursday as investors pressed sales across the board amid fading hopes of a U.S. stimulus before the presidential election, and fresh lockdown restrictions across Europe due to spikes in cornavirus infections. The benchmark FTSE 100 closed down by 1.7 per cent to 5,832.

Indian shares ended deep in the red on Thursday, tracking weak global cues amid uncertainty over U.S. fiscal stimulus and renewed restrictions in European countries to stem the possible second wave of coronavirus infections. The benchmark S&P BSE Sensex fell by 2.6 percent to 39,728.

News Analysis

Modi govt's enhanced market borrowing plan may roil the bond market

Detailed analysis on Pg2

Investor's Ready Reckoner

Key Domestic & Global Indicators

Stock Watch: Latest investment recommendations on 150+ stocks

Refer Pg7 onwards

Top Picks

| Company | Sector | Rating | CMP (₹) | Target (₹) | Upside (%) |
|--------------------|---------|------------|------------|---------------|---------------|
| Persistent Systems | Others | Виу | 1,291 | 1,531 | 18.6 |
| IDFC First Bank | Bank | Accumulate | 30 | 36 | 19.8 |
| Hind. Aeronautics | Defence | Виу | 746 | 1,125 | 50.8 |
| Endurance Tech | Others | Buy | 1,103 | 1,297 | 17.6 |

More Top Picks on Pg3

| Domestic Indices | Chg (%) | (Pts) | (Close) |
|------------------|---------|-------|---------|
| BSE Sensex | -2.6 | -1066 | 39,728 |
| Nifty | -2.4 | -291 | 11,680 |
| Mid Cap | -1.7 | -257 | 14,468 |
| Small Cap | -1.4 | -216 | 14,643 |
| Bankex | -3.3 | -895 | 26,169 |

Powered By

\lambda Angel Broking

Service Truly Personalized

| Global Indices | Chg (%) | (Pts) | (Close) |
|----------------|---------|-------|---------|
| Dow Jones | -0.1 | -20 | 28,494 |
| Nasdaq | -0.5 | -55 | 11,713 |
| FTSE | -1.7 | -103 | 5,832 |
| Nikkei | -0.5 | -119 | 23,507 |
| Hang Seng | -2.1 | -509 | 24,158 |
| Shanghai Com | -0.3 | -8 | 3,332 |

| Advances / Declines | BSE | NSE |
|---------------------|-------|-------|
| Advances | 796 | 482 |
| Declines | 1,843 | 1,422 |
| Unchanged | 151 | 87 |

| Volumes (₹ Cr) | |
|----------------|--------|
| BSE | 3,865 |
| NSE | 54,927 |

| Net Inflows (₹ Cr) | Net | Mtd | Ytd |
|--------------------|--------|--------|--------|
| FII | 1,020 | 4,284 | 30,924 |
| *MFs | -1,106 | -3,242 | 5,061 |

| Top Gainers | Price (₹) | Chg (%) |
|-------------|-----------|---------|
| JUSTDIAL | 467 | 14.3 |
| GNFC | 192 | 3.9 |
| PETRONET | 218 | 3.8 |
| TATAMETALI | 524 | 3.6 |
| GSPL | 184 | 2.9 |

| Top Losers | Price (₹) | Chg (%) |
|--------------------|-----------|---------|
| MINDTREE | 1428 | -8.1 |
| DISHTV | 12 | -6.2 |
| PERSISTENT | 1291 | -5.7 |
| ADVENZYMES | 329 | -5.6 |
| BANDHANBNK | 303.7 | -5.3 |
| As an Oct 15, 2020 | | |

As on Oct 15, 2020



Modi govt's enhanced market borrowing plan may roil the bond market

Powered By

Indian Prime Minister Narendra Modi's government expanded its market borrowing plan for a second time this year to an unprecedented 13 trillion rupees (\$177 billion), a move that's likely to roil the nation's bond market.

The government will sell 4.88 trillion rupees of bonds in rest of the financial year, up from its earlier target of 4.34 trillion rupees for October to March set just two weeks ago, the Reserve Bank of India said in a statement. The increase is due to additional borrowing needed to compensate states for meeting the shortfall in goods and services tax collection.

The pandemic has ravaged revenues of both the federal and state governments and pushed the economy toward the worst contraction on record. Higher bond sales may hurt yields that have been hovering around the lowest in more than a month after Reserve Bank of India Governor Shaktikanta Das announced a raft of measures last week, aimed at easing the supply pressures. The government which was scheduled to wrap up borrowing by end of January will now extend it to mid-March, according to the new calendar. The extra borrowing of 1.1 trillion rupees will be split equally between 3- and 5-year bonds. The yield on the benchmark 10-year bonds has been steady at 5.90% for the last three days after declining by 12 basis points since Friday when the RBI announced measures including doubling the size of open-market bond operations.

Economic and Political News

- Modi govt's enhanced market borrowing plan may roil the bond market
- Focusing on protecting people, healthcare top priority for India: IMF
- PM Narendra Modi calls for scaling up of Covid-19 testing, sero surveys

Corporate News

- BPCL to cut dependence on Middle East LPG, seek bids from global suppliers
- RIL's retail arm receives Rs 5,550 crore from private equity firm KKR
- IIT company Persistent Systems to acquire Palo Alto-based Capiot
- Cost savings on other fronts to offset rise in operational expenses: PVR

Quarterly Bloomberg Brokers Consensus Estimate

HCL Technoloogies Ltd – Oct 16, 2020

| Particulars (₹ cr) | 2QFY21E | 2QFY20 | у-о-у (%) | 1QFY21 | q-o-q (%) |
|--------------------|---------|--------|-----------|--------|-----------|
| Sales | 18,375 | 17,527 | 4.8 | 17,842 | 3.0 |
| EBIDTA | 3,608 | 4,259 | -15.3 | 4,757 | -24.2 |
| % | 19.6 | 24.3 | | 26.7 | |
| PAT | 2,988 | 2,711 | 10.2 | 2,931 | 1.9 |

Federal Bank Ltd – Oct 16, 2020

| Particulars (₹ cr) | 2QFY21E | 2QFY20 | у-о-у (%) | 1QFY21 | q-o-q (%) |
|--------------------|---------|--------|-----------|--------|-----------|
| PAT | 335 | 417 | -19.7 | 401 | -16.5 |

Market Outlook

October 16, 2020



Top Picks

| Company | Market Cap (₹ Cr) | CMP (₹) | Target (₹) | Upside (%) | Rationale |
|---------------------------------|----------------------|------------|---------------|---------------|---|
| Reliance Ind. | 1,453,813 | 2,206 | 2,543 | 15.3 | Reliance Industries Ltd. (RIL) is India's largest company with a dominant presence in Refining, Petrochemicals, Telecom and Retail businesses. Telecom business to witness robust growth over next few years due to tariff hikes and shift of subscribers from Vodafone Idea to other telecom players. |
| Swaraj Engine | 1,732 | 1,427 | 1,891 | 32.5 | Swaraj Engines is engaged in the business of manufacturing diesel engines and hi-tech engine components. Diesel Engines are specifically designed for tractor application. Going forward, we expect recovery in the tractor industry (due to robust Rabi crop production, hike in MSP & the forecast of a normal monsoon) will benefit players like Swaraj Engines. |
| IDFC First Bank | 17,045 | 30 | 36 | 19.8 | We believe efforts to built liability franchise, fresh capital infusion and provision taken on wholesale book will help to tide over this difficult time. The IDFC First Bank is trading (0.7 x FY22ABV) at a significant discount to historical average valuations. |
| Endurance Tech. | 15,515 | 1,103 | 1,297 | 17.6 | Post Covid19, evolving consumer preference for lower ticket priced means of private transport amid pressurized incomes & awareness around social distancing are expected to act as tailwinds for domestic 2-Ws in India, 4-Ws across developed nations. |
| Persistent Systems | 9,867 | 1,291 | 1,531 | 18.6 | Company has won a large deal during the quarter which will ramp up over the next few quarters. We expect the company to post revenue/EBITDA/PAT growth of 11.6%/21.4%/19.7% between FY20- FY22 given negligible impact of Covid-19 on FY21 numbers strong deal wins, ramp up of existing projects along with margins expansion. |
| Zensar Technologies | 4,159 | 185 | 238 | 29.0 | Company was adversely impacted in FY2020 due to ramp down in the retail and consumer group segment. However Company has won deals worth USD 150mn during the quarter and management has said that the deal pipeline is very strong at USD 1.5bn as compared to USD 1.0bn a quarter ago. We expect the company to post revenue/EBITDA/PAT growth of 4.5%/17.8%/19.7% between FY20-FY22 given that the worst is over for the company in terms of client ramp downs. |
| JK Lakshmi Cement | 3,185 | 271 | 328 | 21.2 | JK Lakshmi is predominantly a north India cement company with capacity of 13.3 Mn Mt. Currently, north India is favorable location for the cement industry as it is consolidated to a large extent as well as demand and supply outlook is better compared to other locations. It is also trading at a significant discount compared to other north based cement companies |
| Cholamandalam Inv & Fin Comp | 19,430 | 237 | 290 | 22.3 | The Cholaman.Inv.&Fn has diversified product mix which helps them to capture growth in tractor and 2 W segment. Adequate capital adequacy (20%+) and declined trend in Cost of fund and strong parentage provide comfort. |

October 16, 2020



Continued....

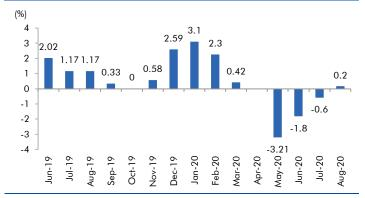
| Company | Market Cap (₹ Cr) | CMP (₹) | Target (₹) | Upside (%) | Rationale |
|-----------------------|----------------------|------------|---------------|---------------|---|
| Hawkins Cooker | 2,696 | 5,097 | 5,992 | 17.6 | Gaining market share with peer, strong demand post Covid-19 and increase in penetration of cooking gas to drive higher growth. |
| VIP Industries | 4,053 | 287 | 375 | 30.8 | Market leader (~50%+ share) with strong brand and wide distribution network. Recent correction provides investment opportunity in high quality stock from long term perspective |
| Metropolis Healthcare | 9,760 | 1,916 | 2,360 | 23.1 | We are positive on the company given expected long term growth rates of ~15% CAGR. Stable margins profile and moderating competitive intensity |
| Inox Leisure | 2,812 | 273 | 350 | 28.0 | Share prices have corrected more than 40% as all theatres are closed down due to covid-19 issue. Although, long term fundamentals are intact. Covid-19 can lead to further consolidation in the industry |
| Hind. Aeronautics | 24,940 | 746 | 1,125 | 50.8 | HAL is one of the premier defense PSU in India along with BRL and has over the years showcased research. Currently the company has an order backlog of ~Rs. 52,000 cr which is expected increase substantially over the next few years as the company is likely to get many new orders. |

Macro watch



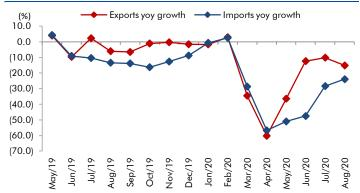
Source: CSO, Angel Research



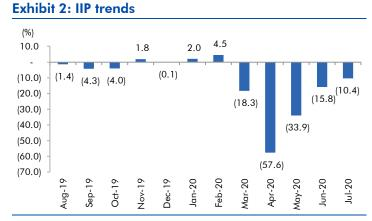


Source: MOSPI, Angel Research

Exhibit 5: Exports and imports growth trends



Source: Bloomberg, Angel Research As of 05 Oct, 2020



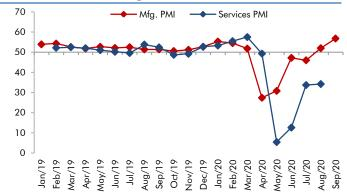
Powered By

Source: MOSPI, Angel Research

Angel Broking

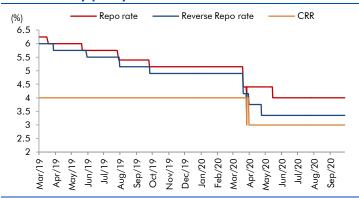
Service Truly Personalized

Exhibit 4: Manufacturing and services PMI



Source: Market, Angel Research; Note: Level above 50 indicates expansion

Exhibit 6: Key policy rates



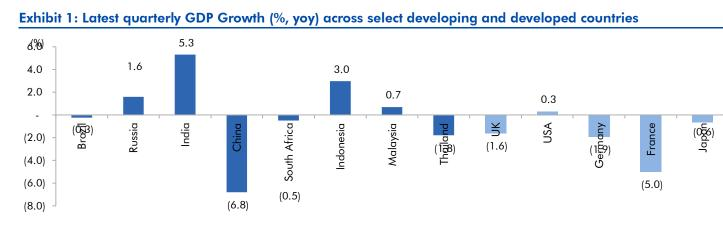
Source: RBI, Angel Research

Global watch

🚵 Angel Broking

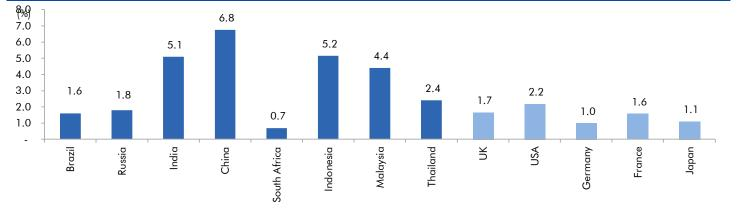
Service Truly Personalized

Powered By



Source: Bloomberg, Angel Research As of 05 Oct, 2020

Exhibit 2: 2017 GDP Growth projection by IMF (%, yoy) across select developing and developed countries



Source: IMF, Angel Research As of 05 Oct, 2020

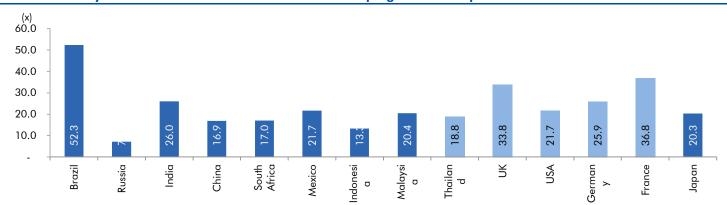


Exhibit 3: One year forward P-E ratio across select developing and developed countries

Source: IMF, Angel Research As of 05 Oct, 2020

Exhibit 4: Relative performance of indices across globe

| | | | | Return | ns (%) |
|--------------|--------------------|---------------|------|--------|--------|
| Country | Name of index | Closing price | 1M | 3M | 1YR |
| Brazil | Bovespa | 94603 | -7.4 | -4.4 | -9.1 |
| Russia | Micex | 2901 | -2.5 | 2.4 | 7.1 |
| India | Nifty | 11416 | -1.0 | 6.1 | 0.9 |
| China | Shanghai Composite | 3218 | -5.5 | -3.4 | 10.5 |
| South Africa | Тор 40 | 50159 | -3.6 | -5.2 | 1.2 |
| Mexico | Mexbol | 36626 | -1.4 | -3.3 | -15.6 |
| Indonesia | LQ45 | 761 | -9.7 | -1.8 | -19.1 |
| Malaysia | KLCI | 1496 | -1.3 | -2.6 | -3.9 |
| Thailand | SET 50 | 788 | -6.6 | -13.6 | -26.5 |
| USA | Dow Jones | 27963 | -2.4 | 6.4 | 5.2 |
| UK | FTSE | 5877 | 0.3 | -6.5 | -20.1 |
| Japan | Nikkei | 23184 | -0.3 | 2.1 | 6.5 |
| Germany | DAX | 12748 | -1.5 | 0.1 | 4.0 |
| France | CAC | 4830 | -2.2 | -4.2 | -13.7 |

Angel Broking® Service Truly Personalized

Source: Bloomberg, Angel Research As of 05 Oct, 2020

Angel Broking[®] Service Truly Personalized



Exhibit 7: Historical Angel Top Picks/Fundamental Calls

| Current Status | Target/Revised Price | Reco Price | Stocks | Top Picks/Fundamental | Date Added |
|--------------------|----------------------|------------|--------------------------|-----------------------|------------|
| Open | 1,125 | 926 | Hind. Aeronautics | Top Picks | 03-09-2020 |
| Closed(28/09/2020) | | 143 | Chalet Hotel | Top Picks | 28-09-2020 |
| Open | 200 | 165 | Chalet Hotel | Top Picks | 28-08-2020 |
| Open | 2,360 | 1,950 | Metropolis Healthcare | Top Picks | 06-10-2020 |
| Open | 2,156 | 1,832 | Metropolis Healthcare | Top Picks | 28-08-2020 |
| Open | 350 | 304 | Inox Leisure | Top Picks | 28-08-2020 |
| Open | 5,992 | 5,211 | Hawkins Cooker | Top Picks | 17-09-2020 |
| Open | 5,682 | 4,918 | Hawkins Cooker | Top Picks | 27-08-2020 |
| Open | 375 | 325 | VIP Industries | Top Picks | 17-09-2020 |
| Open | 348 | 303 | VIP Industries | Top Picks | 27-08-2020 |
| Open | 328 | 287 | JK Lakshmi Cement | Top Picks | 24-08-2020 |
| Open | 290 | 257 | amandalam Inv & Fin Comp | Top PicksChol | 03-10-2020 |
| Open | 280 | 232 | amandalam Inv & Fin Comp | Top PicksChol | 24-08-2020 |
| Open | 1,149 | 1,040 | Persistent Systems | Top Picks | 24-08-2020 |
| Closed(02/09/2020) | | 921 | Alembic Pharma | Top Picks | 02-09-2020 |
| Open | 1,400 | 1,017 | Alembic Pharma | Top Picks | 04-08-2020 |
| Open | 1,531 | 1,270 | Persistent Systems | Top Picks | 28-09-2020 |
| Open | 1,276 | 1,090 | Persistent Systems | Top Picks | 25-08-2020 |
| Open | 1,085 | 885 | Persistent Systems | Top Picks | 29-07-2020 |
| Open | 234 | 194 | Zensar Technologies | Top Picks | 17-09-2020 |
| Open | 204 | 155 | Zensar Technologies | Top Picks | 29-07-2020 |
| Open | 1,891 | 1,645 | Swaraj Engines | Top Picks | 24-08-2020 |
| Open | 1,665 | 1290 | Swaraj Engines | Top Picks | 08-06-2020 |
| Open | 1,297 | 1,039 | Endurance Tech | Top Picks | 24-08-2020 |
| Open | 1015 | 838 | Endurance Tech | Top Picks | 08-06-2020 |
| Open | 32 | 25.6 | IDFC First Bank | Top Picks | 08-06-2020 |
| Closed(14/07/2020) | | 423 | Axis Bank | Top Picks | 14-07-2020 |
| Open | 500 | 424 | Axis Bank | Top Picks | 03-06-2020 |
| Closed(21/07/2020) | | 3,255 | Bajaj Finance | Top Picks | 21-07-2020 |
| Open | 3,550 | 3,027 | Bajaj Finance | Top Picks | 24-06-2020 |
| Open | 3,000 | 2,455 | Bajaj Finance | Top Picks | 03-06-2020 |
| Closed(03/08/2020) | | 1,110 | Escorts Ltd | Top Picks | 03-08-2020 |
| Open | 1,150 | 970 | Escorts Ltd | Top Picks | 01-06-2020 |
| Closed(14/08/2020 | | 1,813 | HDFC Ltd | Top Picks | 14-08-2020 |
| Open | 1,950 | 1,756 | HDFC Ltd | Top Picks | 01-06-2020 |
| Closed(20/08/2020) | | 4,483 | Dr. Reddy Lab | Top Picks | 20-08-2020 |
| Open | 5,000 | 4,516 | Dr. Reddy Lab | Top Picks | 30-06-2020 |
| Open | | 3,877 | Dr. Reddy Lab | Top Picks | 28-05-2020 |
| Closed(27/05/2020) | | 573 | Dhanuka Agritech | Top Picks | 27-05-2020 |
| Open | 589 | 482 | Dhanuka Agritech | Top Picks | 16-05-2020 |
| Open | 520 | 438 | Dhanuka Agritech | Top Picks | 07-05-2020 |
| Closed(31/08/2020) | | 1,916 | PI Industries | Top Picks | 31-08-2020 |
| Open | 2,416 | 1,947 | PI Industries | Top Picks | 07-08-2020 |
| Open | 2,087 | 1,507 | PI Industries | Top Picks | 24-04-2020 |
| Closed(13/08/2020) | • | 1,751 | Galaxy Surfactants | Top Picks | 13-08-2020 |
| Open | 1,800 | 1,576 | Galaxy Surfactants | Top Picks | 07-07-2020 |
| | | | • | · · | |
| Open | 1,750 | 1,600 | Galaxy Surfactants | Top Picks | 03-07-2020 |

| Market Outlook October 16, 2020 | | | | Broking [®] | Powered By |
|------------------------------------|------------|------------------|-------|----------------------|-----------------------|
| | | | | | |
| 13-08-2020 | Top Picks | Aarti Industries | 1,012 | | Closed(13/08/2020) |
| 05-07-2020 | Top Picks | Aarti Industries | 926 | 1,165 | Open |
| 29-04-2020 | Top Picks | Aarti Industries | 1,111 | 1,284 | Open |
| 27-04-2020 | Top Picks | Aarti Industries | 1,018 | 1,164 | Open |
| 24-04-2020 | Top Picks | Aarti Industries | 929 | 1,084 | Open |
| 11-09-2020 | Top Picks | Reliance Ind. | 2,319 | 2,543 | Open |
| 11-07-2020 | Top Picks | Reliance Ind. | 1,878 | 2,277 | Open |
| 22-06-2020 | Top Picks | Reliance Ind. | 1,747 | 1,937 | Open |
| 20-05-2020 | Top Picks | Reliance Ind. | 1,441 | 1,748 | Open |
| 28-04-2020 | Top Picks | Reliance Ind. | 1,430 | 1,626 | Open |
| 24-04-2020 | Top Picks | Reliance Ind. | 1,372 | 1,520 | Open |
| 17-04-2020 | Top Picks | Reliance Ind. | 1,205 | 1,412 | Open |
| 14-09-2020 | Top Picks | Britannia Ind. | 3,786 | | Closed(14/09/2020) |
| 28-04-2020 | Top Picks | Britannia Ind. | 3,194 | 3,550 | Open |
| 16-04-2020 | Top Picks | Britannia Ind. | 2,832 | 3,320 | Open |
| 06-05-2020 | Top Picks | Dabur India | 450 | | Closed(06/05/2020) |
| 16-04-2020 | Top Picks | Dabur India | 501 | 570 | Open |
| 08-06-2020 | Top Picks | Infosys | 708 | | Closed on(08/06/2020) |
| 16-04-2020 | Top Picks | Infosys | 625 | 841 | Open |
| 13-08-2020 | Top Picks | L&T Infotech | 2,504 | | Closed(13/08/2020) |
| 22-07-2020 | Top Picks | L&T Infotech | 2,338 | 2,611 | Open |
| 08-07-2020 Fu | undamental | L&T Infotech | 2,054 | | Open |
| 26-05-2020 | Top Picks | L&T Infotech | 1,787 | 2,038 | Open |
| 16-04-2020 | Top Picks | L&T Infotech | 1,493 | 1,803 | Open |
| 09-04-2020 | Top Picks | Dr.Lal Path Labs | 1,462 | | Closed(09/04/2020) |
| 06-04-2020 | Top Picks | Dr.Lal Path Labs | 1,384 | 1,768 | Open |
| 12-08-2020 | Top Picks | Ipca Labs | 2,037 | | Closed(12/08/2020) |
| 04-08-2020 | Top Picks | Ipca Labs | 1,987 | 2,400 | Open |
| 06-04-2020 | Top Picks | Ipca Labs | 1,332 | 1,900 | Open |
| 24-08-2020 | Top Picks | Bharti Airtel | 520 | | Closed(24/08/2020) |
| 05-07-2020 | Top Picks | Bharti Airtel | 581 | 672 | Open |
| 12-05-2020 | Top Picks | Bharti Airtel | 560 | 629 | Open |
| 16-04-2020 | Top Picks | Bharti Airtel | 510 | 594 | Open |
| 09-04-2020 | Top Picks | Bharti Airtel | 462 | 543 | Open |
| 06-04-2020 | Top Picks | Bharti Airtel | 421 | 492 | Open |

Source: Company, Angel Research

Exhibit 8: Historical Angel Top Picks/Fundamental Calls

| Date Added | Top Picks/Fundamental | Stocks | Reco Price | Target/Revised Price | Current Status |
|------------|-----------------------|--------------------|------------|----------------------|-----------------------|
| 08-06-2020 | Top Picks | P&G Hygiene | 10150 | | Closed on(08/06/2020) |
| 16-04-2020 | Top Picks | P&G Hygiene | 11,128 | 12,230 | Open |
| 02-04-2020 | Top Picks | P&G Hygiene | 10,161 | 11,670 | Open |
| 08-06-2020 | Top Picks | Nestle India | 17,160 | | Closed on(08/06/2020) |
| 09-04-2020 | Top Picks | Nestle India | 16,848 | 20,687 | Open |
| 30-03-2020 | Top Picks | Nestle India | 15,091 | 17,355 | Open |
| 08-07-2020 | Top Picks | Hindustan Unilever | 2,185 | | Closed on(08/07/2020 |
| 08-05-2020 | Top Picks | Hindustan Unilever | 2,088 | 2,364 | Open |
| 04-05-2020 | Top Picks | Hindustan Unilever | 2,121 | | Closed on(04/05/2020) |
| 09-04-2020 | Top Picks | Hindustan Unilever | 2,459 | 3,080 | Open |
| 30-03-2020 | Top Picks | Hindustan Unilever | 2,140 | 2,461 | Open |
| 29-07-2020 | Top Picks | Colgate Palmolive | 1,413 | | Closed on(29/07/2020 |

| Market Outlook | | | Angel | Broking | Powered By |
|--------------------------------|-------------|-------------------|-------|--------------------|--------------------|
| October 16, 2020 | | | | Truly Personalized | |
| | | | ¥ | | |
| 28-04-2020 | Top Picks | Colgate Palmolive | 1,556 | 1,772 | Open |
| 09-04-2020 | Top Picks | Colgate Palmolive | 1,341 | 1,680 | Open |
| 06-04-2020 | Top Picks | Colgate Palmolive | 1,241 | 1,450 | Open |
| 30-03-2020 | Top Picks | Colgate Palmolive | 1,152 | 1,325 | Open |
| 13-07-2020 | Top Picks | Avenue Supermart | 2,232 | | Closed(13/07/2020) |
| 09-04-2020 | Top Picks | Avenue Supermart | 2,300 | 2,735 | Open |
| 30-03-2020 | Top Picks | Avenue Supermart | 2,038 | 2,395 | Open |
| 07-05-2020 | Top Picks | Asian Paints | 1,610 | | Closed(07/05/2020) |
| 28-04-2020 | Top Picks | Asian Paints | 1,852 | 2,131 | Open |
| 09-04-2020 | Top Picks | Asian Paints | 1,610 | 1,981 | Open |
| 11-03-2020 | Top Picks | Asian Paints | 1,864 | 2,118 | Open |
| 21-04-2020 | Fundamental | Ultratech Cement | 3,409 | | Closed(21/04/2020) |
| 30-03-2020 | Fundamental | Ultratech Cement | 3,148 | 5,373 | Hold |
| 30-10-2019 | Top Picks | Ultratech Cement | 4,481 | 5,373 | Open |
| 28-07-2020 | Top Picks | Larsen Toubro | 914 | | Closed(28/07/2020) |
| 01-06-2020 | Top Picks | Larsen Toubro | 951 | 1,093 | Open |
| 25-02-2020 | Top Picks | Larsen Toubro | 1,250 | | Closed(25/02/2020) |
| 29-10-2019 | Top Picks | Larsen Toubro | 1,365 | 1,689 | Open |
| 22-05-2020 | Top Picks | Hawkins Cooker | 4,235 | | Closed(22/05/2020) |
| 06-04-2020 | Top Picks | Hawkins Cooker | 3,860 | 5,500 | Open |
| 28-01-2020 | Top Picks | Hawkins Cooker | 4,332 | 4,732 | Open |
| 13-01-2020 | Top Picks | Hawkins Cooker | 3,591 | 4,353 | Open |
| 24-04-2020 | Fundamental | Inox Wind | 27 | | Closed(24/04/2020) |
| 06-06-2019 | Fundamental | Inox Wind | 55 | | Hold |
| 10-08-2018 | Top Picks | Inox Wind | 107 | 127 | Open |
| 08-11-2019 | Top Picks | TTK Prestige | 6075 | | Closed(08/11/2019) |
| 30-11-2018 | Top Picks | TTK Prestige | 7,206 | 8,200 | Open |
| 09-08-2018 | Top Picks | TTK Prestige | 6,206 | 7,500 | Open |
| 07-10-2019 | Fundamental | Aurobindo Pharma | 460 | | Closed(07/10/2019) |
| 26-09-2019 | Fundamental | Aurobindo Pharma | 610 | | Hold |
| 07-09-2019 | Top Picks | Aurobindo Pharma | 759 | 870 | Open |
| 06-07-2018 | Top Picks | Aurobindo Pharma | 603 | 780 | Open |
| Source: Company Angel Research | | | | | |

Source: Company, Angel Research

Exhibit 9: Historical Angel Top Picks/Fundamental Calls

| Date Added | Top Picks/Fundamental | Stocks | Reco Price | Target/Revised Price | Current Status |
|------------|-----------------------|----------------------|------------|----------------------|--------------------|
| 15-04-2020 | Top Picks | RBL Bank | 121 | | Closed(15/04/2020) |
| 11-03-2020 | Top Picks | RBL Bank | 227 | | Hold |
| 31-10-2019 | Top Picks | RBL Bank | 312 | 410 | Open |
| 22-07-2019 | Top Picks | RBL Bank | 500 | 650 | Open |
| 04-04-2019 | Top Picks | RBL Bank | 649 | 775 | Open |
| 30-08-2018 | Top Picks | RBL Bank | 626 | 690 | Open |
| 06-07-2018 | Top Picks | RBL Bank | 565 | 670 | Open |
| 02-12-2019 | Fundamental | Yes Bank | 64 | | Closed(02/12/2019) |
| 18-07-2019 | Fundamental | Yes Bank | 98 | | Hold |
| 30-04-2019 | Fundamental | Yes Bank | 168 | | Hold |
| 25-01-2019 | Top Picks | Yes Bank | 214 | 280 | Open |
| 27-07-2019 | Top Picks | Yes Bank | 370 | 435 | Open |
| 06-07-2018 | Top Picks | Yes Bank | 348 | 418 | Open |
| 05-10-2019 | Fundamental | Jindal Steel & Power | 224 | | Closed(02/12/2019) |
| 05-10-2019 | Fundamental | Jindal Steel & Power | 94 | | Hold |

Market Outlook October 16, 2020 Powered By Service Truly Personalized Powered By Service Truly Personalized 24-05-2019 Top Picks Jindal Steel & Power 152 250 Open 07-02-2019 Top Picks Jindal Steel & Power 135 249 Open

| 24-03-2017 | тортіска | JINUUI JIEEL & LOWEL | 152 | 250 | Open |
|------------|---------------|-------------------------------|-------|-------|--------------------|
| 07-02-2019 | Top Picks | Jindal Steel & Power | 135 | 249 | Open |
| 15-11-2018 | Top Picks | Jindal Steel & Power | 175 | 320 | Open |
| 30-06-2018 | Top Picks | Jindal Steel & Power | 222 | 350 | Open |
| 15-04-2020 | Top Picks | Shriram Transport Finance Com | 685 | | Closed(15/04/2020) |
| 11-03-2020 | Top Picks | Shriram Transport Finance Com | 987 | | Hold |
| 05-02-2020 | Top Picks | Shriram Transport Finance Com | 1,047 | 1410 | Open |
| 20-06-2018 | Top Picks | Shriram Transport Finance Com | 1,090 | 1,410 | Open |
| 20-06-2018 | Top Picks | Shriram Transport Finance Com | 1,156 | 1,410 | Open |
| 20-06-2018 | Top Picks | Shriram Transport Finance Com | 1,466 | 1,764 | Open |
| 26-05-2020 | Top Picks | Bata India | 1,265 | | Closed(26/05/2020) |
| 09-04-2020 | Top Picks | Bata India | 1,240 | 1,561 | Open |
| 06-04-2020 | Top Picks | Bata India | 1,190 | 1,650 | Open |
| 12-03-2020 | Top Picks | Bata India | 1,411 | 1,800 | Open |
| 06-02-2020 | Fundamental | Bata India | 1,856 | | Closed(06/02/2020) |
| 03-09-2019 | Fundamental | Bata India | 1,538 | 1,865 | Hold |
| 03-08-2019 | Top Picks | Bata India | 1,310 | 1,525 | Open |
| 13-02-2019 | Top Picks | Bata India | 1,189 | 1,479 | Open |
| 03-11-2018 | Top Picks | Bata India | 1,008 | 1,243 | Open |
| 30-07-2018 | Top Picks | Bata India | 918 | 1,007 | Open |
| 23-07-2018 | Top Picks | Bata India | 842 | 955 | Open |
| 01-07-2018 | Top Picks | Bata India | 862 | 948 | Open |
| 18-06-2018 | Top Picks | Bata India | 779 | 896 | Open |
| 16-04-2020 | Fundamental | Amber Enterprises | 1,116 | | Closed(16/04/2020) |
| 30-03-2020 | Fundamental | Amber Enterprises | 1,221 | 1,830 | Hold |
| 31-01-2020 | Top Picks | Amber Enterprises | 1,540 | 1,830 | Open |
| 09-01-2020 | Fundamental | Amber Enterprises | 1,209 | | Hold |
| 25-09-2019 | Top Picks | Amber Enterprises | 901 | 1100 | Open |
| 16-02-2019 | Top Picks | Amber Enterprises | 637 | 910 | Open |
| 08-08-2018 | Top Picks | Amber Enterprises | 939 | 1135 | Open |
| 14-06-2018 | Top Picks | Amber Enterprises | 1,026 | 1,230 | Open |
| C | and Deers and | | | | |

Source: Company, Angel Research

Exhibit 10: Historical Angel Top Picks/Fundamental Calls

| Date Added | Top Picks/Fundamental | Stocks | Reco Price | Target/Revised Price | Current Status |
|------------|-----------------------|--------------------------|------------|----------------------|--------------------|
| 07-11-2019 | Top Picks | M&M | 580 | | Closed(07/11/2019) |
| 09-08-2019 | Top Picks | M&M | 550 | 724 | Open |
| 15-02-2019 | Top Picks | M&M | 626 | 850 | Open |
| 07-06-2018 | Top Picks | M&M | 918 | 1050 | Open |
| 04-05-2018 | Top Picks | M&M | 860 | 990 | Open |
| 22-01-2020 | Fundamental | HDFC Bank | 1244 | | Closed(22/01/2020) |
| 20-01-2020 | Fundamental | HDFC Bank | 1278 | 1390 | Hold |
| 23-10-2019 | Top Picks | HDFC Bank | 1241 | 1390 | Open |
| 23-07-2019 | Top Picks | HDFC Bank | 2264 | 2620 | Open |
| 22-01-2019 | Top Picks | HDFC Bank | 2145 | 2500 | Open |
| 24-07-2018 | Top Picks | HDFC Bank | 2158 | 2350 | Open |
| 02-05-2018 | Top Picks | HDFC Bank | 1944 | 2315 | Open |
| 04-05-2018 | Top Picks | Matrimony.com Ltd | 573 | 1016 | Closed(17/08/2018) |
| 20-04-2018 | Top Picks | Matrimony.com Ltd | 781 | 984 | Open |
| 31-01-2020 | Top Picks | Parag Milk Foods Limited | 138 | | Closed(31/01/2020) |
| 25-10-2019 | Top Picks | Parag Milk Foods Limited | 149 | 200 | Open |

| Market Outlook | | | Angel | Broking | |
|------------------|-------------|--------------------------|---------|--------------------|---------------------|
| October 16, 2020 | | | Service | Truly Personalized | |
| | | | | | |
| 07-08-2019 | Top Picks | Parag Milk Foods Limited | 190 | 306 | Open |
| 12-02-2019 | Top Picks | Parag Milk Foods Limited | 211 | 359 | Open |
| 06-11-2018 | Top Picks | Parag Milk Foods Limited | 256 | 330 | Open |
| 15-05-2018 | Top Picks | Parag Milk Foods Limited | 310 | 410 | Open |
| 16-04-2018 | Top Picks | Parag Milk Foods Limited | 249 | 333 | Open |
| 26-05-2020 | Fundamental | GMM Pfaudler Limited | 3,732 | | Closed(26/05/2020) |
| 06-04-2020 | Fundamental | GMM Pfaudler Limited | 2,597 | 3,437 | Hold |
| 29-02-2020 | Top Picks | GMM Pfaudler Limited | 2,528 | 3,437 | Open |
| 19-02-2020 | Fundamental | GMM Pfaudler Limited | 3,255 | 3,437 | Hold |
| 07-02-2020 | Top Picks | GMM Pfaudler Limited | 2,925 | 3,437 | Open |
| 04-02-2020 | Fundamental | GMM Pfaudler Limited | 2,979 | | Hold |
| 29-01-2020 | Top Picks | GMM Pfaudler Limited | 2,528 | 2,864 | Open |
| 15-01-2020 | Fundamental | GMM Pfaudler Limited | 1,986 | | Hold |
| 19-11-2019 | Top Picks | GMM Pfaudler Limited | 1688 | 2059 | Open |
| 23-09-2019 | Top Picks | GMM Pfaudler Limited | 1520 | 1740 | Open |
| 11-06-2019 | Top Picks | GMM Pfaudler Limited | 1470 | 1570 | Open |
| 13-03-2019 | Top Picks | GMM Pfaudler Limited | 1265 | 1400 | Open |
| 27-08-2018 | Top Picks | GMM Pfaudler Limited | 1,170 | 1,287 | Open |
| 18-08-2018 | Top Picks | GMM Pfaudler Limited | 1,024 | 1,200 | Open |
| 07-08-2018 | Top Picks | GMM Pfaudler Limited | 984 | 1,100 | Open |
| 29-06-2018 | Fundamental | GMM Pfaudler Limited | 932 | 1,020 | Open |
| 14-05-2018 | Fundamental | GMM Pfaudler Limited | 818 | 900 | Open |
| 06-04-2018 | Fundamental | GMM Pfaudler Limited | 712 | 861 | Open |
| 06-12-2019 | Fundamental | Ashok Leyland | 75 | | Closed(06/12/2019) |
| 06-06-2019 | Fundamental | Ashok Leyland | 70 | | Hold |
| 17-08-2018 | Top Picks | Ashok Leyland | 128 | 156 | Open |
| 07-03-2018 | Fundamental | Ashok Leyland Ltd | 139 | 163 | Closed (26/04/2018) |

Source: Company, Angel Research

Angel Broking[®] Service Truly Personalized



Exhibit 11: Historical Angel Top Picks/Fundamental Calls

| Date Added | Top Picks/Fundamental | Stocks | Reco Price | Target/Revised Price | Current Status |
|------------|-----------------------|-------------------------|------------|----------------------|---------------------|
| 16-12-2019 | Fundamental | Greenply Industries | 160 | | Closed(16/12/2019) |
| 31-05-2018 | Fundamental | Greenply Industries | 256 | 364 | Open |
| 03-03-2018 | Fundamental | Greenply Industries | 340 | 395 | Open |
| 16-04-2020 | Fundamental | Safari Industries | 402 | | Closed(16/04/2020) |
| 30-03-2020 | Fundamental | Safari Industries | 392 | 492 | Hold |
| 24-03-2020 | Top Picks | Safari Industries | 328 | 492 | Open |
| 43816 | Top Picks | Safari Industries | 623 | 807 | Open |
| 27-08-2018 | Top Picks | Safari Industries | 974 | 1,071 | Open |
| 14-08-2018 | Top Picks | Safari Industries | 868 | 1,000 | Open |
| 07-08-2018 | Top Picks | Safari Industries | 788 | 870 | Open |
| 16-07-2018 | Top Picks | Safari Industries | 693 | 800 | Open |
| 16-04-2018 | Top Picks | Safari Industries | 651 | 750 | Open |
| 21-02-2018 | Top Picks | Safari Industries | 532 | 650 | Open |
| 31-05-2018 | Top Picks | HSIL Ltd | 348 | | Closed (31/05/2018) |
| 16-02-2018 | Top Picks | HSIL Ltd | 433 | 510 | Open |
| 04-11-2019 | Fundamental | Elantas Beck India Ltd. | 2500 | | Closed(04/11/2019) |
| 07-02-2018 | Fundamental | Elantas Beck India Ltd. | 2155 | 2500 | Open |
| 17-08-2020 | Top Picks | ICICI Bank | 359 | | Closed(17/08/2020) |
| 01-06-2020 | Top Picks | ICICI Bank | 342 | 410 | Open |
| 05-05-2020 | Fundamental | ICICI Bank | 340 | | Closed(05/05/2020) |
| 01-04-2020 | Fundamental | ICICI Bank | 311 | 440 | Hold |
| 02-03-2020 | Top Picks | ICICI Bank | 497 | 590 | Open |
| 27-01-2020 | Fundamental | ICICI Bank | 536 | 590 | Hold |
| 09-12-2019 | Top Picks | ICICI Bank | 526 | 590 | Open |
| 29-10-2019 | Top Picks | ICICI Bank | 437 | 532 | Open |
| 25-05-2019 | Top Picks | ICICI Bank | 431 | 490 | Open |
| 15-02-2019 | Top Picks | ICICI Bank | 343 | 460 | Open |
| 30-07-2018 | Top Picks | ICICI Bank | 307 | 411 | Open |
| 01-02-2018 | Top Picks | ICICI Bank | 352 | 416 | Open |
| 06-03-2020 | Fundamental | Aditya Birla Capital | 75 | | Closed(06/03/2020) |
| 06-09-2019 | Fundamental | Aditya Birla Capital | 93 | 118 | Open |
| 09-08-2019 | Top Picks | Aditya Birla Capital | 89 | 118 | Open |
| 04-06-2019 | Top Picks | Aditya Birla Capital | 102 | 130 | Open |
| 01-02-2018 | Top Picks | Aditya Birla Capital | 167 | 218 | Open |
| 25-06-2020 | Fundamental | CCL Products | 242 | | Closed (25/06/2020) |
| 04-01-2018 | Fundamental | CCL Products | 278 | 360 | Open |
| 03-01-2018 | Fundamental | Nilkamal Ltd | 1,449 | | Closed (29/01/2020) |
| 03-01-2018 | Fundamental | Nilkamal Ltd | 1880 | 2178 | Open |
| 01-01-2018 | Fundamental | Capital First Ltd | 693 | 850 | Closed (15/01/2018) |
| 30-12-2017 | Fundamental | Shreyans Industries Ltd | 205 | 247 | Closed |
| 09-05-2018 | Fundamental | Prism Cement Ltd | | 160 | Closed (09/05/2018) |
| 21-12-2017 | Fundamental | Prism Cement Ltd | 118 | 131 | |
| 18-12-2017 | Fundamental | Menon Bearings Limited | 92 | 114 | Closed (17/01/2018) |
| 14-12-2017 | Top Picks | Ruchira Papers Ltd. | 188 | 244 | Closed (09/02/2018) |
| 17-05-2018 | Top Picks | Century Plyboards India | 280 | | Closed(17/05/2018) |
| 28-11-2017 | Top Picks | Century Plyboards India | 317 | 400 | Open |
| 19-12-2017 | Top Picks | LT Foods | 85 | | Closed(18/06/2018) |
| 06-11-2017 | Top Picks | LT Foods | 74 | 96 | |

Source: Company, Angel Research

Exhibit 12: Historical Angel Top Picks/Fundamental Calls

| Date Added | Top Picks/Fundamental | Stocks | Reco Price | Target/Revised Price | Current Status |
|------------|-----------------------|----------------------------|------------|----------------------|---------------------|
| 16-10-2017 | Fundamental | Endurance Technologies Ltd | 1111 | 1277 | Closed (01/12/2017) |
| 30-01-2020 | Fundamental | GIC Housing | 154 | | Closed (30/01/2020) |
| 06-06-2019 | Fundamental | GIC Housing | 252 | | Hold |
| 11-09-2017 | Top Picks | GIC Housing | 533 | 655 | Open |
| 28-01-2020 | Fundamental | Music Broadcast Limited | 29 | | Closed (28/01/2020) |
| 06-06-2019 | Fundamental | Music Broadcast Limited | 58 | | Hold |
| 10-10-2017 | Top Picks | Music Broadcast Limited | 404 | 475 | Open |
| 20-07-2017 | Top Picks | Music Broadcast Limited | 368 | 434 | Open |
| 30-06-2020 | Fundamental | L&T Finance Holdings Ltd | 65.5 | | Closed (30/6/2020) |
| 03-05-2018 | Fundamental | L&T Finance Holdings Ltd | 171 | 210 | Open |
| 07-07-2017 | Fundamental | L&T Finance Holdings Ltd | 149 | 179 | Closed (28/8/2017) |
| 06-07-2017 | Fundamental | Syngene International | 478 | 564 | Closed (1/3/2018) |
| 28-01-2020 | Top Picks | Maruti | 7,065 | | Closed(28/01/2020) |
| 30-07-2019 | Top Picks | Maruti | 5558 | 7,783 | Open |
| 29-10-2018 | Top Picks | Maruti | 6705 | 8,552 | Open |
| 27-07-2017 | Top Picks | Maruti | 9315 | 10820 | Open |
| 05-06-2017 | Top Picks | Karur Vysya Bank | 127 | 100 | Closed (12/03/2018) |
| 16-04-2020 | Fundamental | KEI Industries | 279 | | Closed (16/04/2020) |
| 06-04-2020 | Fundamental | KEI Industries | 295 | 400 | Hold |
| 19-03-2020 | Top Picks | KEI Industries | 257 | 400 | Open |
| 21-01-2020 | Top Picks | KEI Industries | 517 | 658 | Open |
| 13-11-2019 | Fundamental | KEI Industries | 542 | | Hold |
| 07-08-2019 | Top Picks | KEI Industries | 464 | 556 | Open |
| 12-02-2019 | Top Picks | KEI Industries | 349 | 486 | Open |
| 23-05-2018 | Top Picks | KEI Industries | 481 | 589 | Open |
| 21-05-2018 | Top Picks | KEI Industries | 433 | 508 | Open |
| 25-01-2018 | Top Picks | KEI Industries | 400 | 486 | Open |
| 04-01-2017 | Top Picks | KEI Industries | 167 | 207 | Open |
| 27-05-2020 | Top Picks | Alkem Lab. | 2,425 | | Closed (27/05/2020) |
| 17-04-2020 | Top Picks | Alkem Lab. | 2,687 | 3,300 | Open |
| 31-05-2018 | Top Picks | Alkem Lab | 1978 | | Closed (31/05/2018) |
| 01-12-2016 | Top Picks | Alkem Lab | 1700 | 2441 | Open |
| 17-10-2016 | Top Picks | Asian Granito | 267 | 534 | Closed (18/02/2018) |
| 17-05-2018 | Top Picks | TV Today Network | 460 | | Closed (17/05/2018) |
| 04-08-2016 | Top Picks | TV Today Network | 297 | 603 | Open |
| 30-01-2019 | Fundamental | DHFL | 162 | | Closed(30/01/2019) |
| 05-04-2016 | Top Picks | DHFL | 189 | 720 | Open |
| 25-06-2018 | Top Picks | Navkar Corporation | 207 | | Closed(25/06/2018) |
| 05-01-2016 | Top Picks | Navkar Corporation | 207 | 265 | Open |
| 09-12-2019 | Top Picks | Blue Star | 813 | | Closed(09/12/2019) |
| 08-12-2015 | Top Picks | Blue Star | 357 | 867 | Open |
| 29-01-2020 | Fundamental | Siyaram Silk Mills | 229 | | Closed(28/01/2020) |
| 06-06-2019 | Fundamental | Siyaram Silk Mills | 337 | | Hold |
| 30-10-2015 | Top Picks | Siyaram Silk Mills | 186 | 851 | Open |

Angel Broking® Service Truly Personalized

Source: Company, Angel Research

Research Team Tel: 022 - 39357800

E-mail: research@angelbroking.com

Angel Broking

Service Truly Personalized

Website: www.angelbroking.com

Powered By

DISCLAIMER:

Angel Broking Limited (hereinafter referred to as "Angel") is a registered Member of National Stock Exchange of India Limited, Bombay Stock Exchange Limited, Metropolitan Stock Exchange Limited, Multi Commodity Exchange of India Ltd and National Commodity & Derivatives Exchange Ltd It is also registered as a Depository Participant with CDSL and Portfolio Manager and Investment Adviser with SEBI. It also has registration with AMFI as a Mutual Fund Distributor. Angel Broking Limited is a registered entity with SEBI for Research Analyst in terms of SEBI (Research Analyst) Regulations, 2014 vide registration number INH000000164. Angel or its associates has not been debarred/ suspended by SEBI or any other regulatory authority for accessing /dealing in securities Market. Angel or its associates/analyst has not received any compensation / managed or co-managed public offering of securities of the company covered by Analyst during the past twelve months.

This document is solely for the personal information of the recipient, and must not be singularly used as the basis of any investment decision. Nothing in this document should be construed as investment or financial advice. Each recipient of this document should make such investigations as they deem necessary to arrive at an independent evaluation of an investment in the securities of the companies referred to in this document (including the merits and risks involved), and should consult their own advisors to determine the merits and risks of such an investment.

Reports based on technical and derivative analysis center on studying charts of a stock's price movement, outstanding positions and trading volume, as opposed to focusing on a company's fundamentals and, as such, may not match with a report on a company's fundamentals. Investors are advised to refer the Fundamental and Technical Research Reports available on our website to evaluate the contrary view, if any

The information in this document has been printed on the basis of publicly available information, internal data and other reliable sources believed to be true, but we do not represent that it is accurate or complete and it should not be relied on as such, as this document is for general guidance only. Angel Broking Limited or any of its affiliates/ group companies shall not be in any way responsible for any loss or damage that may arise to any person from any inadvertent error in the information contained in this report. Angel Broking Limited has not independently verified all the information contained within this document. Accordingly, we cannot testify, nor make any representation or warranty, express or implied, to the accuracy, contents or data contained within this document. While Angel Broking Limited endeavors to update on a reasonable basis the information discussed in this material, there may be regulatory, compliance, or other reasons that prevent us from doing so.

This document is being supplied to you solely for your information, and its contents, information or data may not be reproduced, redistributed or passed on, directly or indirectly.

Neither Angel Broking Limited, nor its directors, employees or affiliates shall be liable for any loss or damage that may arise from or in connection with the use of this information.