June 16, 2020

Market Cues

Indian markets are likely to open positive tracking global indices and SGX Nifty.

The US Stocks showed a substantial turnaround over the course of the trading session on Monday after moving sharply lower at the open. The major averages all climbed well off their early lows and firmly in positive territory. The Dow rose by 0.6 percent to 25,763 and the Nasadq increased by 1.4 percent to 9,726.

UK stocks closed lower on Monday as fears about a second wave of coronavirus infections after reports showed spikes in new cases in several parts across the world hurt sentiment. The FTSE 100 fell by 0.7 percent to 6,065.

On domestic front, Indian shares fell sharply on yesterday, mirroring losses in other global markets as new coronavirus infections in China, Japan and the United States raised concerns of a resurgence of the virus and added to uncertainty about growth outlook. Weak industrial output and retail sales data from China also dented sentiment. The benchmark BSE Sensex plunged by 1.6 per cent to 33,229.

News Analysis

India May exports fall 36.47% to \$19.05 bn, trade deficit down to \$3.15 bn

Detailed analysis on Pg2

Investor's Ready Reckoner

Key Domestic & Global Indicators

Stock Watch: Latest investment recommendations on 150+ stocks Refer Pg7 onwards

Top Picks

Company	Sector	Rating	CMP (₹)	Target (₹)	Upside (%)
Avenue Supermarts	Others	Buy	2,371	2,735	15.4
IDFC First Bank	Bank	Buy	25	32	28.0
Britannia Inds	FMCG	Buy	3,356	3,780	12.6
Reliance Industries	Others	Виу	1,615	1,748	8.2

More Top Picks on Pg3

Powered By

💫 Angel Broking

Service Truly Personalized

Nifty	-1.6	-159	9,814
Mid Cap	-1.2	-145	12,455
Small Cap	0	0	11,845
Bankex	-3.5	-829	22,669

	CI (0)	(D.)	
Global Indices	Chg (%)	(Pts)	(Close)
Dow Jones	0.6	158	25,763
Nasdaq	1.4	137	9,726
FTSE	-0.7	-41	6,065
Nikkei	-3.5	-775	21,531
Hang Seng	-2.2	-524	23,777
Shanghai Com	-1	-30	2,890

Advances / Declines	BSE	NSE
Advances	1,334	908
Declines	1,231	971
Unchanged	178	66

Volumes (₹ Cr)			
BSE	2,960		
NSE	54,265		

Net Inflows (₹ Cr)	Net	Mtd	Ytd
FII	477	21,148	(21,247)
*MFs	(1,200)	(2,766)	27,427

Top Gainers	Price (₹)	Chg (%)
DEEPAKFERT	113	9.0
VAKRANGEE	38	8.8
SCI	51	9.0
GUJALKALI	367	11.9
JUBILANT	673	12.9

Top Losers	Price (₹)	Chg (%)
BHEL	29	-7.5
INDUSINDBK	490	-7.3
TATAMTRDVR	42	-6.0
AARTIIND	867	-5.6
DLF	146	-5.3
As on June 15 2020		

As on June 15, 2020

News Analysis

India May exports fall 36.47% to \$19.05 bn, trade deficit down to \$3.15 bn

Powered By

India's exports shrank 36.47% in May to US \$19.05 billion, the data released by the government showed on Monday. This fall was for the third straight session.

A significant decline was witnessed in shipments by key sectors like engineering, petroleum and textiles on weak global demand due to COVID-19. While the exports in dollar terms were \$ 19.05 billion, it was Rs 1,44,166.01 crore in rupee terms, registering a negative growth of 31.11%. In comparison, exports in May 2019 was US \$29.99 billion or Rs 2,09,280.62 crore.

Imports too plunged 51% to US \$22.2 billion in May, leaving a trade deficit of US \$3.15 billion, compared to US \$15.36 billion in the same month previous year.

Economic and Political News

- Maharashtra govt signs Rs 16,000-crore investment pacts with 12 firms
- Farmers expand area under cotton by 24% on price increase, MSP hike
- Govt may impose anti-dumping duty on polystyrene to guard domestic players

Corporate News

- JM Financial raises Rs 770 crore through qualified institutional placement
- Iron ore dispatches disrupted in key NMDC mines after state govt order
- Tata Power to develop 120 MW solar project in Gujarat 300 million kg of CO2
- Cholamandalam Financial Holdings profit before tax declines 25.8%

Market Outlook
June 16, 2020

Angel Broking[®] Service Truly Personalized

Top Picks

Company	Market Cap (₹ Cr)	CMP (₹)	Target (₹)	Upside (%)	Rationale
Colgate Palmolive	36,190	1,331	1,620	21.7	We believe that the company should ultimately be able to see sharper market share gain in toothpastes segment on the back of higher ad- spend and re-launch of Colgate Strong Teeth (decent traction seen in last quarter)
Avenue Supermarts	1,53,587	2,371	2,735	15.4	Avenue Supermarts owns and operates the supermarket chain 'D-MART'. Focused on value retailing, it offers a wide range of fast-moving consumer (food and non-food) products, general merchandise and apparel.We expect DMART to report consolidated revenue/PAT CAGR of 18%/26%, respectively over FY2019-22E.
lpca Lab	20,196	1,598	1,900	18.9	54% of revenue comes from domestic generic and API business. Generics and API continues to provide revenue growth for Ipca. Expected to outperform the Indian Pharmaceutical market(IPM) by 8%- 10% p.a in FY 22.
Bharti Airtel	3,00,519	551	672	22.0	Telecom operators have increased tariffs by \sim 35% in Nov'19. There is a possibility of another round of tariff hikes by telecom companies in FY21 given that tariffs are still very low. If Vodafone Idea goes out of business, Bharti would benefit significantly from addition of subscribers.
L&T Infotech	32,376	1,859	2,145	15.4	We expect the company to post revenue/EBITDA/PAT growth of 6.7%/8.4%/4.8% between FY19-FY22 despite Covid-19 outbreak impacting FY21 numbers. We expect limited impact of Covid-19 outbreak on LTI as most IT companies have already shifted ~90% of employees to work from home.
Britannia Industries	80,701	3,356	3,780	12.6	BRIT has an overall distribution reach of 5.5 million outlets. BRIT has narrowed the gap with the No. 1 player. The gap with the largest distributed brand is now just 0.8 million outlets which it expects to bridge soon and thereby become the largest player over the medium to long term.
Reliance Ind.	10,23,814	1,615	1,748	8.2	Reliance Industries Ltd. (RIL) is India's largest company with a dominant presence in Refining, Petrochemicals, Telecom and Retail businesses. Telecom business to witness robust growth over next few years due to tariff hikes and shift of subscribers from Vodafone Idea to other telecom players.
PI Industries	21,858	1,583	1,784	12.7	Market leader in fast growing custom manufacturing space catering to lading agrochemical companies globally
Galaxy Surfactants	4,679	1,320	1,610	22.0	Leader in surfactant business catering to the FMCG space with increasing share of speciality care products
Aarti Industries	15,097	867	1,284	48.2	Aarti Industries is well diversified across product, customer, geography and end user industry. Significant opportunity for Aarti will arise from from environmental related issues in China and companies looking to diversify supply chains.
Hindustan Unilever	4,89,364	2,083	2,364	13.5	HUL is engaged in manufacturing of branded and packaged FMCG products. Going forward, we expect HUL to report healthy bottom-line growth due to healthy volume growth on the back of strong brand, wide distribution network.

Market Outlook

June 16, 2020

Continued....

Market Cap (₹ Cr)	CMP (₹)	Target (₹)	Upside (%)	Rationale
66,641	4,010	4,570	14.0	Company has a very strong product portfolio with 55%- 65% of its revenue coming from it's chronic which is a high growth segment and will be least impacted due to lockdown globally.
2,14,278	331	410	23.9	The Ability to raise sufficient liquidity at Low cost would be The key criteria for banks to navigate the current situation,. ICICI Bank is clearly better positioned in the liability side (in Q4FY20, Deposit grew 18% yoy and CASA ratio of 45%). ICICI Bank is trading (Core Banking Business – 1.1x FY22ABV) at a significant discount to historical average valuations and offers favorable risk reward from current levels given global tailwinds.
3,03,544	1,752	2,000	14.1	The sufficient liquidity at low cost would be the key criteria for NBFC/Bank to navigate the current situation, as asset side inflow is limited due to moratorium. HDFC Ltd is able to raise fund at competitive rate owing to strong operating metrics, experienced Management and industry's best credit rating. The HDFC Ltd is trading (Core Banking Business – 1.42x FY22ABV) at a significant discount to historical average valuations and offers favorable risk reward from current levels given global tailwinds.
1,26,310	900	1,093	21.5	L&T is India's largest EPC company with a strong presence across various verticals including Infra, Hydrocarbon and services segment. The company has a strong order backlog of ~INR 3lakh cr. Majority of the order book is from the central government, state government and PSU, where risk of cancellation is low. The stock is trading at significant discount to historical average valuations and offers favorable risk reward from current levels given global tailwinds.
11,559	943	1,150	22.0	Escorts is a prominent tractor player domestically with market share in excess of 11%. With rural India relatively less impacted due to Covid-19, record food-grain procurement by government agencies as well as expectation of normal monsoon 2020, we expect the tractor industry to outperform the larger automobile space in FY21E with Escorts a key beneficiary.
1,09,873	389	500	28.5	Axis Bank is trading (Core Banking Business – 1.2x FY22ABV) at a significant discount to historical average valuations and offers favorable risk reward from current levels given global tailwinds.
1,41,418	2,350	3,000	27.7	Bajaj Finance is trading at a significant discount to historical average valuations and offers favorable risk reward from current levels given global tailwinds. Key risk to our call would be the rapid spread of covid 19 in India in which case we may have to re-evaluate our investment rationale.
1,522	1255	1,566	24.8	Swaraj Engines is engaged in the business of manufacturing diesel engines and hi-tech engine components. Diesel Engines are specifically designed for tractor application. Going forward, we expect recovery in the tractor industry (due to robust Rabi crop production, hike in MSP & the forecast of a normal monsoon) will benefit players like Swaraj Engines.
	(₹ Cr) 66,641 2,14,278 3,03,544 1,26,310 11,559 1,09,873 1,41,418	(₹ Cr) (₹) 66,641 4,010 2,14,278 331 3,03,544 1,752 1,26,310 900 11,559 943 1,09,873 389 1,41,418 2,350	(\mathbf{r} Cr)(\mathbf{r})(\mathbf{r})66,6414,0104,5702,14,2783314103,03,5441,7522,0001,26,3109001,09311,5599431,1501,09,8733895001,41,4182,3503,000	(\mathbf{r} Cr)(\mathbf{r})(\mathbf{r})(\mathbf{r})(\mathbf{r})66,6414,0104,57014.02,14,27833141023.93,03,5441,7522,00014.11,26,3109001,09321.511,5599431,15022.01,09,87338950028.51,41,4182,3503,00027.7

Angel Broking[®] Service Truly Personalized



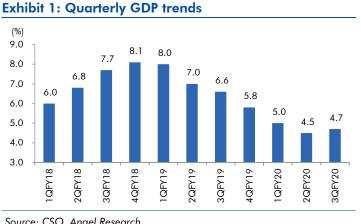
Continued....

Company	Market Cap (₹ Cr)	CMP (₹)	Target (₹)	Upside (%)	Rationale
IDFC First Bank	12,169	25	32	28.0	We believe efforts to built liability franchise, fresh capital infusion and provision taken on wholesale book will help to tide over this difficult time. The IDFC First Bank is trading (0.7 x FY22ABV) at a significant discount to historical average valuations.
Endurance Tech.	11,848	842	1,015	20.5	Post Covid19, evolving consumer preference for lower ticket priced means of private transport amid pressurized incomes & awareness around social distancing are expected to act as tailwinds for domestic 2- Ws in India, 4-Ws across developed nations.

Fundamental Call

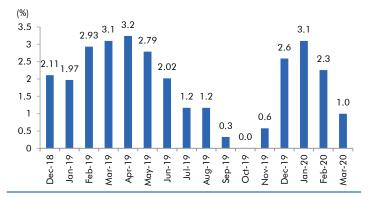
Company	Market Cap (₹ Cr)	CMP (₹)	Target (₹)	Upside (%)	Rationale
CCL Products	3,028	228	360	58.1	CCL is likely to maintain the strong growth trajectory over FY18-20 backed by capacity expansion and new geographical foray
LT Finance Holding	12,420	62	150	142.1	L&T Fin's new management is on track to achieve ROE of 18% by 2020 and recent capital infusion of `3000cr would support advance growth.
Jindal Steel & Power Limited	13,877	136	NA	NA	We expect JSPL's top line to grow at 27% CAGR over FY19-FY20 on the back of strong steel demand and capacity addition. On the bottom line front, we expect JSPL to turn in to profit by FY19 on back of strong operating margin improvement.

Macro watch



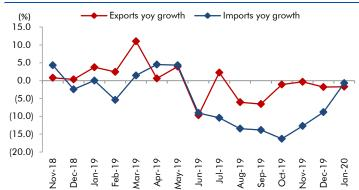
Source: CSO, Angel Research

Exhibit 3: Monthly CPI inflation trends

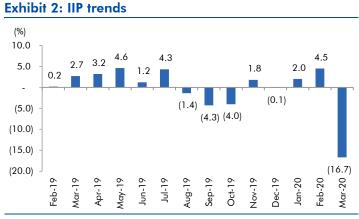


Source: MOSPI, Angel Research

Exhibit 5: Exports and imports growth trends



Source: Bloomberg, Angel Research As of 05 June, 2020



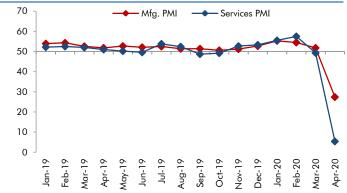
Powered By

Source: MOSPI, Angel Research

Angel Broking

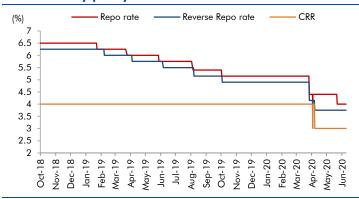
Service Truly Personalized

Exhibit 4: Manufacturing and services PMI



Source: Market, Angel Research; Note: Level above 50 indicates expansion

Exhibit 6: Key policy rates



Source: RBI, Angel Research

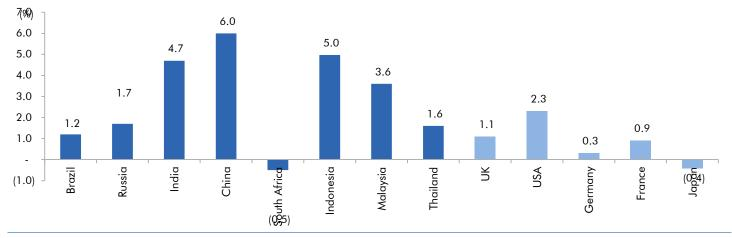
Global watch

🚵 Angel Broking

Service Truly Personalized

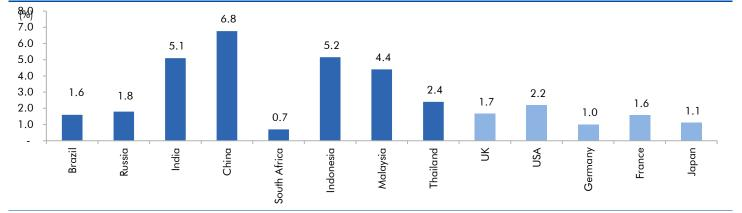
Powered By





Source: Bloomberg, Angel Research

Exhibit 2: 2017 GDP Growth projection by IMF (%, yoy) across select developing and developed countries



Source: IMF, Angel Research

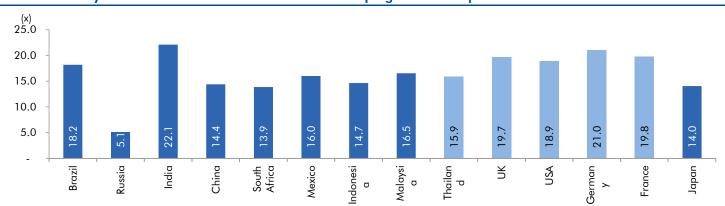


Exhibit 3: One year forward P-E ratio across select developing and developed countries

Source: IMF, Angel Research As of 18 March, 2020

Exhibit 4: Relative performance of indices across globe

				Return	ıs (%)
Country	Name of index	Closing price	1M	3M	1YR
Brazil	Bovespa	91046	15.4	-15.1	-6.5
Russia	Micex	2831	7.9	0.5	3.4
India	Nifty	10061	8.3	-10.6	-16.3
China	Shanghai Composite	2923	1.6	-2.9	2.2
South Africa	Тор 40	49300	7.8	10.7	0.5
Mexico	Mexbol	37460	4.2	-13.7	-13.5
Indonesia	LQ45	770	11.6	-16.5	-23.2
Malaysia	KLCI	1538	11.8	3.3	-7.1
Thailand	SET 50	919	9.1	-1.0	-16.1
USA	Dow Jones	25742	8.4	-5.0	1.6
UK	FTSE	6382	10.9	-6.4	-11.5
Japan	Nikkei	22613	14.9	7.2	8.8
Germany	DAX	12487	19.3	3.0	4.3
France	CAC	5022	14.7	-8.1	-4.7

Angel Broking® Service Truly Personalized

Source: Bloomberg, Angel Research As of 05 June, 2020

Exhibit 7: Historical Angel Top Picks/Fundamental Calls

Current Status	Target/Revised Price	Reco Price	Stocks	Top Picks/Fundamental	Date Added
Open	1566	1290	Swaraj Engines	Top Picks	08-06-2020
Open	1015	838	Endurance Tech	Top Picks	08-06-2020
Open	32	25.6	IDFC First Bank	Top Picks	08-06-2020
Open	500	424	Axis Bank	Top Picks	03-06-2020
Open	3,000	2,455	Bajaj Finance	Top Picks	03-06-2020
Open	1,150	970	Escorts Ltd	Top Picks	01-06-2020
Open	1,950	1,756	HDFC Ltd	Top Picks	01-06-2020
Open		3,877	Dr. Reddy Lab	Top Picks	28-05-2020
Closed(27/05/2020)		573	Dhanuka Agritech	Top Picks	27-05-2020
Open	589	482	Dhanuka Agritech	Top Picks	16-05-2020
Open	520	438	Dhanuka Agritech	Top Picks	07-05-2020
Open	1,784	1,507	PI Industries	Top Picks	24-04-2020
Open	1,610	1,394	Galaxy Surfactants	Top Picks	24-04-2020
Open	1,284	1,111	Aarti Industries	Top Picks	29-04-2020
Open	1,164	1,018	Aarti Industries	Top Picks	27-04-2020
Open	1,084	929	Aarti Industries	Top Picks	24-04-2020
Open	1,748	1,441	Reliance Ind.	Top Picks	20-05-2020
Open	1,626	1,430	Reliance Ind.	Top Picks	28-04-2020
Open	1,520	1,372	Reliance Ind.	Top Picks	24-04-2020
Open	1,412	1,205	Reliance Ind.	Top Picks	17-04-2020
Open	3,550	3,194	Britannia Ind.	Top Picks	28-04-2020
Open	3,320	2,832	Britannia Ind.	Top Picks	16-04-2020
Closed(06/05/2020)		450	Dabur India	Top Picks	06-05-2020
Open	570	501	Dabur India	Top Picks	16-04-2020
Closed on(08/06/2020)		708	Infosys	Top Picks	08-06-2020
Open	841	625	Infosys	Top Picks	16-04-2020
Open	2,038	1,787	L&T Infotech	Top Picks	26-05-2020
Open	1,803	1,493	L&T Infotech	Top Picks	16-04-2020
Closed(09/04/2020)		1,462	Dr.Lal Path Labs	Top Picks	09-04-2020
Open	1,768	1,384	Dr.Lal Path Labs	Top Picks	06-04-2020
Open	1,900	1,332	Ipca Labs	Top Picks	06-04-2020
Open	629	560	Bharti Airtel	Top Picks	12-05-2020
Open	594	510	Bharti Airtel	Top Picks	16-04-2020
Open	543	462	Bharti Airtel	Top Picks	09-04-2020
Open	492	421	Bharti Airtel	Top Picks	06-04-2020

Angel Broking[®] Service Truly Personalized



Exhibit 8: Historical Angel Top Picks/Fundamental Calls

Current Status	Target/Revised Price	Reco Price	Stocks	Top Picks/Fundamental	Date Added
Closed on(08/06/2020)		10150	P&G Hygiene	Top Picks	08-06-2020
Open	12,230	11,128	P&G Hygiene	Top Picks	16-04-2020
Open	11,670	10,161	P&G Hygiene	Top Picks	02-04-2020
Closed on(08/06/2020)		17,160	Nestle India	Top Picks	08-06-2020
Open	20,687	16,848	Nestle India	Top Picks	09-04-2020
Open	17,355	15,091	Nestle India	Top Picks	30-03-2020
Open	2,364	2,088	Hindustan Unilever	Top Picks	08-05-2020
Closed on(04/05/2020)		2,121	Hindustan Unilever	Top Picks	04-05-2020
Open	3,080	2,459	Hindustan Unilever	Top Picks	09-04-2020
Open	2,461	2,140	Hindustan Unilever	Top Picks	30-03-2020
Open	1,772	1,556	Colgate Palmolive	Top Picks	28-04-2020
Open	1,680	1,341	Colgate Palmolive	Top Picks	09-04-2020
Open	1,450	1,241	Colgate Palmolive	Top Picks	06-04-2020
Open	1,325	1,152	Colgate Palmolive	Top Picks	30-03-2020
Open	2,735	2,300	Avenue Supermart	Top Picks	09-04-2020
Open	2,395	2,038	Avenue Supermart	Top Picks	30-03-2020
Closed(07/05/2020)		1,610	Asian Paints	Top Picks	07-05-2020
Open	2,131	1,852	Asian Paints	Top Picks	28-04-2020
Open	1,981	1,610	Asian Paints	Top Picks	09-04-2020
Open	2,118	1,864	Asian Paints	Top Picks	11-03-2020
Closed(21/04/2020)		3,409	Ultratech Cement	Fundamental	21-04-2020
Hold	5,373	3,148	Ultratech Cement	Fundamental	30-03-2020
Open	5,373	4,481	Ultratech Cement	Top Picks	30-10-2019
Open	1,093	951	Larsen Toubro	Top Picks	01-06-2020
Closed(25/02/2020)		1,250	Larsen Toubro	Top Picks	25-02-2020
Open	1,689	1,365	Larsen Toubro	Top Picks	29-10-2019
Closed(22/05/2020)		4,235	Hawkins Cooker	Top Picks	22-05-2020
Open	5,500	3,860	Hawkins Cooker	Top Picks	06-04-2020
Open	4,732	4,332	Hawkins Cooker	Top Picks	28-01-2020
Open	4,353	3,591	Hawkins Cooker	Top Picks	13-01-2020
Closed(24/04/2020)		27	Inox Wind	Fundamental	24-04-2020
Hold		55	Inox Wind	Fundamental	06-06-2019
Open	127	107	Inox Wind	Top Picks	10-08-2018
Closed(08/11/2019)		6075	TTK Prestige	Top Picks	08-11-2019
Open	8,200	7,206	TTK Prestige	Top Picks	30-11-2018
Open	7,500	6,206	TTK Prestige	Top Picks	09-08-2018
Closed(07/10/2019)		460	Aurobindo Pharma	Fundamental	07-10-2019
Hold		610	Aurobindo Pharma	Fundamental	26-09-2019
Open	870	759	Aurobindo Pharma	Top Picks	07-09-2019
Open	780	603	Aurobindo Pharma	Top Picks	06-07-2018



Exhibit 9: Historical Angel Top Picks/Fundamental Calls

Date Added	Top Picks/Fundamental	Stocks	Reco Price	Target/Revised Price	Current Status
15-04-2020	Top Picks	RBL Bank	121		Closed(15/04/2020)
11-03-2020	Top Picks	RBL Bank	227		Hold
31-10-2019	Top Picks	RBL Bank	312	410	Open
22-07-2019	Top Picks	RBL Bank	500	650	Open
04-04-2019	Top Picks	RBL Bank	649	775	Open
30-08-2018	Top Picks	RBL Bank	626	690	Open
06-07-2018	Top Picks	RBL Bank	565	670	Open
02-12-2019	Fundamental	Yes Bank	64		Closed(02/12/2019)
18-07-2019	Fundamental	Yes Bank	98		Hold
30-04-2019	Fundamental	Yes Bank	168		Hold
25-01-2019	Top Picks	Yes Bank	214	280	Open
27-07-2019	Top Picks	Yes Bank	370	435	Open
06-07-2018	Top Picks	Yes Bank	348	418	Open
05-10-2019	Fundamental	Jindal Steel & Power	94		Hold
24-05-2019	Top Picks	Jindal Steel & Power	152	250	Open
07-02-2019	Top Picks	Jindal Steel & Power	135	249	Open
15-11-2018	Top Picks	Jindal Steel & Power	175	320	Open
30-06-2018	Top Picks	Jindal Steel & Power	222	350	Open
15-04-2020	Top Picks	Shriram Transport Finance Com	685		Closed(15/04/2020)
11-03-2020	Top Picks	Shriram Transport Finance Com	987		Hold
05-02-2020	Top Picks	Shriram Transport Finance Com	1,047	1410	Open
20-06-2018	Top Picks	Shriram Transport Finance Com	1,090	1,410	Open
20-06-2018	Top Picks	Shriram Transport Finance Com	1,156	1,410	Open
20-06-2018	Top Picks	Shriram Transport Finance Com	1,466	1,764	Open
26-05-2020	Top Picks	Bata India	1,265		Closed(26/05/2020)
09-04-2020	Top Picks	Bata India	1,240	1,561	Open
06-04-2020	Top Picks	Bata India	1,190	1,650	Open
12-03-2020	Top Picks	Bata India	1,411	1,800	Open
06-02-2020	Fundamental	Bata India	1,856		Closed(06/02/2020)
03-09-2019	Fundamental	Bata India	1,538	1,865	Hold
03-08-2019	Top Picks	Bata India	1,310	1,525	Open
13-02-2019	Top Picks	Bata India	1,189	1,479	Open
03-11-2018	Top Picks	Bata India	1,008	1,243	Open
30-07-2018	Top Picks	Bata India	918	1,007	Open
23-07-2018	Top Picks	Bata India	842	955	Open
01-07-2018	Top Picks	Bata India	862	948	Open
18-06-2018	Top Picks	Bata India	779	896	Open
16-04-2020	Fundamental	Amber Enterprises	1,116		Closed(16/04/2020)
30-03-2020	Fundamental	Amber Enterprises	1,221	1,830	Hold
31-01-2020	Top Picks	Amber Enterprises	1,540	1,830	Open
09-01-2020	Fundamental	Amber Enterprises	1,209		Hold
25-09-2019	Top Picks	Amber Enterprises	901	1100	Open
16-02-2019	Top Picks	Amber Enterprises	637	910	Open
08-08-2018	Top Picks	Amber Enterprises	939	1135	Open
14-06-2018	Top Picks	Amber Enterprises	1,026	1,230	Open
Source: Company	· · · · · · · · · · · · · · · · · · ·		.,020	1,200	open

Exhibit 10: Historical Angel Top Picks/Fundamental Calls

Date Added	Top Picks/Fundamental	Stocks	Reco Price	Target/Revised Price	Current Status
07-11-2019	Top Picks	M&M	580		Closed(07/11/2019)
09-08-2019	Top Picks	M&M	550	724	Open
15-02-2019	Top Picks	M&M	626	850	Open
07-06-2018	Top Picks	M&M	918	1050	Open
04-05-2018	Top Picks	M&M	860	990	Open
22-01-2020	Fundamental	HDFC Bank	1244		Closed(22/01/2020)
20-01-2020	Fundamental	HDFC Bank	1278	1390	Hold
23-10-2019	Top Picks	HDFC Bank	1241	1390	Open
23-07-2019	Top Picks	HDFC Bank	2264	2620	Open
22-01-2019	Top Picks	HDFC Bank	2145	2500	Open
24-07-2018	Top Picks	HDFC Bank	2158	2350	Open
02-05-2018	Top Picks	HDFC Bank	1944	2315	Open
04-05-2018	Top Picks	Matrimony.com Ltd	573	1016	Closed(17/08/2018)
20-04-2018	Top Picks	Matrimony.com Ltd	781	984	Open
31-01-2020	Top Picks	Parag Milk Foods Limited	138		Closed(31/01/2020)
25-10-2019	Top Picks	Parag Milk Foods Limited	149	200	Open
07-08-2019	Top Picks	Parag Milk Foods Limited	190	306	Open
12-02-2019	Top Picks	Parag Milk Foods Limited	211	359	Open
06-11-2018	Top Picks	Parag Milk Foods Limited	256	330	Open
15-05-2018	Top Picks	Parag Milk Foods Limited	310	410	Open
16-04-2018	Top Picks	Parag Milk Foods Limited	249	333	Open
26-05-2020	Fundamental	GMM Pfaudler Limited	3,732		Closed(26/05/2020)
06-04-2020	Fundamental	GMM Pfaudler Limited	2,597	3,437	Hold
29-02-2020	Top Picks	GMM Pfaudler Limited	2,528	3,437	Open
19-02-2020	Fundamental	GMM Pfaudler Limited	3,255	3,437	Hold
07-02-2020	Top Picks	GMM Pfaudler Limited	2,925	3,437	Open
04-02-2020	Fundamental	GMM Pfaudler Limited	2,979		Hold
29-01-2020	Top Picks	GMM Pfaudler Limited	2,528	2,864	Open
15-01-2020	Fundamental	GMM Pfaudler Limited	1,986		Hold
19-11-2019	Top Picks	GMM Pfaudler Limited	1688	2059	Open
23-09-2019	Top Picks	GMM Pfaudler Limited	1520	1740	Open
11-06-2019	Top Picks	GMM Pfaudler Limited	1470	1570	Open
13-03-2019	Top Picks	GMM Pfaudler Limited	1265	1400	Open
27-08-2018	Top Picks	GMM Pfaudler Limited	1,170	1,287	Open
18-08-2018	Top Picks	GMM Pfaudler Limited	1,024	1,200	Open
07-08-2018	Top Picks	GMM Pfaudler Limited	984	1,100	Open
29-06-2018	Fundamental	GMM Pfaudler Limited	932	1,020	Open
14-05-2018	Fundamental	GMM Pfaudler Limited	818	900	Open
06-04-2018	Fundamental	GMM Pfaudler Limited	712	861	Open
06-12-2019	Fundamental	Ashok Leyland	75		Closed(06/12/2019)
06-06-2019	Fundamental	, Ashok Leyland	70		Hold
17-08-2018	Top Picks	, Ashok Leyland	128	156	Open
07-03-2018	Fundamental	, Ashok Leyland Ltd	139	163	Closed (26/04/2018)
Source: Company, A		- /			, , , , · •)

Angel Broking[®] Service Truly Personalized



Exhibit 11: Historical Angel Top Picks/Fundamental Calls

Date Added	Top Picks/Fundamental	Stocks	Reco Price	Target/Revised Price	Current Status
16-12-2019	Fundamental	Greenply Industries	160		Closed(16/12/2019)
31-05-2018	Fundamental	Greenply Industries	256	364	Open
03-03-2018	Fundamental	Greenply Industries	340	395	Open
16-04-2020	Fundamental	Safari Industries	402		Closed(16/04/2020)
30-03-2020	Fundamental	Safari Industries	392	492	Hold
24-03-2020	Top Picks	Safari Industries	328	492	Open
43816	Top Picks	Safari Industries	623	807	Open
27-08-2018	Top Picks	Safari Industries	974	1,071	Open
14-08-2018	Top Picks	Safari Industries	868	1,000	Open
07-08-2018	Top Picks	Safari Industries	788	870	Open
16-07-2018	Top Picks	Safari Industries	693	800	Open
16-04-2018	Top Picks	Safari Industries	651	750	Open
21-02-2018	Top Picks	Safari Industries	532	650	Open
31-05-2018	Top Picks	HSIL Ltd	348		Closed (31/05/2018)
16-02-2018	Top Picks	HSIL Ltd	433	510	Open
04-11-2019	Fundamental	Elantas Beck India Ltd.	2500		Closed(04/11/2019)
07-02-2018	Fundamental	Elantas Beck India Ltd.	2155	2500	Open
01-06-2020	Fundamental	ICICI Bank	342	410	Open
05-05-2020	Fundamental	ICICI Bank	340		Closed(05/05/2020)
01-04-2020	Fundamental	ICICI Bank	311	440	Hold
02-03-2020	Top Picks	ICICI Bank	497	590	Open
27-01-2020	Fundamental	ICICI Bank	536	590	Hold
09-12-2019	Top Picks	ICICI Bank	526	590	Open
29-10-2019	Top Picks	ICICI Bank	437	532	Open
25-05-2019	Top Picks	ICICI Bank	431	490	Open
15-02-2019	Top Picks	ICICI Bank	343	460	Open
30-07-2018	Top Picks	ICICI Bank	307	411	Open
01-02-2018	Top Picks	ICICI Bank	352	416	Open
06-03-2020	Fundamental	Aditya Birla Capital	75		Closed(06/03/2020)
06-09-2019	Fundamental	Aditya Birla Capital	93	118	Open
09-08-2019	Top Picks	Aditya Birla Capital	89	118	Open
04-06-2019	Top Picks	Aditya Birla Capital	102	130	Open
01-02-2018	Top Picks	Aditya Birla Capital	167	218	Open
04-01-2018	Fundamental	CCL Products	278	360	Open
03-01-2018	Fundamental	Nilkamal Ltd	1,449		Closed (29/01/2020)
03-01-2018	Fundamental	Nilkamal Ltd	1880	2178	Open
01-01-2018	Fundamental	Capital First Ltd	693	850	Closed (15/01/2018)
30-12-2017	Fundamental	Shreyans Industries Ltd	205	247	Closed
09-05-2018	Fundamental	Prism Cement Ltd	200	160	Closed (09/05/2018)
21-12-2017	Fundamental	Prism Cement Ltd	118	131	Closed (07/03/2010)
18-12-2017	Fundamental	Menon Bearings Limited	92	114	Closed (17/01/2018)
14-12-2017	Top Picks	Ruchira Papers Ltd.	188	244	Closed (09/02/2018)
17-05-2018	Top Picks	Century Plyboards India	280	244	Closed (17/05/2018)
28-11-2017	Top Picks	Century Plyboards India	317	400	Open
19-12-2017	Top Picks	LT Foods	85	400	Closed(18/06/2018)
06-11-2017	Top Picks	LT Foods	74	96	Closed (10/00/2010)
Source: Company, A		LI FOODS	/4	70	
JUDICE: COMPUNIV, A					



Exhibit 12: Historical Angel Top Picks/Fundamental Calls

Current Status	Target/Revised Price	Reco Price	Stocks	Top Picks/Fundamental	Date Added
Closed (01/12/2017)	1277	1111	Endurance Technologies Ltd	Fundamental	16-10-2017
Closed (30/01/2020)		154	GIC Housing	Fundamental	30-01-2020
Hold		252	GIC Housing	Fundamental	06-06-2019
Open	655	533	GIC Housing	Top Picks	11-09-2017
Closed (28/01/2020)		29	Music Broadcast Limited	Fundamental	28-01-2020
Hold		58	Music Broadcast Limited	Fundamental	06-06-2019
Open	475	404	Music Broadcast Limited	Top Picks	10-10-2017
Open	434	368	Music Broadcast Limited	Top Picks	20-07-2017
Hold		nce Holding	L&T Finar	Fundamental	
Open	210	171	L&T Finance Holding	Fundamental	03-05-2018
Closed (28/8/2017)	179	149	L&T Finance Holdings Ltd	Fundamental	07-07-2017
Closed (1/3/2018)	564	478	Syngene International	Fundamental	06-07-2017
Closed(28/01/2020)		7,065	Maruti	Top Picks	28-01-2020
Open	7,783	5558	Maruti	Top Picks	30-07-2019
Open	8,552	6705	Maruti	Top Picks	29-10-2018
Open	10820	9315	Maruti	Top Picks	27-07-2017
Closed (12/03/2018)	100	127	Karur Vysya Bank	Top Picks	05-06-2017
Closed (16/04/2020)		279	KEI Industries	Fundamental	16-04-2020
Hold	400	295	KEI Industries	Fundamental	06-04-2020
Open	400	257	KEI Industries	Top Picks	19-03-2020
Open	658	517	KEI Industries	Top Picks	21-01-2020
Hold		542	KEI Industries	Fundamental	13-11-2019
Open	556	464	KEI Industries	Top Picks	07-08-2019
Open	486	349	KEI Industries	Top Picks	12-02-2019
Open	589	481	KEI Industries	Top Picks	23-05-2018
Open	508	433	KEI Industries	Top Picks	21-05-2018
Open	486	400	KEI Industries	Top Picks	25-01-2018
Open	207	167	KEI Industries	Top Picks	04-01-2017
Closed (27/05/2020)		2,425	Alkem Lab.	Top Picks	27-05-2020
Open	3,300	2,687	Alkem Lab.	Top Picks	17-04-2020
Closed (31/05/2018)		1978	Alkem Lab	Top Picks	31-05-2018
Open	2441	1700	Alkem Lab	Top Picks	01-12-2016
Closed (18/02/2018)	534	267	Asian Granito	Top Picks	17-10-2016
Closed (17/05/2018)		460	TV Today Network	Top Picks	17-05-2018
Open	603	297	TV Today Network	Top Picks	04-08-2016
Closed(30/01/2019)		162	DHFL	Fundamental	30-01-2019
Open	720	189	DHFL	Top Picks	05-04-2016
Closed(25/06/2018)		207	Navkar Corporation	Top Picks	25-06-2018
Open	265	207	Navkar Corporation	Top Picks	05-01-2016
Closed(09/12/2019)		813	Blue Star	Top Picks	09-12-2019
Open	867	357	Blue Star	Top Picks	08-12-2015
Closed(28/01/2020)		229	Siyaram Silk Mills	Fundamental	29-01-2020
Hold		337	Siyaram Silk Mills	Fundamental	06-06-2019
Open	851	186	Siyaram Silk Mills	Top Picks	30-10-2015

Research Team Tel: 022 - 39357800

E-mail: research@angelbroking.com

Angel Broking

Service Truly Personalized

Website: www.angelbroking.com

Powered By

DISCLAIMER:

Angel Broking Limited (hereinafter referred to as "Angel") is a registered Member of National Stock Exchange of India Limited, Bombay Stock Exchange Limited, Metropolitan Stock Exchange Limited, Multi Commodity Exchange of India Ltd and National Commodity & Derivatives Exchange Ltd It is also registered as a Depository Participant with CDSL and Portfolio Manager and Investment Adviser with SEBI. It also has registration with AMFI as a Mutual Fund Distributor. Angel Broking Limited is a registered entity with SEBI for Research Analyst in terms of SEBI (Research Analyst) Regulations, 2014 vide registration number INH00000164. Angel or its associates has not been debarred/ suspended by SEBI or any other regulatory authority for accessing /dealing in securities Market. Angel or its associates/analyst has not received any compensation / managed or co-managed public offering of securities of the company covered by Analyst during the past twelve months.

This document is solely for the personal information of the recipient, and must not be singularly used as the basis of any investment decision. Nothing in this document should be construed as investment or financial advice. Each recipient of this document should make such investigations as they deem necessary to arrive at an independent evaluation of an investment in the securities of the companies referred to in this document (including the merits and risks involved), and should consult their own advisors to determine the merits and risks of such an investment.

Reports based on technical and derivative analysis center on studying charts of a stock's price movement, outstanding positions and trading volume, as opposed to focusing on a company's fundamentals and, as such, may not match with a report on a company's fundamentals. Investors are advised to refer the Fundamental and Technical Research Reports available on our website to evaluate the contrary view, if any

The information in this document has been printed on the basis of publicly available information, internal data and other reliable sources believed to be true, but we do not represent that it is accurate or complete and it should not be relied on as such, as this document is for general guidance only. Angel Broking Limited or any of its affiliates/ group companies shall not be in any way responsible for any loss or damage that may arise to any person from any inadvertent error in the information contained in this report. Angel Broking Limited has not independently verified all the information contained within this document. Accordingly, we cannot testify, nor make any representation or warranty, express or implied, to the accuracy, contents or data contained within this document. While Angel Broking Limited endeavors to update on a reasonable basis the information discussed in this material, there may be regulatory, compliance, or other reasons that prevent us from doing so.

This document is being supplied to you solely for your information, and its contents, information or data may not be reproduced, redistributed or passed on, directly or indirectly.

Neither Angel Broking Limited, nor its directors, employees or affiliates shall be liable for any loss or damage that may arise from or in connection with the use of this information.