

Market Cues

Indian markets are likely to open positive tracking global indices and SGX Nifty.

The US stocks showed a strong move back to the upside during trading on Wednesday. The major averages more than offset Tuesday's losses, with the S&P 500 climbing back within striking distance of its record highs. The Dow rose 1.1 percent to 27,977and the Nasdaq surged by 2.1 percent 11,012.

UK stocks rose notably yesterday amid bets of domestic stimulus after data showed Britain's economy shrank by a fifth in the last quarter. The FTSE 100 rose by 0.9 percent to 6,208.

On domestic front, Indian sharesfell slightly on Wednesday after seeing broad gains in the last few sessions. Weak domestic factory output data and mixed global cues dampened investors' mood. The benchmark BSE Sensex dipped by 0.1 percent to 38,370.

News Analysis

Govt panel moots 2 formats for business responsibility reporting by firms

Detailed analysis on Pg2

Investor's Ready Reckoner

(2) Key Domestic & Global Indicators

• Stock Watch: Latest investment recommendations on 150+ stocks

Refer Pg7 onwards

Top Picks

Company	Sector	Rating	CMP (₹)	Target (₹)	Upside (%)
Persistent Systems	Others	Accumulate	975	1,085	11.3
IDFC First Bank	Bank	Accumulate	30	32	5.6
Britannia Inds	FMCG	Accumulate	3,879	4,220	8.8
Aarti Industries	Others	Accumulate	1,027	1,165	13.5

More Top Picks on Pg3

Domestic Indices	Chg (%)	(Pts)	(Close)
BSE Sensex	-0.1	-37	38,370
Nifty	-0.1	-14	11,308
Mid Cap	-0.3	-38	14,355
Small Cap	0.0	-3	13,834
Bankex	-0.1	-21	25,213

Global Indices	Chg (%)	(Pts)	(Close)
Dow Jones	1.1	290	27,977
Nasdaq	2.1	229	11,012
FTSE	0.9	88	6,208
Nikkei	0.4	94	22,844
Hang Seng	1.4	353	25,244
Shanghai Com	-0.6	-21	3,319

Advances / Declines	BSE	NSE
Advances	1,472	1,005
Declines	1,261	896
Unchanged	140	83

Volumes (₹ Cr)	
BSE	4,288
NSE	55,070

Net Inflows (₹ Cr)	Net	Mtd	Ytd
FII	1,306	2,273	-3,211
*MFs	-66	-2,329	18,109

Top Gainers	Price (₹)	Chg (%)
IFCI	8	17.8
IDFC	26	15.8
ARVIND	34	12.6
KPRMILL	495	10.2
INDIGO	1035	10.1

Top Losers	Price (₹)	Chg (%)
HINDZINC	232	-6.2
RESPONIND	93	-10.8
RCF	50	-5.6
CAPPL	510	-4.8
KRBL	296	-4.7

As on Aug 12, 2020



News Analysis

Govt panel moots 2 formats for business responsibility reporting by firms

In efforts to have a single source for all non-financial disclosures by corporates, a government-appointed panel has made various proposals on business responsibility reporting, incGovt-appointed panel proposes 2 formats for business responsibility reporting by cosluding putting in place two formats for disclosing information.

The committee, constituted by the Ministry of Corporate Affairs in 2018, has proposed that the Business Responsibility Report should be called as the Business Responsibility and Sustainability Report (BRSR). As per the report, reporting may be done by top 1,000 listed companies in terms of their market capitalisation or as prescribed by markets regulator Sebi.

Economic and Political News

- China extends anti-dumping tariff on Indian fibre optic product for 5 years
- India's gem, jewellery exports shrink 38% in July on weak global demand
- Govt allows sale, registration of EVs without pre-fitted batteries

Corporate News

- Air India to shut five European stations to cut costs in Covid times
- NCLAT rejects plea to start insolvency proceedings against Tata Chemicals
- Coal India seeks 15% concession from railways for coal transportation
- Premiums of non-life insurers rise 18.4% to Rs 17,011 cr in July
- India Inc's foreign loans fall 35% on Future Retail default, shaky economy



Quarterly Bloomberg Brokers Consensus Estimate

Bharat Petroleum Corporation Ltd – Aug 13, 2020

Particulars (₹ cr)	1QFY21E	1QFY20	y-o-y (%)	4QFY20	q-o-q (%)
Sales	42,163	76,318	-44.8	68,991	-38.9
EBIDTA	2,846	2,180	30.5	-619	-559.7
%	6.7	2.9		-0.9	
PAT	1,505	1,075	40.0	-1,361	

Hero Motocorp Ltd – Aug 13, 2020

Particulars (₹ cr)	1QFY21E	1QFY20	y-o-y (%)	4QFY20	q-o-q (%)
Sales	2,756	8,030	-65.7	6,238	-55.8
EBIDTA	94	1,158	-91.9	660	-85.8
%	3.4	14.4		10.6	
PAT	82	1,257	-93.5	621	-86.8

Eicher Motors Ltd - Aug 13, 2020

Particulars (₹ cr)	1QFY21E	1QFY20	y-o-y (%)	4QFY20	q-o-q (%)
Sales	791	2,382	-66.8	2,208	-64.2
EBIDTA	29	614	-95.3	418	-93.1
%	4%	26%		20%	
PAT	-19	452		304	

GAIL India Ltd – Aug 13, 2020

Particulars (₹ cr)	1QFY21E	1QFY20	y-o-y (%)	4QFY20	q-o-q (%)
Sales	13,940	18,467	-24.5	17,923	-22.2
EBIDTA	1,644	2,358	-30.3	2,842	-42.2
%	12%	13%		20%	
PAT	1,041	1,502	-30.7	4,728	-78.0

Grasim Industries Ltd – Aug 13, 2020

Particulars (₹ cr)	1QFY21E	1QFY20	y-o-y (%)	4QFY20	q-o-q (%)
Sales	2,329	5,001	-53.4	4,312	-46.0
EBIDTA	57	844	-93.3	376	-84.9
%	2%	17%		20%	
PAT	-136	202		357	



Top Picks

Company	Market Cap (₹ Cr)	CMP (₹)	Target (₹)	Upside (%)	Rationale
Bharti Airtel	2,99,265	549	672	22.5	Telecom operators have increased tariffs by ~35% in Nov'19. There is a possibility of another round of tariff hikes by telecom companies in FY21 given that tariffs are still very low. If Vodafone Idea goes out of business, Bharti would benefit significantly from addition of subscribers.
Britannia Industries	91,716	3,810	4,220	10.8	BRIT has an overall distribution reach of 5.5 million outlets. BRIT has narrowed the gap with the No. 1 player. The gap with the largest distributed brand is now just 0.8 million outlets which it expects to bridge soon and thereby become the largest player over the medium to long term.
Reliance Ind.	14,00,854	2,128	2,277	7.0	Reliance Industries Ltd. (RIL) is India's largest company with a dominant presence in Refining, Petrochemicals, Telecom and Retail businesses. Telecom business to witness robust growth over next few years due to tariff hikes and shift of subscribers from Vodafone Idea to other telecom players.
PI Industries	28,400	1,872	2,416	29.1	Market leader in fast growing custom manufacturing space catering to lading agrochemical companies globally
Galaxy Surfactants	6,124	1,727	1,800	4.2	Leader in surfactant business catering to the FMCG space with increasing share of speciality care products
Aarti Industries	17,682	1,015	1,165	14.8	Aarti Industries is well diversified across product, customer, geography and end user industry. Significant opportunity for Aarti will arise from from environmental related issues in China and companies looking to diversify supply chains.
Dr. Reddy Lab	75,095	4,517	5,000	10.7	Company has a very strong product portfolio with 55%-65% of its revenue coming from it's chronic which is a high growth segment and will be least impacted due to lockdown globally.
ICICI Bank	2,37,552	367	410	11.8	The Ability to raise sufficient liquidity at Low cost would be The key criteria for banks to navigate the current situation,. ICICI Bank is clearly better positioned in the liability side (in Q4FY20, Deposit grew 18% yoy and CASA ratio of 45%). ICICI Bank is trading (Core Banking Business – 1.1x FY22ABV) at a significant discount to historical average.
HDFC Ltd	3,25,135	1,815	2,075	14.3	The sufficient liquidity at low cost would be the key criteria for NBFC/Bank to navigate the current situation, as asset side inflow is limited due to moratorium. HDFC Ltd is able to raise fund at competitive rate owing to strong operating metrics, experienced Management and industry.
L&T Infotech	43,551	2,497	2,838	13.6	We expect the company to post revenue/EBITDA/PAT growth of 6.7%/8.4%/4.8% between FY19-FY22 despite Covid-19 outbreak impacting FY21 numbers. We expect limited impact of Covid-19 outbreak on LTI as most IT companies have already shifted ~90% of employees to work from home.



Continued....

Company	Market Cap (₹ Cr)	CMP (₹)	Targe l (₹)	Upside (%)	Rationale
Swaraj Engine	1,837	1,514	1,665	10.0	Swaraj Engines is engaged in the business of manufacturing diesel engines and hi-tech engine components. Diesel Engines are specifically designed for tractor application. Going forward, we expect recovery in the tractor industry (due to robust Rabi crop production, hike in MSP & the forecast of a normal monsoon) will benefit players like Swaraj Engines.
IDFC First Bank	17,584	31	32	3.2	We believe efforts to built liability franchise, fresh capital infusion and provision taken on wholesale book will help to tide over this difficult time. The IDFC First Bank is trading (0.7 x FY22ABV) at a significant discount to historical average valuations.
Endurance Tech.	13,871	986	1,110	12.6	Post Covid19, evolving consumer preference for lower ticket priced means of private transport amid pressurized incomes & awareness around social distancing are expected to act as tailwinds for domestic 2-Ws in India, 4-Ws across developed nations.
Persistent Systems	7,416	970	1,085	11.8	Company has won a large deal during the quarter which will ramp up over the next few quarters. We expect the company to post revenue/EBITDA/PAT growth of 11.6%/21.4%/19.7% between FY20-FY22 given negligible impact of Covid-19 on FY21 numbers strong deal wins, ramp up of existing projects along with margins expansion.
Zensar Technologies	3,951	175	204	16.4	Company was adversely impacted in FY2020 due to ramp down in the retail and consumer group segment. However Company has won deals worth USD 150mn during the quarter and management has said that the deal pipeline is very strong at USD 1.5bn as compared to USD 1.0bn a quarter ago. We expect the company to post revenue/EBITDA/PAT growth of 4.5%/17.8%/19.7% between FY20-FY22 given that the worst is over for the company in terms of client ramp downs.
Alembic Pharma	21,154	1,076	1,400	30.1	Expected to gain market share from the current market share of 1.5% of Indian Pharmaceutical market(IPM). We expect ApII Ltd to grow its top line by 15-17% in the upcoming years. Company has incurred large capex in infrastructure in the last couple of years.

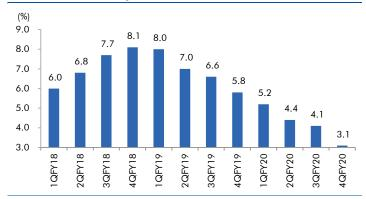
Fundamental Call

Company	Market Cap (₹ Cr)	CMP (₹)	Target (₹)	Upside (%)	Rationale
Jindal Steel & Power Limited	21,339	209	NA	NA	We expect JSPL's top line to grow at 27% CAGR over FY19-FY20 on the back of strong steel demand and capacity addition. On the bottom line front, we expect JSPL to turn in to profit by FY19 on back of strong operating margin improvement.



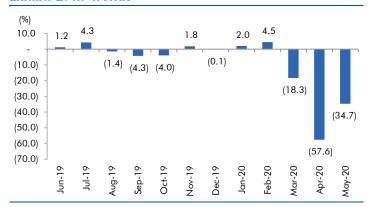
Macro watch

Exhibit 1: Quarterly GDP trends



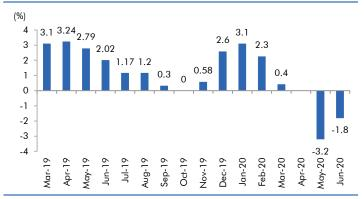
Source: CSO, Angel Research

Exhibit 2: IIP trends



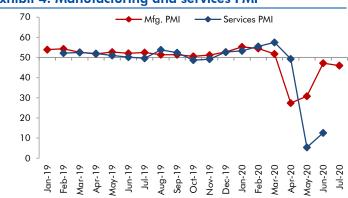
Source: MOSPI, Angel Research

Exhibit 3: Monthly WPI inflation trends



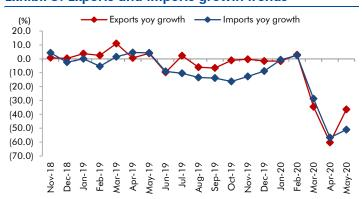
Source: MOSPI, Angel Research

Exhibit 4: Manufacturing and services PMI



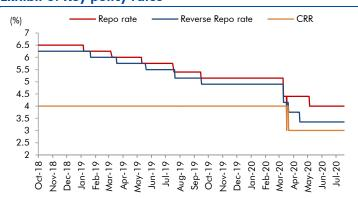
Source: Market, Angel Research; Note: Level above 50 indicates expansion

Exhibit 5: Exports and imports growth trends



Source: Bloomberg, Angel Research As of 04 Aug, 2020

Exhibit 6: Key policy rates

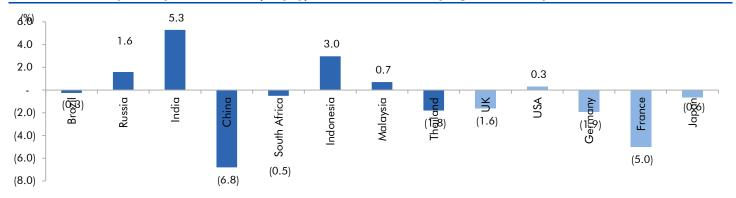


Source: RBI, Angel Research



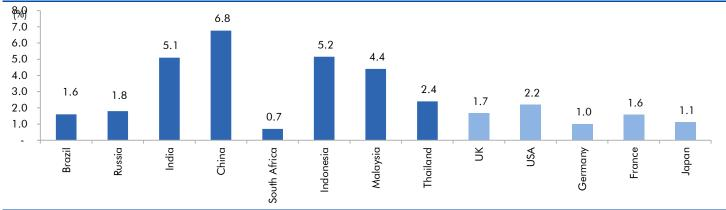
Global watch

Exhibit 1: Latest quarterly GDP Growth (%, yoy) across select developing and developed countries



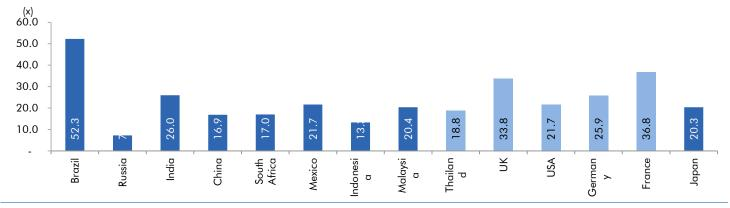
Source: Bloomberg, Angel Research As of 04 Aug, 2020

Exhibit 2: 2017 GDP Growth projection by IMF (%, yoy) across select developing and developed countries



Source: IMF, Angel Research As of 04 Aug, 2020

Exhibit 3: One year forward P-E ratio across select developing and developed countries



Source: IMF, Angel Research As of 04 Aug, 2020

Exhibit 4: Relative performance of indices across globe

				Returns (%)
Country	Name of index	Closing price	1M	3M	1YR
Brazil	Bovespa	102912	6.4	30.5	2.8
Russia	Micex	2911	3.9	9.7	8.7
India	Nifty	10968	3.4	18.0	1.0
China	Shanghai Composite	3354	6.4	16.5	18.9
South Africa	Тор 40	51368	2.1	2.8	2.7
Mexico	Mexbol	37019	-1.9	1.1	-8.4
Indonesia	LQ45	779	1.2	12.9	-20.2
Malaysia	KLCI	1588	0.8	15.4	-1.7
Thailand	SET 50	851	-6.3	-0.7	-22.6
USA	Dow Jones	26428	0.5	11.3	2.8
UK	FTSE	5897	-4.2	0.8	-18.4
Japan	Nikkei	22151	-0.7	12.6	6.9
Germany	DAX	12313	-1.7	17.6	5.6
France	CAC	4783	-4.5	9.3	-8.7

Source: Bloomberg, Angel Research As of 04 Aug, 2020

Exhibit 7: Historical Angel Top Picks/Fundamental Calls

stems 885 1,085 Open ogies 155 204 Open gines 1290 1,665 Open Tech 838 1015 Open Bank 25.6 32 Open Bank 423 Closed(14/07/2020)		1,017	Alembic Pharma	Top Picks	0.4.00.0000
ogies 155 204 Open gines 1290 1,665 Open Tech 838 1015 Open Bank 25.6 32 Open Bank 423 Closed(14/07/2020)	1,085				04-08-2020
gines 1290 1,665 Open Tech 838 1015 Open Bank 25.6 32 Open Bank 423 Closed(14/07/2020)		885	Persistent Systems	Top Picks	29-07-2020
Tech 838 1015 Open Bank 25.6 32 Open Bank 423 Closed(14/07/2020)	204	155	Zensar Technologies	Top Picks	29-07-2020
Bank 25.6 32 Open Bank 423 Closed(14/07/2020)	1,665	1290	Swaraj Engines	Top Picks	08-06-2020
Bank 423 Closed(14/07/2020)	1015	838	Endurance Tech	Top Picks	08-06-2020
,	32	25.6	IDFC First Bank	Top Picks	08-06-2020
Bank 424 500 Open		423	Axis Bank	Top Picks	14-07-2020
	500	424	Axis Bank	Top Picks	03-06-2020
nance 3,255 Closed(21/07/2020)		3,255	Bajaj Finance	Top Picks	21-07-2020
nance 3,027 3,550 Open	3,550	3,027	Bajaj Finance	Top Picks	24-06-2020
nance 2,455 3,000 Open	3,000	2,455	Bajaj Finance	Top Picks	03-06-2020
s Ltd 1,110 Closed(03/08/2020)		1,110	Escorts Ltd	Top Picks	03-08-2020
s Ltd 970 1,150 Open	1,150	970	Escorts Ltd	Top Picks	01-06-2020
C Ltd 1,756 1,950 Open	1,950	1,756	HDFC Ltd	Top Picks	01-06-2020
y Lab 4,516 5,000 Open	5,000	4,516	Dr. Reddy Lab	Top Picks	30-06-2020
y Lab 3,877 Open		3,877	Dr. Reddy Lab	Top Picks	28-05-2020
ritech 573 Closed(27/05/2020)		573	Dhanuka Agritech	Top Picks	27-05-2020
ritech 482 589 Open	589	482	Dhanuka Agritech	Top Picks	16-05-2020
ritech 438 520 Open	520	438	Dhanuka Agritech	Top Picks	07-05-2020
stries 1,947 2,416 Open	2,416	1,947	PI Industries	Top Picks	07-08-2020
stries 1,507 2,087 Open	2,087	1,507	PI Industries	Top Picks	24-04-2020
tants 1,576 1,800 Open	1,800	1,576	Galaxy Surfactants	Top Picks	07-07-2020
tants 1,600 1,750 Open	1,750	1,600	Galaxy Surfactants	Top Picks	03-07-2020
tants 1,394 1,610 Open	1,610	1,394	Galaxy Surfactants	Top Picks	24-04-2020
ostries 926 1,165 Open	1,165	926	Aarti Industries	Top Picks	05-07-2020
stries 1,111 1,284 Open	1,284	1,111	Aarti Industries	Top Picks	29-04-2020
stries 1,018 1,164 Open	1,164	1,018	Aarti Industries	Top Picks	27-04-2020
stries 929 1,084 Open	1,084	929	Aarti Industries	Top Picks	24-04-2020
e Ind. 1,878 2,277 Open	2,277	1,878	Reliance Ind.	Top Picks	11-07-2020
e Ind. 1,747 1,937 Open	1,937	1,747	Reliance Ind.	Top Picks	22-06-2020
e Ind. 1,441 1,748 Open	1,748	1,441	Reliance Ind.	Top Picks	20-05-2020
e Ind. 1,430 1,626 Open	1,626	1,430	Reliance Ind.	Top Picks	28-04-2020
e Ind. 1,372 1,520 Open	1,520	1,372	Reliance Ind.	Top Picks	24-04-2020
e Ind. 1,205 1,412 Open	1,412	1,205	Reliance Ind.	Top Picks	17-04-2020
a Ind. 3,194 3,550 Open	3,550	3,194	Britannia Ind.	Top Picks	28-04-2020
a Ind. 2,832 3,320 Open	3,320	2,832	Britannia Ind.	Top Picks	16-04-2020
India 450 Closed(06/05/2020)		450	Dabur India	Top Picks	06-05-2020
India 501 570 Open	570	501	Dabur India	Top Picks	16-04-2020
fosys 708 Closed on(08/06/2020)		708	Infosys	Top Picks	08-06-2020
nfosys 625 841 Open	841	625	Infosys	Top Picks	16-04-2020
otech 2,338 2,611 Open	2,611	2,338	L&T Infotech	Top Picks	22-07-2020
otech 2,054 Open		2,054	L&T Infotech	Fundamental	08-07-2020
	2,038	1,787	L&T Infotech	Top Picks	26-05-2020
	1,803	1,493	L&T Infotech	Top Picks	16-04-2020
		1,462	Dr.Lal Path Labs	Top Picks	09-04-2020
Labs 1,384 1,768 Open	1,768	1,384	Dr.Lal Path Labs	Top Picks	06-04-2020
		2,037	Ipca Labs	Top Picks	12-08-2020
	2,400		Ipca Labs	Top Picks	04-08-2020

August 13, 2020



06-04-2020	Top Picks	Ipca Labs	1,332	1,900	Open
05-07-2020	Top Picks	Bharti Airtel	581	672	Open
12-05-2020	Top Picks	Bharti Airtel	560	629	Open
16-04-2020	Top Picks	Bharti Airtel	510	594	Open
09-04-2020	Top Picks	Bharti Airtel	462	543	Open
06-04-2020	Top Picks	Bharti Airtel	421	492	Open

Exhibit 8: Historical Angel Top Picks/Fundamental Calls

Current Status	Target/Revised Price	Reco Price	Stocks	Top Picks/Fundamental	Date Added
Closed on(08/06/2020)		10150	P&G Hygiene	Top Picks	08-06-2020
Open	12,230	11,128	P&G Hygiene	Top Picks	16-04-2020
Open	11,670	10,161	P&G Hygiene	Top Picks	02-04-2020
Closed on(08/06/2020)		17,160	Nestle India	Top Picks	08-06-2020
Open	20,687	16,848	Nestle India	Top Picks	09-04-2020
Open	17,355	15,091	Nestle India	Top Picks	30-03-2020
Closed on(08/07/2020		2,185	Hindustan Unilever	Top Picks	08-07-2020
Open	2,364	2,088	Hindustan Unilever	Top Picks	08-05-2020
Closed on(04/05/2020)		2,121	Hindustan Unilever	Top Picks	04-05-2020
Open	3,080	2,459	Hindustan Unilever	Top Picks	09-04-2020
Open	2,461	2,140	Hindustan Unilever	Top Picks	30-03-2020
Closed on(29/07/2020		1,413	Colgate Palmolive	Top Picks	29-07-2020
Open	1,772	1,556	Colgate Palmolive	Top Picks	28-04-2020
Open	1,680	1,341	Colgate Palmolive	Top Picks	09-04-2020
Open	1,450	1,241	Colgate Palmolive	Top Picks	06-04-2020
Open	1,325	1,152	Colgate Palmolive	Top Picks	30-03-2020
Closed(13/07/2020)		2,232	Avenue Supermart	Top Picks	13-07-2020
Open	2,735	2,300	Avenue Supermart	Top Picks	09-04-2020
Open	2,395	2,038	Avenue Supermart	Top Picks	30-03-2020
Closed(07/05/2020)		1,610	Asian Paints	Top Picks	07-05-2020
Open	2,131	1,852	Asian Paints	Top Picks	28-04-2020
Open	1,981	1,610	Asian Paints	Top Picks	09-04-2020
Open	2,118	1,864	Asian Paints	Top Picks	11-03-2020
Closed(21/04/2020)		3,409	Ultratech Cement	Fundamental	21-04-2020
Hold	5,373	3,148	Ultratech Cement	Fundamental	30-03-2020
Open	5,373	4,481	Ultratech Cement	Top Picks	30-10-2019
Closed(28/07/2020)		914	Larsen Toubro	Top Picks	28-07-2020
Open	1,093	951	Larsen Toubro	Top Picks	01-06-2020
Closed(25/02/2020)		1,250	Larsen Toubro	Top Picks	25-02-2020
Open	1,689	1,365	Larsen Toubro	Top Picks	29-10-2019
Closed(22/05/2020)		4,235	Hawkins Cooker	Top Picks	22-05-2020
Open	5,500	3,860	Hawkins Cooker	Top Picks	06-04-2020
Open	4,732	4,332	Hawkins Cooker	Top Picks	28-01-2020
Open	4,353	3,591	Hawkins Cooker	Top Picks	13-01-2020
Closed(24/04/2020)		27	Inox Wind	Fundamental	24-04-2020
Hold		55	Inox Wind	Fundamental	06-06-2019
Open	127	107	Inox Wind	Top Picks	10-08-2018
Closed(08/11/2019)		6075	TTK Prestige	Top Picks	08-11-2019
Open	8,200	7,206	TTK Prestige	Top Picks	30-11-2018
Open	7,500	6,206	TTK Prestige	Top Picks	09-08-2018
Closed(07/10/2019)	·	460	Aurobindo Pharma	Fundamental	07-10-2019

August 13, 2020



26-09-2019	Fundamental	Aurobindo Pharma	610		Hold
07-09-2019	Top Picks	Aurobindo Pharma	759	870	Open
06-07-2018	Top Picks	Aurobindo Pharma	603	780	Open

Source: Company, Angel Research

Exhibit 9: Historical Angel Top Picks/Fundamental Calls

Current Status	Target/Revised Price	Reco Price	Stocks	Top Picks/Fundamental	Date Added
Closed(15/04/2020)		121	RBL Bank	Top Picks	15-04-2020
Hold		227	RBL Bank	Top Picks	11-03-2020
Open	410	312	RBL Bank	Top Picks	31-10-2019
Open	650	500	RBL Bank	Top Picks	22-07-2019
Open	775	649	RBL Bank	Top Picks	04-04-2019
Open	690	626	RBL Bank	Top Picks	30-08-2018
Open	670	565	RBL Bank	Top Picks	06-07-2018
Closed(02/12/2019)		64	Yes Bank	Fundamental	02-12-2019
Hold		98	Yes Bank	Fundamental	18-07-2019
Hold		168	Yes Bank	Fundamental	30-04-2019
Open	280	214	Yes Bank	Top Picks	25-01-2019
Open	435	370	Yes Bank	Top Picks	27-07-2019
Open	418	348	Yes Bank	Top Picks	06-07-2018
Hold		94	Jindal Steel & Power	Fundamental	05-10-2019
Open	250	152	Jindal Steel & Power	Top Picks	24-05-2019
Open	249	135	Jindal Steel & Power	Top Picks	07-02-2019
Open	320	175	Jindal Steel & Power	Top Picks	15-11-2018
Open	350	222	Jindal Steel & Power	Top Picks	30-06-2018
Closed(15/04/2020)		685	Shriram Transport Finance Com	Top Picks	15-04-2020
Hold		987	Shriram Transport Finance Com	Top Picks	11-03-2020
Open	1410	1,047	Shriram Transport Finance Com	Top Picks	05-02-2020
Open	1,410	1,090	Shriram Transport Finance Com	Top Picks	20-06-2018
Open	1,410	1,156	Shriram Transport Finance Com	Top Picks	20-06-2018
Open	1,764	1,466	Shriram Transport Finance Com	Top Picks	20-06-2018
Closed(26/05/2020)		1,265	Bata India	Top Picks	26-05-2020
Open	1,561	1,240	Bata India	Top Picks	09-04-2020
Open	1,650	1,190	Bata India	Top Picks	06-04-2020
Open	1,800	1,411	Bata India	Top Picks	12-03-2020
Closed(06/02/2020)		1,856	Bata India	Fundamental	06-02-2020
Hold	1,865	1,538	Bata India	Fundamental	03-09-2019
Open	1,525	1,310	Bata India	Top Picks	03-08-2019
Open	1,479	1,189	Bata India	Top Picks	13-02-2019
Open	1,243	1,008	Bata India	Top Picks	03-11-2018
Open	1,007	918	Bata India	Top Picks	30-07-2018
Open	955	842	Bata India	Top Picks	23-07-2018
Open	948	862	Bata India	Top Picks	01-07-2018
Open	896	779	Bata India	Top Picks	18-06-2018
Closed(16/04/2020)		1,116	Amber Enterprises	Fundamental	16-04-2020
Hold	1,830	1,221	Amber Enterprises	Fundamental	30-03-2020
Open	1,830	1,540	Amber Enterprises	Top Picks	31-01-2020
Hold	,	1,209	Amber Enterprises	Fundamental	09-01-2020
Open	1100	901	Amber Enterprises	Top Picks	25-09-2019
Open	910	637	Amber Enterprises	Top Picks	16-02-2019
- F 6	1135	939	Amber Enterprises	Top Picks	08-08-2018

August 13, 2020



14-06-2018 Top Picks Amber Enterprises 1,026 1,230 Open

Source: Company, Angel Research

Exhibit 10: Historical Angel Top Picks/Fundamental Calls

Current Status	Target/Revised Price	Reco Price	Stocks	Top Picks/Fundamental	Date Added
Closed(07/11/2019)		580	M&M	Top Picks	07-11-2019
Open	724	550	M&M	Top Picks	09-08-2019
Open	850	626	M&M	Top Picks	15-02-2019
Open	1050	918	M&M	Top Picks	07-06-2018
Open	990	860	M&M	Top Picks	04-05-2018
Closed(22/01/2020)		1244	HDFC Bank	Fundamental	22-01-2020
Hold	1390	1278	HDFC Bank	Fundamental	20-01-2020
Open	1390	1241	HDFC Bank	Top Picks	23-10-2019
Open	2620	2264	HDFC Bank	Top Picks	23-07-2019
Open	2500	2145	HDFC Bank	Top Picks	22-01-2019
Open	2350	2158	HDFC Bank	Top Picks	24-07-2018
Open	2315	1944	HDFC Bank	Top Picks	02-05-2018
Closed(17/08/2018)	1016	573	Matrimony.com Ltd	Top Picks	04-05-2018
Open	984	781	Matrimony.com Ltd	Top Picks	20-04-2018
Closed(31/01/2020)		138	Parag Milk Foods Limited	Top Picks	31-01-2020
Open	200	149	Parag Milk Foods Limited	Top Picks	25-10-2019
Open	306	190	Parag Milk Foods Limited	Top Picks	07-08-2019
Open	359	211	Parag Milk Foods Limited	Top Picks	12-02-2019
Open	330	256	Parag Milk Foods Limited	Top Picks	06-11-2018
Open	410	310	Parag Milk Foods Limited	Top Picks	15-05-2018
Open	333	249	Parag Milk Foods Limited	Top Picks	16-04-2018
Closed(26/05/2020)		3,732	GMM Pfaudler Limited	Fundamental	26-05-2020
Hold	3,437	2,597	GMM Pfaudler Limited	Fundamental	06-04-2020
Open	3,437	2,528	GMM Pfaudler Limited	Top Picks	29-02-2020
Hold	3,437	3,255	GMM Pfaudler Limited	Fundamental	19-02-2020
Open	3,437	2,925	GMM Pfaudler Limited	Top Picks	07-02-2020
Hold		2,979	GMM Pfaudler Limited	Fundamental	04-02-2020
Open	2,864	2,528	GMM Pfaudler Limited	Top Picks	29-01-2020
Hold		1,986	GMM Pfaudler Limited	Fundamental	15-01-2020
Open	2059	1688	GMM Pfaudler Limited	Top Picks	19-11-2019
Open	1740	1520	GMM Pfaudler Limited	Top Picks	23-09-2019
Open	1570	1470	GMM Pfaudler Limited	Top Picks	11-06-2019
Open	1400	1265	GMM Pfaudler Limited	Top Picks	13-03-2019
Open	1,287	1,170	GMM Pfaudler Limited	Top Picks	27-08-2018
Open	1,200	1,024	GMM Pfaudler Limited	Top Picks	18-08-2018
Open	1,100	984	GMM Pfaudler Limited	Top Picks	07-08-2018
Open	1,020	932	GMM Pfaudler Limited	Fundamental	29-06-2018
Open	900	818	GMM Pfaudler Limited	Fundamental	14-05-2018
Open	861	712	GMM Pfaudler Limited	Fundamental	06-04-2018
Closed(06/12/2019)		75	Ashok Leyland	Fundamental	06-12-2019
Hold		70	Ashok Leyland	Fundamental	06-06-2019
Open	156	128	Ashok Leyland	Top Picks	17-08-2018
Closed (26/04/2018)	163	139	Ashok Leyland Ltd	Fundamental	07-03-2018

Market Outlook
August 13, 2020





Exhibit 11: Historical Angel Top Picks/Fundamental Calls

Current Status	Target/Revised Price	Reco Price	Stocks	Top Picks/Fundamental	Date Added
Closed(16/12/2019)		160	Greenply Industries	Fundamental	16-12-2019
Open	364	256	Greenply Industries	Fundamental	31-05-2018
Open	395	340	Greenply Industries	Fundamental	03-03-2018
Closed(16/04/2020)		402	Safari Industries	Fundamental	16-04-2020
Hold	492	392	Safari Industries	Fundamental	30-03-2020
Open	492	328	Safari Industries	Top Picks	24-03-2020
Open	807	623	Safari Industries	Top Picks	43816
Open	1,071	974	Safari Industries	Top Picks	27-08-2018
Open	1,000	868	Safari Industries	Top Picks	14-08-2018
Open	870	788	Safari Industries	Top Picks	07-08-2018
Open	800	693	Safari Industries	Top Picks	16-07-2018
Open	750	651	Safari Industries	Top Picks	16-04-2018
Open	650	532	Safari Industries	Top Picks	21-02-2018
Closed (31/05/2018)		348	HSIL Ltd	Top Picks	31-05-2018
Open	510	433	HSIL Ltd	Top Picks	16-02-2018
Closed(04/11/2019)		2500	Elantas Beck India Ltd.	Fundamental	04-11-2019
Open	2500	2155	Elantas Beck India Ltd.	Fundamental	07-02-2018
Open	410	342	ICICI Bank	Fundamental	01-06-2020
Closed(05/05/2020)		340	ICICI Bank	Fundamental	05-05-2020
Hold	440	311	ICICI Bank	Fundamental	01-04-2020
Open	590	497	ICICI Bank	Top Picks	02-03-2020
Hold	590	536	ICICI Bank	Fundamental	27-01-2020
Open	590	526	ICICI Bank	Top Picks	09-12-2019
Open	532	437	ICICI Bank	Top Picks	29-10-2019
Open	490	431	ICICI Bank	Top Picks	25-05-2019
Open	460	343	ICICI Bank	Top Picks	15-02-2019
Open	411	307	ICICI Bank	Top Picks	30-07-2018
Open	416	352	ICICI Bank	Top Picks	01-02-2018
Closed(06/03/2020)		75	Aditya Birla Capital	Fundamental	06-03-2020
Open	118	93	Aditya Birla Capital	Fundamental	06-09-2019
Open	118	89	Aditya Birla Capital	Top Picks	09-08-2019
Open	130	102	Aditya Birla Capital	Top Picks	04-06-2019
Open	218	167	Aditya Birla Capital	Top Picks	01-02-2018
Closed (25/06/2020)		242	CCL Products	Fundamental	25-06-2020
Open	360	278	CCL Products	Fundamental	04-01-2018
Closed (29/01/2020)		1,449	Nilkamal Ltd	Fundamental	03-01-2018
Open	2178	1880	Nilkamal Ltd	Fundamental	03-01-2018
Closed (15/01/2018)	850	693	Capital First Ltd	Fundamental	01-01-2018
Closed	247	205	Shreyans Industries Ltd	Fundamental	30-12-2017
Closed (09/05/2018)	160		Prism Cement Ltd	Fundamental	09-05-2018
	131	118	Prism Cement Ltd	Fundamental	21-12-2017
Closed (17/01/2018)	114	92	Menon Bearings Limited	Fundamental	18-12-2017
Closed (09/02/2018)	244	188	Ruchira Papers Ltd.	Top Picks	14-12-2017
Closed(17/05/2018)		280	Century Plyboards India	Top Picks	17-05-2018
Open	400	317	Century Plyboards India	Top Picks	28-11-2017
Closed(18/06/2018)		85	LT Foods	Top Picks	19-12-2017
	96	74	LT Foods	Top Picks	06-11-2017



Exhibit 12: Historical Angel Top Picks/Fundamental Calls

Current Status	Target/Revised Price	Reco Price	Stocks	Top Picks/Fundamental	Date Added
Closed (01/12/2017)	1277	1111	Endurance Technologies Ltd	Fundamental	16-10-2017
Closed (30/01/2020)		154	GIC Housing	Fundamental	30-01-2020
Hold		252	GIC Housing	Fundamental	06-06-2019
Open	655	533	GIC Housing	Top Picks	11-09-2017
Closed (28/01/2020)		29	Music Broadcast Limited	Fundamental	28-01-2020
Hold		58	Music Broadcast Limited	Fundamental	06-06-2019
Open	475	404	Music Broadcast Limited	Top Picks	10-10-2017
Open	434	368	Music Broadcast Limited	Top Picks	20-07-2017
Closed (30/6/2020)		65.5	L&T Finance Holdings Ltd	Fundamental	30-06-2020
Open	210	171	L&T Finance Holdings Ltd	Fundamental	03-05-2018
Closed (28/8/2017)	179	149	L&T Finance Holdings Ltd	Fundamental	07-07-2017
Closed (1/3/2018)	564	478	Syngene International	Fundamental	06-07-2017
Closed(28/01/2020)		7,065	Maruti	Top Picks	28-01-2020
Open	7,783	5558	Maruti	Top Picks	30-07-2019
Open	8,552	6705	Maruti	Top Picks	29-10-2018
Open	10820	9315	Maruti	Top Picks	27-07-2017
Closed (12/03/2018)	100	127	Karur Vysya Bank	Top Picks	05-06-2017
Closed (16/04/2020)		279	KEI Industries	Fundamental	16-04-2020
Hold	400	295	KEI Industries	Fundamental	06-04-2020
Open	400	257	KEI Industries	Top Picks	19-03-2020
Open	658	517	KEI Industries	Top Picks	21-01-2020
Hold		542	KEI Industries	Fundamental	13-11-2019
Open	556	464	KEI Industries	Top Picks	07-08-2019
Open	486	349	KEI Industries	Top Picks	12-02-2019
Open	589	481	KEI Industries	Top Picks	23-05-2018
Open	508	433	KEI Industries	Top Picks	21-05-2018
Open	486	400	KEI Industries	Top Picks	25-01-2018
Open	207	167	KEI Industries	Top Picks	04-01-2017
Closed (27/05/2020)		2,425	Alkem Lab.	Top Picks	27-05-2020
Open	3,300	2,687	Alkem Lab.	Top Picks	17-04-2020
Closed (31/05/2018)		1978	Alkem Lab	Top Picks	31-05-2018
Open	2441	1700	Alkem Lab	Top Picks	01-12-2016
Closed (18/02/2018)	534	267	Asian Granito	Top Picks	17-10-2016
Closed (17/05/2018)		460	TV Today Network	Top Picks	17-05-2018
Open	603	297	TV Today Network	Top Picks	04-08-2016
Closed(30/01/2019)		162	DHFL	Fundamental	30-01-2019
Open	720	189	DHFL	Top Picks	05-04-2016
Closed(25/06/2018)		207	Navkar Corporation	Top Picks	25-06-2018
Open	265	207	Navkar Corporation	Top Picks	05-01-2016
Closed(09/12/2019)		813	Blue Star	Top Picks	09-12-2019
Open	867	357	Blue Star	Top Picks	08-12-2015
Closed(28/01/2020)		229	Siyaram Silk Mills	Fundamental	29-01-2020
Hold		337	Siyaram Silk Mills	Fundamental	06-06-2019
Open	851	186	Siyaram Silk Mills	Top Picks	30-10-2015

August 13, 2020



Research Team Tel: 022 - 39357800 E-mail: research@angelbroking.com Website: www.angelbroking.com

DISCLAIMER:

Angel Broking Limited (hereinafter referred to as "Angel") is a registered Member of National Stock Exchange of India Limited, Bombay Stock Exchange Limited, Metropolitan Stock Exchange Limited, Multi Commodity Exchange of India Ltd and National Commodity & Derivatives Exchange Ltd It is also registered as a Depository Participant with CDSL and Portfolio Manager and Investment Adviser with SEBI. It also has registration with AMFI as a Mutual Fund Distributor. Angel Broking Limited is a registered entity with SEBI for Research Analyst in terms of SEBI (Research Analyst) Regulations, 2014 vide registration number INH000000164. Angel or its associates has not been debarred/ suspended by SEBI or any other regulatory authority for accessing /dealing in securities Market. Angel or its associates/analyst has not received any compensation / managed or co-managed public offering of securities of the company covered by Analyst during the past twelve months.

This document is solely for the personal information of the recipient, and must not be singularly used as the basis of any investment decision. Nothing in this document should be construed as investment or financial advice. Each recipient of this document should make such investigations as they deem necessary to arrive at an independent evaluation of an investment in the securities of the companies referred to in this document (including the merits and risks involved), and should consult their own advisors to determine the merits and risks of such an investment.

Reports based on technical and derivative analysis center on studying charts of a stock's price movement, outstanding positions and trading volume, as opposed to focusing on a company's fundamentals and, as such, may not match with a report on a company's fundamentals. Investors are advised to refer the Fundamental and Technical Research Reports available on our website to evaluate the contrary view, if any

The information in this document has been printed on the basis of publicly available information, internal data and other reliable sources believed to be true, but we do not represent that it is accurate or complete and it should not be relied on as such, as this document is for general guidance only. Angel Broking Limited or any of its affiliates/ group companies shall not be in any way responsible for any loss or damage that may arise to any person from any inadvertent error in the information contained in this report. Angel Broking Limited has not independently verified all the information contained within this document. Accordingly, we cannot testify, nor make any representation or warranty, express or implied, to the accuracy, contents or data contained within this document. While Angel Broking Limited endeavors to update on a reasonable basis the information discussed in this material, there may be regulatory, compliance, or other reasons that prevent us from doing so.

This document is being supplied to you solely for your information, and its contents, information or data may not be reproduced, redistributed or passed on, directly or indirectly.

Neither Angel Broking Limited, nor its directors, employees or affiliates shall be liable for any loss or damage that may arise from or in connection with the use of this information.