

Market Cues

Indian markets are likely to open positive tracking global indices and SGX Nifty.

The US stocks ended slightly higher on Friday after languishing in the red for most part of the day's session. The Dow ended up 0.17 percent at 27,433 while the Nasdaq snapped a seven-day winning streak as it settled at 11,010 with a loss of 0.87 percent.

UK stocks fell slightly on Friday as investors adopted a cautious stance ahead of the monthly U.S. jobs numbers due tonight, expected to show U.S. jobs creation slowed in July from the previous month amid a resurgence in Covid-19 cases. The FTSE 100 was down by 0.4 percent to 6,001.

On domestic front, Indian shares ended a choppy session on a flat note Friday, tracking weak Asian and European markets after U.S. President Donald Trump ratcheted up simmering tensions with China by banning U.S. transactions with China's most popular mobile apps. The benchmark BSE Sensex was up by 0.1 percent to 38,040.

IPO	U	pd	ate

Mindspace Business Park Profit Booking Price: `302

Rossari Biotech Profit Booking Price: `764

Detailed analysis on Pg2

Investor's Ready Reckoner

Key Domestic & Global Indicators

Stock Watch: Latest investment recommendations on 150+ stocks

Refer Pg7 onwards

Top Picks

Company	Sector	Rating	CMP (₹)	Target (₹)	Upside (%)
Persistent Systems	Others	Buy	997	1,085	8.9
IDFC First Bank	Bank	Buy	28	32	12.5
Britannia Inds	FMCG	Виу	3,934	4,220	7.3
Aarti Industries	Others	Вυу	1,068	1,165	9.1

More Top Picks on Pg3

Domestic Indices	Chg (%)	(Pts)	(Close)
BSE Sensex	0.1	15	38,040
Nifty	0.1	14	11,214
Mid Cap	1.5	202	14,219
Small Cap	0.8	107	13,669
Bankex	0.4	93	24,697

Global Indices	Chg (%)	(Pts)	(Close)
Dow Jones	0.2	47	27,433
Nasdaq	(0.9)	(98)	11,010
FTSE	(0.4)	(25)	6,001
Nikkei	(0.4)	(89)	22,330
Hang Seng	(1.6)	(399)	24,531
Shanghai Com	(0.9)	(33)	3,354

Advances / Declines	BSE	NSE
Advances	1,631	1,194
Declines	1,074	663
Unchanged	148	112

Volumes (₹ Cr)	
BSE	3,750
NSE	59,342

Net Inflows (₹ Cr)	Net	Mtd	Ytd
FII	(219)	391	(5,093)
*MFs	(266)	(266)	20,171

Top Gainers	Price (₹)	Chg (%)
HONAUT	31,007	13.3
DELTACORP*	109	10.1
TATASTEELPP	55	9.9
INOXWIND	41	9.9
RBLBANK	191	9.9

Top Losers	Price (₹)	Chg (%)
CAPPL	585	-7.3
MAGMA	29	-6.6
LUPIN	880	-6.1
VBL	744	-5.8
DEEPAKNI	611	-5.1

As on Aug 07, 2020



IPO Update

Company: Mindspace Business Booking Price: `302

We have recommended a SUBSCRIBE to Mindspace Reits, currently stock is trading at 301.9 0.45% above the allotment price of 275, we suggest you to book a profit at the range of `300-302.

Company: Rossari Biotech Booking Price: `764

We had given a Subscribe rating to Rossari Biotech IPO, stock has rallied $\sim 80\%$ from the issue price and is currently trading at ~ 57 PE on a trailing basis. We recommend investors to book profit at CMP: `.763.5

Economic and Political News

- Overall exports in July recovered to 91 per cent of July 2019 levels : Piyush Goyal
- India's FDI regime most liberal, attracted \$22 bn amid Covid
- Invoking self-reliant India, govt bans import of 101 defence items

Corporate News

- Loans worths Rs 68,000 cr released under discoms liquidity package
- NCLAT says no to insolvency proceedings against Gujarat Ambuja Exports
- Airtel, Vodafone Idea await SC decision on staggered payment of AGR dues
- IndusInd Bank acquires 7.82% stake in Eveready by invoking pledged shares



Quarterly Bloomberg Brokers Consensus Estimate

Titan Ltd – Aug 10, 2020

Particulars (₹ cr)	1QFY21E	1QFY20	y-o-y (%)	4QFY20	q-o-q (%)
Sales	1,886	5,151	(63.4)	4,712	(59.9)
EBIDTA	(28)	572		612	
%		11		13	
PAT	(234)	364		346	

Power Grid Ind. Ltd – Aug 10, 2020

Particulars (₹ cr)	1QFY21E	1QFY20	y-o-y (%)	4QFY20	q-o-q (%)
Sales	8,780	9,180	(4.4)	10,148	(13.5)
EBIDTA	7,623	8,262	(7.7)	8,503	(10.4)
%	86	90		84	
PAT	2,149	2,503	(14.2)	3,313	(35.1)



Top Picks

Company	Market Cap (₹ Cr)	CMP (₹)	Target (₹)	Upside (%)	Rationale
lpca Lab	24,709	1,956	2,400	22.7	54% of revenue comes from domestic generic and API business. Generics and API continues to provide revenue growth for Ipca. Expected to outperform the Indian Pharmaceutical market(IPM) by 8%-10% p.a in FY 22.
Bharti Airtel	3,05,839	561	672	19.9	Telecom operators have increased tariffs by ~35% in Nov'19. There is a possibility of another round of tariff hikes by telecom companies in FY21 given that tariffs are still very low. If Vodafone Idea goes out of business, Bharti would benefit significantly from addition of subscribers.
Britannia Industries	94,705	3,934	4,220	7.3	BRIT has an overall distribution reach of 5.5 million outlets. BRIT has narrowed the gap with the No. 1 player. The gap with the largest distributed brand is now just 0.8 million outlets which it expects to bridge soon and thereby become the largest player over the medium to long term.
Reliance Ind.	14,13,258	2,147	2,277	6.1	Reliance Industries Ltd. (RIL) is India's largest company with a dominant presence in Refining, Petrochemicals, Telecom and Retail businesses. Telecom business to witness robust growth over next few years due to tariff hikes and shift of subscribers from Vodafone Idea to other telecomplayers.
PI Industries	29,549	1,948	2,416	24.0	Market leader in fast growing custom manufacturing space catering to lading agrochemical companies globally
Galaxy Surfactants	6,033	1,702	1,800	5.8	Leader in surfactant business catering to the FMCG space with increasing share of speciality care products
Aarti Industries	18,602	1,068	1,165	9.1	Aarti Industries is well diversified across product, customer, geography and end user industry. Significant opportunity for Aarti will arise from from environmental related issues in China and companies looking to diversify supply chains.
Dr. Reddy Lab	75,989	4,571	5,000	9.4	Company has a very strong product portfolio with 55%-65% of its revenue coming from it's chronic which is a high growth segment and will be least impacted due to lockdown globally.
ICICI Bank	2,31,752	358	410	14.6	The Ability to raise sufficient liquidity at Low cost would be The key criteria for banks to navigate the current situation,. ICICI Bank is clearly better positioned in the liability side (in Q4FY20, Deposit grew 18% yoy and CASA ratio of 45%). ICICI Bank is trading (Core Banking Business – 1.1x FY22ABV) at a significant discount to historical average.
HDFC Ltd	3,08,405	1,778	2,075	16.7	The sufficient liquidity at low cost would be the key criteria for NBFC/Bank to navigate the current situation, as asset side inflow is limited due to moratorium. HDFC Ltd is able to raise fund at competitive rate owing to strong operating metrics, experienced Management and industry.
L&T Infotech	43,043	2,468	2,838	15.0	We expect the company to post revenue/EBITDA/PAT growth of 6.7%/8.4%/4.8% between FY19-FY22 despite Covid-19 outbreak impacting FY21 numbers. We expect limited impact of Covid-19 outbreak on LTI as most IT companies have already shifted ~90% of employees to work from home.



Continued....

Company	Market Cap (₹ Cr)	CMP (₹)	Target (₹)	Upside (%)	Rationale
Swaraj Engine	1,781	1,468	1,665	13.5	Swaraj Engines is engaged in the business of manufacturing diesel engines and hi-tech engine components. Diesel Engines are specifically designed for tractor application. Going forward, we expect recovery in the tractor industry (due to robust Rabi crop production, hike in MSP & the forecast of a normal monsoon) will benefit players like Swaraj Engines.
IDFC First Bank	16,138	28	32	12.5	We believe efforts to built liability franchise, fresh capital infusion and provision taken on wholesale book will help to tide over this difficult time. The IDFC First Bank is trading (0.7 x FY22ABV) at a significant discount to historical average valuations.
Endurance Tech.	13,453	956	1,110	16.1	Post Covid19, evolving consumer preference for lower ticket priced means of private transport amid pressurized incomes & awareness around social distancing are expected to act as tailwinds for domestic 2-Ws in India, 4-Ws across developed nations.
Persistent Systems	7,618	997	1,085	8.9	Company has won a large deal during the quarter which will ramp up over the next few quarters. We expect the company to post revenue/EBITDA/PAT growth of 11.6%/21.4%/19.7% between FY20-FY22 given negligible impact of Covid-19 on FY21 numbers strong deal wins, ramp up of existing projects along with margins expansion.
Zensar Technologies	3,885	172	204	18.4	Company was adversely impacted in FY2020 due to ramp down in the retail and consumer group segment. However Company has won deals worth USD 150mn during the quarter and management has said that the deal pipeline is very strong at USD 1.5bn as compared to USD 1.0bn a quarter ago. We expect the company to post revenue/EBITDA/PAT growth of 4.5%/17.8%/19.7% between FY20-FY22 given that the worst is over for the company in terms of client ramp downs.
Alembic Pharma	19,820	1,051	1,400	33.1	Expected to gain market share from the current market share of 1.5% of Indian Pharmaceutical market(IPM). We expect ApII Ltd to grow its top line by 15-17% in the upcoming years. Company has incurred large capex in infrastructure in the last couple of years.

Fundamental Call

Company	Market Cap (₹ Cr)	CMP (₹)	Target (₹)	Upside (%)	Rationale
Jindal Steel & Power Limited	20,344	199	NA	NA	We expect JSPL's top line to grow at 27% CAGR over FY19-FY20 on the back of strong steel demand and capacity addition. On the bottom line front, we expect JSPL to turn in to profit by FY19 on back of strong operating margin improvement.



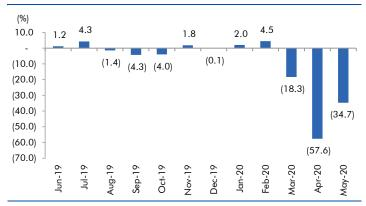
Macro watch

Exhibit 1: Quarterly GDP trends



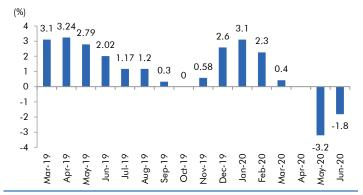
Source: CSO, Angel Research

Exhibit 2: IIP trends



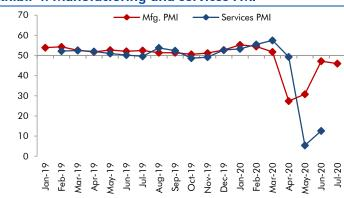
Source: MOSPI, Angel Research

Exhibit 3: Monthly WPI inflation trends



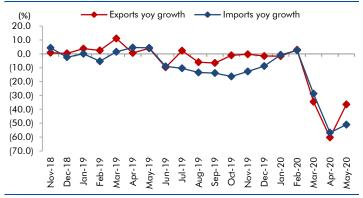
Source: MOSPI, Angel Research

Exhibit 4: Manufacturing and services PMI



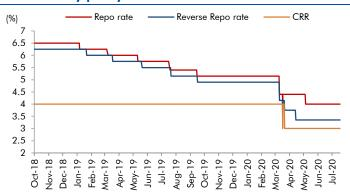
Source: Market, Angel Research; Note: Level above 50 indicates expansion

Exhibit 5: Exports and imports growth trends



Source: Bloomberg, Angel Research As of 04 Aug, 2020

Exhibit 6: Key policy rates

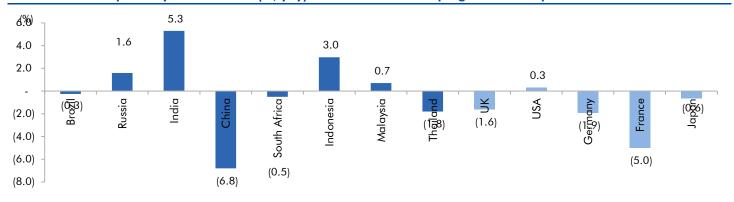


Source: RBI, Angel Research



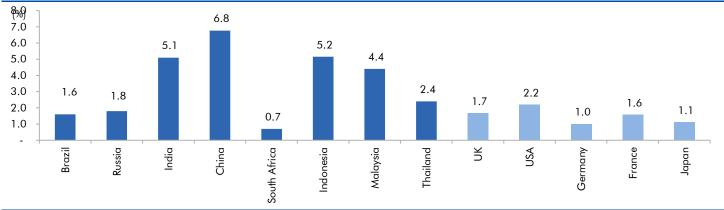
Global watch

Exhibit 1: Latest quarterly GDP Growth (%, yoy) across select developing and developed countries



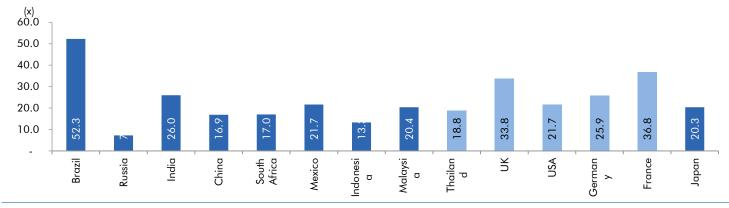
Source: Bloomberg, Angel Research As of 04 Aug, 2020

Exhibit 2: 2017 GDP Growth projection by IMF (%, yoy) across select developing and developed countries



Source: IMF, Angel Research As of 04 Aug, 2020

Exhibit 3: One year forward P-E ratio across select developing and developed countries



Source: IMF, Angel Research As of 04 Aug, 2020

Exhibit 4: Relative performance of indices across globe

				Returns (%)
Country	Name of index	Closing price	1M	3M	1YR
Brazil	Bovespa	102912	6.4	30.5	2.8
Russia	Micex	2911	3.9	9.7	8.7
India	Nifty	10968	3.4	18.0	1.0
China	Shanghai Composite	3354	6.4	16.5	18.9
South Africa	Тор 40	51368	2.1	2.8	2.7
Mexico	Mexbol	37019	-1.9	1.1	-8.4
Indonesia	LQ45	779	1.2	12.9	-20.2
Malaysia	KLCI	1588	0.8	15.4	-1.7
Thailand	SET 50	851	-6.3	-0.7	-22.6
USA	Dow Jones	26428	0.5	11.3	2.8
UK	FTSE	5897	-4.2	0.8	-18.4
Japan	Nikkei	22151	-0.7	12.6	6.9
Germany	DAX	12313	-1.7	17.6	5.6
France	CAC	4783	-4.5	9.3	-8.7

Source: Bloomberg, Angel Research As of 04 Aug, 2020









Exhibit 7: Historical Angel Top Picks/Fundamental Calls

Current Statu	Target/Revised Price	Reco Price	Stocks	Top Picks/Fundamental	Date Added
Орег	1,400	1,017	Alembic Pharma	Top Picks	04-08-2020
Орег	1,085	885	Persistent Systems	Top Picks	29-07-2020
Орег	204	155	Zensar Technologies	Top Picks	29-07-2020
Орег	1,665	1290	Swaraj Engines	Top Picks	08-06-2020
Орег	1015	838	Endurance Tech	Top Picks	08-06-2020
Орег	32	25.6	IDFC First Bank	Top Picks	08-06-2020
Closed(14/07/2020		423	Axis Bank	Top Picks	14-07-2020
Орег	500	424	Axis Bank	Top Picks	03-06-2020
Closed(21/07/2020		3,255	Bajaj Finance	Top Picks	21-07-2020
Oper	3,550	3,027	Bajaj Finance	Top Picks	24-06-2020
Орег	3,000	2,455	Bajaj Finance	Top Picks	03-06-2020
Closed(03/08/2020		1,110	Escorts Ltd	Top Picks	03-08-2020
Орег	1,150	970	Escorts Ltd	Top Picks	01-06-2020
Орег	1,950	1,756	HDFC Ltd	Top Picks	01-06-2020
Орег	5,000	4,516	Dr. Reddy Lab	Top Picks	30-06-2020
Орег		3,877	Dr. Reddy Lab	Top Picks	28-05-2020
Closed(27/05/2020		573	Dhanuka Agritech	Top Picks	27-05-2020
Орег	589	482	Dhanuka Agritech	Top Picks	16-05-2020
Орег	520	438	Dhanuka Agritech	Top Picks	07-05-2020
Орег	2,416	1,947	PI Industries	Top Picks	07-08-2020
Орег	2,087	1,507	PI Industries	Top Picks	24-04-2020
Орег	1,800	1,576	Galaxy Surfactants	Top Picks	07-07-2020
Орег	1,750	1,600	Galaxy Surfactants	Top Picks	03-07-2020
Орег	1,610	1,394	Galaxy Surfactants	Top Picks	24-04-2020
Орег	1,165	926	Aarti Industries	Top Picks	05-07-2020
Орег	1,284	1,111	Aarti Industries	Top Picks	29-04-2020
Орег	1,164	1,018	Aarti Industries	Top Picks	27-04-2020
Орег	1,084	929	Aarti Industries	Top Picks	24-04-2020
Орег	2,277	1,878	Reliance Ind.	Top Picks	11-07-2020
Орег	1,937	1,747	Reliance Ind.	Top Picks	22-06-2020
Орег	1,748	1,441	Reliance Ind.	Top Picks	20-05-2020
Орег	1,626	1,430	Reliance Ind.	Top Picks	28-04-2020
Орег	1,520	1,372	Reliance Ind.	Top Picks	24-04-2020
Орег	1,412	1,205	Reliance Ind.	Top Picks	17-04-2020
Орег	3,550	3,194	Britannia Ind.	Top Picks	28-04-2020
Орег	3,320	2,832	Britannia Ind.	Top Picks	16-04-2020
Closed(06/05/2020		450	Dabur India	Top Picks	06-05-2020
Орег	570	501	Dabur India	Top Picks	16-04-2020
Closed on(08/06/2020		708	Infosys	Top Picks	08-06-2020
Орег	841	625	Infosys	Top Picks	16-04-2020
Орег	2,611	2,338	L&T Infotech	Top Picks	22-07-2020
Орег		2,054	L&T Infotech	Fundamental	08-07-2020
Орег	2,038	1,787	L&T Infotech	Top Picks	26-05-2020
Орег	1,803	1,493	L&T Infotech	Top Picks	16-04-2020
Closed(09/04/2020		1,462	Dr.Lal Path Labs	Top Picks	09-04-2020
Орег	1,768	1,384	Dr.Lal Path Labs	Top Picks	06-04-2020
	0.400	1,987	Ipca Labs	Top Picks	04-08-2020
Oper	2,400	1,767	ipca Labs	TOP LICKS	04-00-2020



05-07-2020	Top Picks	Bharti Airtel	581	672	Open
12-05-2020	Top Picks	Bharti Airtel	560	629	Open
16-04-2020	Top Picks	Bharti Airtel	510	594	Open
09-04-2020	Top Picks	Bharti Airtel	462	543	Open
06-04-2020	Top Picks	Bharti Airtel	421	492	Open

Exhibit 8: Historical Angel Top Picks/Fundamental Calls

Date Added	Top Picks/Fundamental	Stocks	Reco Price	Target/Revised Price	Current Status
08-06-2020	Top Picks	P&G Hygiene	10150		Closed on(08/06/2020)
16-04-2020	Top Picks	P&G Hygiene	11,128	12,230	Open
02-04-2020	Top Picks	P&G Hygiene	10,161	11,670	Open
08-06-2020	Top Picks	Nestle India	17,160		Closed on(08/06/2020)
09-04-2020	Top Picks	Nestle India	16,848	20,687	Open
30-03-2020	Top Picks	Nestle India	15,091	17,355	Open
08-07-2020	Top Picks	Hindustan Unilever	2,185		Closed on(08/07/2020
08-05-2020	Top Picks	Hindustan Unilever	2,088	2,364	Open
04-05-2020	Top Picks	Hindustan Unilever	2,121		Closed on(04/05/2020)
09-04-2020	Top Picks	Hindustan Unilever	2,459	3,080	Open
30-03-2020	Top Picks	Hindustan Unilever	2,140	2,461	Open
29-07-2020	Top Picks	Colgate Palmolive	1,413		Closed on(29/07/2020
28-04-2020	Top Picks	Colgate Palmolive	1,556	1,772	Open
09-04-2020	Top Picks	Colgate Palmolive	1,341	1,680	Open
06-04-2020	Top Picks	Colgate Palmolive	1,241	1,450	Open
30-03-2020	Top Picks	Colgate Palmolive	1,152	1,325	Open
13-07-2020	Top Picks	Avenue Supermart	2,232		Closed(13/07/2020)
09-04-2020	Top Picks	Avenue Supermart	2,300	2,735	Open
30-03-2020	Top Picks	Avenue Supermart	2,038	2,395	Open
07-05-2020	Top Picks	Asian Paints	1,610		Closed(07/05/2020)
28-04-2020	Top Picks	Asian Paints	1,852	2,131	Open
09-04-2020	Top Picks	Asian Paints	1,610	1,981	Open
11-03-2020	Top Picks	Asian Paints	1,864	2,118	Open
21-04-2020	Fundamental	Ultratech Cement	3,409		Closed(21/04/2020)
30-03-2020	Fundamental	Ultratech Cement	3,148	5,373	Hold
30-10-2019	Top Picks	Ultratech Cement	4,481	5,373	Open
28-07-2020	Top Picks	Larsen Toubro	914		Closed(28/07/2020)
01-06-2020	Top Picks	Larsen Toubro	951	1,093	Open
25-02-2020	Top Picks	Larsen Toubro	1,250		Closed(25/02/2020)
29-10-2019	Top Picks	Larsen Toubro	1,365	1,689	Open
22-05-2020	Top Picks	Hawkins Cooker	4,235		Closed(22/05/2020)
06-04-2020	Top Picks	Hawkins Cooker	3,860	5,500	Open
28-01-2020	Top Picks	Hawkins Cooker	4,332	4,732	Open
13-01-2020	Top Picks	Hawkins Cooker	3,591	4,353	Open
24-04-2020	Fundamental	Inox Wind	27		Closed(24/04/2020)
06-06-2019	Fundamental	Inox Wind	55		Hold
10-08-2018	Top Picks	Inox Wind	107	127	Open
08-11-2019	Top Picks	TTK Prestige	6075		Closed(08/11/2019)
30-11-2018	Top Picks	TTK Prestige	7,206	8,200	Open
09-08-2018	Top Picks	TTK Prestige	6,206	7,500	Open
07-10-2019	Fundamental	Aurobindo Pharma	460		Closed(07/10/2019)
26-09-2019	Fundamental	Aurobindo Pharma	610		Hold







Market Outlook

August 10, 2020



870 07-09-2019 Top Picks Aurobindo Pharma 759 Open 06-07-2018 Top Picks Aurobindo Pharma 603 780 Open

Source: Company, Angel Research

Exhibit 9: Historical Angel Top Picks/Fundamental Calls

Current Statu	Target/Revised Price	Reco Price		Top Picks/Fundamental	Date Added
Closed(15/04/2020		121	RBL Bank	Top Picks	15-04-2020
Hol		227	RBL Bank	Top Picks	11-03-2020
Оре	410	312	RBL Bank	Top Picks	31-10-2019
Оре	650	500	RBL Bank	Top Picks	22-07-2019
Оре	775	649	RBL Bank	Top Picks	04-04-2019
Оре	690	626	RBL Bank	Top Picks	30-08-2018
Оре	670	565	RBL Bank	Top Picks	06-07-2018
Closed(02/12/2019		64	Yes Bank	Fundamental	02-12-2019
Hol		98	Yes Bank	Fundamental	18-07-2019
Hol		168	Yes Bank	Fundamental	30-04-2019
Оре	280	214	Yes Bank	Top Picks	25-01-2019
Оре	435	370	Yes Bank	Top Picks	27-07-2019
Оре	418	348	Yes Bank	Top Picks	06-07-2018
Hol		94	Jindal Steel & Power	Fundamental	05-10-2019
Оре	250	152	Jindal Steel & Power	Top Picks	24-05-2019
Оре	249	135	Jindal Steel & Power	Top Picks	07-02-2019
Оре	320	175	Jindal Steel & Power	Top Picks	15-11-2018
Оре	350	222	Jindal Steel & Power	Top Picks	30-06-2018
Closed(15/04/2020		685	Shriram Transport Finance Com	Top Picks	15-04-2020
Hol		987	Shriram Transport Finance Com	Top Picks	11-03-2020
Оре	1410	1,047	Shriram Transport Finance Com	Top Picks)5-02-2020
Оре	1,410	1,090	Shriram Transport Finance Com	Top Picks	20-06-2018
Оре	1,410	1,156	Shriram Transport Finance Com	Top Picks	20-06-2018
Оре	1,764	1,466	Shriram Transport Finance Com	Top Picks	20-06-2018
Closed(26/05/2020		1,265	Bata India	Top Picks	26-05-2020
Оре	1,561	1,240	Bata India	Top Picks	09-04-2020
Оре	1,650	1,190	Bata India	Top Picks	06-04-2020
Оре	1,800	1,411	Bata India	Top Picks	12-03-2020
Closed(06/02/2020		1,856	Bata India	Fundamental	06-02-2020
Hol	1,865	1,538	Bata India	Fundamental	03-09-2019
Оре	1,525	1,310	Bata India	Top Picks	03-08-2019
Оре	1,479	1,189	Bata India	Top Picks	13-02-2019
Оре	1,243	1,008	Bata India	Top Picks	03-11-2018
Оре	1,007	918	Bata India	Top Picks	30-07-2018
Оре	955	842	Bata India	Top Picks	23-07-2018
Оре	948	862	Bata India	Top Picks	01-07-2018
Оре	896	779	Bata India	Top Picks	18-06-2018
Closed(16/04/2020		1,116	Amber Enterprises	Fundamental	16-04-2020
Hol	1,830	1,221	Amber Enterprises	Fundamental	30-03-2020
Оре	1,830	1,540	Amber Enterprises	Top Picks	31-01-2020
Hol		1,209	Amber Enterprises	Fundamental	09-01-2020
Оре	1100	901	Amber Enterprises	Top Picks	25-09-2019
Оре	910	637	Amber Enterprises	Top Picks	16-02-2019
Оре	1135	939	Amber Enterprises	Top Picks	08-08-2018
Оре	1,230	1,026	Amber Enterprises	Top Picks	14-06-2018







Exhibit 10: Historical Angel Top Picks/Fundamental Calls

Current Status	Target/Revised Price	Reco Price	Stocks	Top Picks/Fundamental	Date Added
Closed(07/11/2019)		580	M&M	Top Picks	07-11-2019
Open	724	550	M&M	Top Picks	09-08-2019
Open	850	626	M&M	Top Picks	15-02-2019
Open	1050	918	M&M	Top Picks	07-06-2018
Open	990	860	M&M	Top Picks	04-05-2018
Closed(22/01/2020)		1244	HDFC Bank	Fundamental	22-01-2020
Hold	1390	1278	HDFC Bank	Fundamental	20-01-2020
Open	1390	1241	HDFC Bank	Top Picks	23-10-2019
Open	2620	2264	HDFC Bank	Top Picks	23-07-2019
Open	2500	2145	HDFC Bank	Top Picks	22-01-2019
Open	2350	2158	HDFC Bank	Top Picks	24-07-2018
Open	2315	1944	HDFC Bank	Top Picks	02-05-2018
Closed(17/08/2018)	1016	573	Matrimony.com Ltd	Top Picks	04-05-2018
Open	984	781	Matrimony.com Ltd	Top Picks	20-04-2018
Closed(31/01/2020)		138	Parag Milk Foods Limited	Top Picks	31-01-2020
Open	200	149	Parag Milk Foods Limited	Top Picks	25-10-2019
Open	306	190	Parag Milk Foods Limited	Top Picks	07-08-2019
Open	359	211	Parag Milk Foods Limited	Top Picks	12-02-2019
Open	330	256	Parag Milk Foods Limited	Top Picks	06-11-2018
Open	410	310	Parag Milk Foods Limited	Top Picks	15-05-2018
Open	333	249	Parag Milk Foods Limited	Top Picks	16-04-2018
Closed(26/05/2020)		3,732	GMM Pfaudler Limited	Fundamental	26-05-2020
Hold	3,437	2,597	GMM Pfaudler Limited	Fundamental	06-04-2020
Open	3,437	2,528	GMM Pfaudler Limited	Top Picks	29-02-2020
Hold	3,437	3,255	GMM Pfaudler Limited	Fundamental	19-02-2020
Open	3,437	2,925	GMM Pfaudler Limited	Top Picks	07-02-2020
Hold		2,979	GMM Pfaudler Limited	Fundamental	04-02-2020
Open	2,864	2,528	GMM Pfaudler Limited	Top Picks	29-01-2020
Hold		1,986	GMM Pfaudler Limited	Fundamental	15-01-2020
Open	2059	1688	GMM Pfaudler Limited	Top Picks	19-11-2019
Open	1740	1520	GMM Pfaudler Limited	Top Picks	23-09-2019
Open	1570	1470	GMM Pfaudler Limited	Top Picks	11-06-2019
Open	1400	1265	GMM Pfaudler Limited	Top Picks	13-03-2019
Open	1,287	1,170	GMM Pfaudler Limited	Top Picks	27-08-2018
Open	1,200	1,024	GMM Pfaudler Limited	Top Picks	18-08-2018
Open	1,100	984	GMM Pfaudler Limited	Top Picks	07-08-2018
Open	1,020	932	GMM Pfaudler Limited	Fundamental	29-06-2018
Open	900	818	GMM Pfaudler Limited	Fundamental	14-05-2018
Open	861	712	GMM Pfaudler Limited	Fundamental	06-04-2018
Closed(06/12/2019)		75	Ashok Leyland	Fundamental	06-12-2019
Hold		70	Ashok Leyland	Fundamental	06-06-2019
Open	156	128	Ashok Leyland	Top Picks	17-08-2018
Closed (26/04/2018)	163	139	Ashok Leyland Ltd	Fundamental	07-03-2018

Source: Company, Angel Research











Exhibit 11: Historical Angel Top Picks/Fundamental Calls

Current Status	Target/Revised Price	Reco Price	Stocks	Top Picks/Fundamental	Date Added
Closed(16/12/2019)		160	Greenply Industries	Fundamental	16-12-2019
Open	364	256	Greenply Industries	Fundamental	31-05-2018
Open	395	340	Greenply Industries	Fundamental	03-03-2018
Closed(16/04/2020)		402	Safari Industries	Fundamental	16-04-2020
Hold	492	392	Safari Industries	Fundamental	30-03-2020
Open	492	328	Safari Industries	Top Picks	24-03-2020
Open	807	623	Safari Industries	Top Picks	43816
Open	1,071	974	Safari Industries	Top Picks	27-08-2018
Open	1,000	868	Safari Industries	Top Picks	14-08-2018
Open	870	788	Safari Industries	Top Picks	07-08-2018
Open	800	693	Safari Industries	Top Picks	16-07-2018
Open	750	651	Safari Industries	Top Picks	16-04-2018
Open	650	532	Safari Industries	Top Picks	21-02-2018
Closed (31/05/2018)		348	HSIL Ltd	Top Picks	31-05-2018
Open	510	433	HSIL Ltd	Top Picks	16-02-2018
Closed(04/11/2019)		2500	Elantas Beck India Ltd.	Fundamental	04-11-2019
Open	2500	2155	Elantas Beck India Ltd.	Fundamental	07-02-2018
Open	410	342	ICICI Bank	Fundamental	01-06-2020
Closed(05/05/2020)		340	ICICI Bank	Fundamental	05-05-2020
Hold	440	311	ICICI Bank	Fundamental	01-04-2020
Open	590	497	ICICI Bank	Top Picks	02-03-2020
Hold	590	536	ICICI Bank	Fundamental	27-01-2020
Open	590	526	ICICI Bank	Top Picks	09-12-2019
Open	532	437	ICICI Bank	Top Picks	29-10-2019
Open	490	431	ICICI Bank	Top Picks	25-05-2019
Open	460	343	ICICI Bank	Top Picks	15-02-2019
Open	411	307	ICICI Bank	Top Picks	30-07-2018
Open	416	352	ICICI Bank	Top Picks	01-02-2018
Closed(06/03/2020)		75	Aditya Birla Capital	Fundamental	06-03-2020
Open	118	93	Aditya Birla Capital	Fundamental	06-09-2019
Open	118	89	Aditya Birla Capital	Top Picks	09-08-2019
Open	130	102	Aditya Birla Capital	Top Picks	04-06-2019
Open	218	167	Aditya Birla Capital	Top Picks	01-02-2018
Closed (25/06/2020)		242	CCL Products	Fundamental	25-06-2020
Open	360	278	CCL Products	Fundamental	04-01-2018
Closed (29/01/2020)		1,449	Nilkamal Ltd	Fundamental	03-01-2018
Open	2178	1880	Nilkamal Ltd	Fundamental	03-01-2018
Closed (15/01/2018)	850	693	Capital First Ltd	Fundamental	01-01-2018
Closed	247	205	Shreyans Industries Ltd	Fundamental	30-12-2017
Closed (09/05/2018)	160		Prism Cement Ltd	Fundamental	09-05-2018
	131	118	Prism Cement Ltd	Fundamental	21-12-2017
Closed (17/01/2018)	114	92	Menon Bearings Limited	Fundamental	18-12-2017
Closed (09/02/2018)	244	188	Ruchira Papers Ltd.	Top Picks	14-12-2017
Closed(17/05/2018)		280	Century Plyboards India	Top Picks	17-05-2018
Open	400	317	Century Plyboards India	Top Picks	28-11-2017
Closed(18/06/2018)		85	LT Foods	Top Picks	19-12-2017
	96	74	LT Foods	Top Picks	06-11-2017











Exhibit 12: Historical Angel Top Picks/Fundamental Calls

Current Status	Target/Revised Price	Reco Price	Stocks	Top Picks/Fundamental	Date Added
Closed (01/12/2017)	1277	1111	Endurance Technologies Ltd	Fundamental	16-10-2017
Closed (30/01/2020)		154	GIC Housing	Fundamental	30-01-2020
Hold		252	GIC Housing	Fundamental	06-06-2019
Open	655	533	GIC Housing	Top Picks	11-09-2017
Closed (28/01/2020)		29	Music Broadcast Limited	Fundamental	28-01-2020
Hold		58	Music Broadcast Limited	Fundamental	06-06-2019
Open	475	404	Music Broadcast Limited	Top Picks	10-10-2017
Open	434	368	Music Broadcast Limited	Top Picks	20-07-2017
Closed (30/6/2020)		65.5	L&T Finance Holdings Ltd	Fundamental	30-06-2020
Open	210	171	L&T Finance Holdings Ltd	Fundamental	03-05-2018
Closed (28/8/2017)	179	149	L&T Finance Holdings Ltd	Fundamental	07-07-2017
Closed (1/3/2018)	564	478	Syngene International	Fundamental	06-07-2017
Closed(28/01/2020)		7,065	Maruti	Top Picks	28-01-2020
Open	7,783	5558	Maruti	Top Picks	30-07-2019
Open	8,552	6705	Maruti	Top Picks	29-10-2018
Open	10820	9315	Maruti	Top Picks	27-07-2017
Closed (12/03/2018)	100	127	Karur Vysya Bank	Top Picks	05-06-2017
Closed (16/04/2020)		279	KEI Industries	Fundamental	16-04-2020
Hold	400	295	KEI Industries	Fundamental	06-04-2020
Open	400	257	KEI Industries	Top Picks	19-03-2020
Open	658	517	KEI Industries	Top Picks	21-01-2020
Hold		542	KEI Industries	Fundamental	13-11-2019
Open	556	464	KEI Industries	Top Picks	07-08-2019
Open	486	349	KEI Industries	Top Picks	12-02-2019
Open	589	481	KEI Industries	Top Picks	23-05-2018
Open	508	433	KEI Industries	Top Picks	21-05-2018
Open	486	400	KEI Industries	Top Picks	25-01-2018
Open	207	167	KEI Industries	Top Picks	04-01-2017
Closed (27/05/2020)		2,425	Alkem Lab.	Top Picks	27-05-2020
Open	3,300	2,687	Alkem Lab.	Top Picks	17-04-2020
Closed (31/05/2018)		1978	Alkem Lab	Top Picks	31-05-2018
Open	2441	1700	Alkem Lab	Top Picks	01-12-2016
Closed (18/02/2018)	534	267	Asian Granito	Top Picks	17-10-2016
Closed (17/05/2018)		460	TV Today Network	Top Picks	17-05-2018
Open	603	297	TV Today Network	Top Picks	04-08-2016
Closed(30/01/2019)		162	DHFL	Fundamental	30-01-2019
Open	720	189	DHFL	Top Picks	05-04-2016
Closed(25/06/2018)		207	Navkar Corporation	Top Picks	25-06-2018
Open	265	207	Navkar Corporation	Top Picks	05-01-2016
Closed(09/12/2019)		813	Blue Star	Top Picks	09-12-2019
Open	867	357	Blue Star	Top Picks	08-12-2015
Closed(28/01/2020)		229	Siyaram Silk Mills	Fundamental	29-01-2020
Hold		337	Siyaram Silk Mills	Fundamental	06-06-2019
Open	851	186	Siyaram Silk Mills	Top Picks	30-10-2015









Research Team Tel: 022 - 39357800 E-mail: research@angelbroking.com Website: <u>www.angelbroking.com</u>

DISCLAIMER:

Angel Broking Limited (hereinafter referred to as "Angel") is a registered Member of National Stock Exchange of India Limited, Bombay Stock Exchange Limited, Metropolitan Stock Exchange Limited, Multi Commodity Exchange of India Ltd and National Commodity & Derivatives Exchange Ltd It is also registered as a Depository Participant with CDSL and Portfolio Manager and Investment Adviser with SEBI. It also has registration with AMFI as a Mutual Fund Distributor. Angel Broking Limited is a registered entity with SEBI for Research Analyst in terms of SEBI (Research Analyst) Regulations, 2014 vide registration number INH000000164. Angel or its associates has not been debarred/ suspended by SEBI or any other regulatory authority for accessing /dealing in securities Market. Angel or its associates/analyst has not received any compensation / managed or co-managed public offering of securities of the company covered by Analyst during the past twelve months.

This document is solely for the personal information of the recipient, and must not be singularly used as the basis of any investment decision. Nothing in this document should be construed as investment or financial advice. Each recipient of this document should make such investigations as they deem necessary to arrive at an independent evaluation of an investment in the securities of the companies referred to in this document (including the merits and risks involved), and should consult their own advisors to determine the merits and risks of such an investment.

Reports based on technical and derivative analysis center on studying charts of a stock's price movement, outstanding positions and trading volume, as opposed to focusing on a company's fundamentals and, as such, may not match with a report on a company's fundamentals. Investors are advised to refer the Fundamental and Technical Research Reports available on our website to evaluate the contrary view, if any

The information in this document has been printed on the basis of publicly available information, internal data and other reliable sources believed to be true, but we do not represent that it is accurate or complete and it should not be relied on as such, as this document is for general guidance only. Angel Broking Limited or any of its affiliates/ group companies shall not be in any way responsible for any loss or damage that may arise to any person from any inadvertent error in the information contained in this report. Angel Broking Limited has not independently verified all the information contained within this document. Accordingly, we cannot testify, nor make any representation or warranty, express or implied, to the accuracy, contents or data contained within this document. While Angel Broking Limited endeavors to update on a reasonable basis the information discussed in this material, there may be regulatory, compliance, or other reasons that prevent us from doing so.

This document is being supplied to you solely for your information, and its contents, information or data may not be reproduced, redistributed or passed on, directly or indirectly.

Neither Angel Broking Limited, nor its directors, employees or affiliates shall be liable for any loss or damage that may arise from or in connection with the use of this information.





