

#### **Market Cues**

Indian markets are likely to open negative tracking global indices and SGX Nifty.

The US stocks showed a strong move to the upside over the course of the trading day on Thursday after showing a lack of direction earlier in the session. The Nasdaq jumped to a new record closing high, while the S&P 500 and the Dow ended the day at their best closing levels in five and two months, respectively. The Dow advanced 0.7 percent to 27,386 and the Nasdaq surged up 1 percent to 11,108.

UK stocks fell sharply on Thursday as Glencore scrapped dividend due to soaring debt and the Bank of England warned of a slower post-pandemic economic rebound. The FTSE 100 was down by 1.4 percent to 6,023.

On domestic front, Indian shares rose sharply on Thursday after the Reserve Bank of India (RBI) left interest rates unchanged, as widely expected, and maintained an accommodative stance as long as it is necessary to revive growth and mitigate the impact of Covid-19 on the economy. The benchmark BSE Sensex was up by 0.9 percent to 38,025.

	A 1	
<b>News</b>	Ang	IVSIS
	, ,,,,,,,,,,,,,,,,,,,,,,,,,,,,,,,,,,,,,	,, 5.5

Lupin alliance partner Concord gets USFDA nod for generic medicine

Detailed analysis on Pg2

#### **Investor's Ready Reckoner**

(2) Key Domestic & Global Indicators

Stock Watch: Latest investment recommendations on 150+ stocks

Refer Pg7 onwards

#### **Top Picks**

Company	Sector	Rating	CMP (₹)	Targe <del>t</del> (₹)	Upside (%)
Persistent Systems	Others	Buy	962	1,085	12.8
IDFC First Bank	Bank	Buy	27	32	18.5
Britannia Inds	FMCG	Buy	3,857	4,220	9.4
Aarti Industries	Others	Buy	1,058	1,165	10.1

More Top Picks on Pg3

Domestic Indices	Chg (%)	(Pts)	(Close)
BSE Sensex	0.9	363	38,025
Nifty	0.9	99	11,200
Mid Cap	0.8	106	14,016
Small Cap	0.9	133	13,562
Bankex	0.7	173	24,603

Global Indices	Chg (%)	(Pts)	(Close)
Dow Jones	0.7	186	27,386
Nasdaq	1.0	110	11,108
FTSE	(1.4)	(82)	6,023
Nikkei	(0.4)	(97)	22,418
Hang Seng	(0.7)	(172)	24,930
Shanghai Com	0.3	9	3,386

Advances / Declines	BSE	NSE
Advances	1,558	1,131
Declines	1,109	745
Unchanged	163	85

Volumes (₹ Cr)	
BSE	3,454
NSE	58,107

Net Inflows (₹ Cr)	Net	Mtd	Ytd
FII	1,422	13,622	-5,484
*MFs	-300	-6,066	20,438

Top Gainers	Price (₹)	Chg (%)
BSOFT	143	14.5
ASTRAL	1,080	13.6
SHK	82	10.1
JAMNAAUTO	35	10.1
CAPPL	630	9.9

Top Losers	Price (₹)	Chg (%)
GULFOILLUB	636	-6.5
BASF	1,337	-6.5
MUTHOOTFIN	1,190	-5.4
HIMATSEIDE	69	-5.2
OMAXE	69	-4.9

As on Aug 06, 2020



#### **News Analysis**

# Lupin alliance partner Concord gets USFDA nod for generic medicine

Drugmaker Lupin on Thursday said its partner Concord Biotech has received approval from the US health regulator to market Mycophenolate Mofetil tablets, used to prevent organ transplant rejection. Concord has received approval from the US Food and Drug Administration (USFDA) to market the product, which is a generic version of Roche Palo Alto's CellCept tablets, Lupin Ltd said in a statement. Mycophenolate Mofetil tablets are indicated for the prophylaxis of organ rejection in recipients of allogeneic kidney, heart or liver transplants, in combination with other immunosuppressants, it added.

#### **Economic and Political News**

- FinMin unlikely to take Covid-hit FY21 as a base for FY22 Budget
- Covid-19 pandemic expands the appetite for India's basmati exports
- RBI announces special liquidity facility of Rs 10,000 cr for Nabard, NHB
- RBI gives Covid-hit MSMEs one more window for restructuring loans

#### **Corporate News**

- Edtech start-up Whitehat Jr sold to Byju's on Zoom for \$300 million
- NCLAT sets aside NCLT orders approving resolution plan for Ricoh India
- Sebi moves sessions court against RIL for violation of Companies Act
- Adani Electricity Mumbai sells shares worth Rs 202 cr in Yes bank
- Wipro partners Intel to enable remote IT support, provide enhanced security
- Unichem gets USFDA nod for generic version of tolterodine tartrate tablets











## **Quarterly Bloomberg Brokers Consensus Estimate**

#### Cipla Ind. Ltd – Aug 07, 2020

Particulars (₹ cr)	1QFY21E	1QFY20	y-o-y (%)	4QFY20	q-o-q (%)
Sales	4,056	3,989	1.7	4,376	(7.3)
EBIDTA	708	905	(21.8)	634	11.7
%	17	23		14	
PAT	317	478	(33.7)	246	28.8

#### Concor Ind. Ltd - Aug 07, 2020

Particulars (₹ cr)	1QFY21E	1QFY20	y-o-y (%)	4QFY20	q-o-q (%)
Sales	1,183	1,655	(28.5)	1,584	(25.3)
EBIDTA	266	404	(34.2)	481	(44.7)
%	22	24		30	
PAT	139	244	(43.1)	312	(55.4)

#### M&M Ind. Ltd – Aug 07, 2020

Particulars (₹ cr)	1QFY21E	1QFY20	y-o-y (%)	4QFY20	q-o-q (%)
Sales	5,567	26,041	(78.7)	20,182	(72.4)
EBIDTA	566	3,435	(83.5)	2,415	(76.5)
%	11	13		12	
PAT	198	894	(77.9)	(1,335)	

#### Divis Lab Ind. Ltd – Aug 08, 2020

Particulars (₹ cr)	1QFY21E	1QFY20	y-o-y (%)	4QFY20	q-o-q (%)
Sales	1,307	1,163	12.2	1,390	(5.9)
EBIDTA	437	387	12.9	444	(1.6)
%	33	33		32	
PAT	314	272	15.4	388	(19.1)









# **Top Picks**

Company	Market Cap (₹ Cr)	CMP (₹)	Target (₹)	Upside (%)	Rationale
Ipca Lab	24,883	1,969	2,400	21.9	54% of revenue comes from domestic generic and API business. Generics and API continues to provide revenue growth for Ipca. Expected to outperform the Indian Pharmaceutical market(IPM) by 8%-10% p.a in FY 22.
Bharti Airtel	3,03,056	556	672	21.0	Telecom operators have increased tariffs by ~35% in Nov'19. There is a possibility of another round of tariff hikes by telecom companies in FY21 given that tariffs are still very low. If Vodafone Idea goes out of business, Bharti would benefit significantly from addition of subscribers.
Britannia Industries	92,855	3,857	4,220	9.4	BRIT has an overall distribution reach of 5.5 million outlets. BRIT has narrowed the gap with the No. 1 player. The gap with the largest distributed brand is now just 0.8 million outlets which it expects to bridge soon and thereby become the largest player over the medium to long term.
Reliance Ind.	14,05,305	2,135	2,277	6.7	Reliance Industries Ltd. (RIL) is India's largest company with a dominant presence in Refining, Petrochemicals, Telecom and Retail businesses. Telecom business to witness robust growth over next few years due to tariff hikes and shift of subscribers from Vodafone Idea to other telecom players.
PI Industries	30,887	2,036	2,087	2.5	Market leader in fast growing custom manufacturing space catering to lading agrochemical companies globally
Galaxy Surfactants	5,994	1,691	1,800	6.5	Leader in surfactant business catering to the FMCG space with increasing share of speciality care products
Aarti Industries	18,431	1,058	1,165	10.1	Aarti Industries is well diversified across product, customer, geography and end user industry. Significant opportunity for Aarti will arise from from environmental related issues in China and companies looking to diversify supply chains.
Dr. Reddy Lab	76,199	4,584	5,000	9.1	Company has a very strong product portfolio with 55%-65% of its revenue coming from it's chronic which is a high growth segment and will be least impacted due to lockdown globally.
ICICI Bank	2,32,594	359	410	14.2	The Ability to raise sufficient liquidity at Low cost would be The key criteria for banks to navigate the current situation,. ICICI Bank is clearly better positioned in the liability side (in Q4FY20, Deposit grew 18% yoy and CASA ratio of 45%). ICICI Bank is trading (Core Banking Business – 1.1x FY22ABV) at a significant discount to historical average.
HDFC L <del>i</del> d	3,09,740	1,786	2,075	16.2	The sufficient liquidity at low cost would be the key criteria for NBFC/Bank to navigate the current situation, as asset side inflow is limited due to moratorium. HDFC Ltd is able to raise fund at competitive rate owing to strong operating metrics, experienced Management and industry.
L&T Infotech	43,128	2,473	2,838	14.8	We expect the company to post revenue/EBITDA/PAT growth of 6.7%/8.4%/4.8% between FY19-FY22 despite Covid-19 outbreak impacting FY21 numbers. We expect limited impact of Covid-19 outbreak on LTI as most IT companies have already shifted ~90% of employees to work from home.









# Continued....

Company	Market Cap (₹ Cr)	CMP (₹)	Targe <del>l</del> (₹)	Upside (%)	Rationale
Swaraj Engine	1,743	1,437	1,665	15.9	Swaraj Engines is engaged in the business of manufacturing diesel engines and hi-tech engine components. Diesel Engines are specifically designed for tractor application. Going forward, we expect recovery in the tractor industry (due to robust Rabi crop production, hike in MSP & the forecast of a normal monsoon) will benefit players like Swaraj Engines.
IDFC First Bank	15,287	27	32	18.7	We believe efforts to built liability franchise, fresh capital infusion and provision taken on wholesale book will help to tide over this difficult time. The IDFC First Bank is trading ( 0.7 x FY22ABV) at a significant discount to historical average valuations.
Endurance Tech.	13,407	953	1,110	16.5	Post Covid19, evolving consumer preference for lower ticket priced means of private transport amid pressurized incomes & awareness around social distancing are expected to act as tailwinds for domestic 2-Ws in India, 4-Ws across developed nations.
Persistent Systems	7,349	962	1,085	12.8	Company has won a large deal during the quarter which will ramp up over the next few quarters. We expect the company to post revenue/EBITDA/PAT growth of 11.6%/21.4%/19.7% between FY20-FY22 given negligible impact of Covid-19 on FY21 numbers strong deal wins, ramp up of existing projects along with margins expansion.
Zensar Technologies	3,961	176	204	16.1	Company was adversely impacted in FY2020 due to ramp down in the retail and consumer group segment. However Company has won deals worth USD 150mn during the quarter and management has said that the deal pipeline is very strong at USD 1.5bn as compared to USD 1.0bn a quarter ago. We expect the company to post revenue/EBITDA/PAT growth of 4.5%/17.8%/19.7% between FY20-FY22 given that the worst is over for the company in terms of client ramp downs.
Alembic Pharma	20,387	1,082	1,400	29.4	Expected to gain market share from the current market share of 1.5% of Indian Pharmaceutical market(IPM). We expect ApII Ltd to grow its top line by 15-17% in the upcoming years. Company has incurred large capex in infrastructure in the last couple of years.

# **Fundamental Call**

Company	Market Cap (₹ Cr)	CMP (₹)	Target (₹)	Upside (%)	Rationale
Jindal Steel & Power Limited	20,074	197	NA	NA	We expect JSPL's top line to grow at 27% CAGR over FY19-FY20 on the back of strong steel demand and capacity addition. On the bottom line front, we expect JSPL to turn in to profit by FY19 on back of strong operating margin improvement.

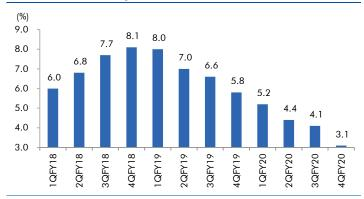






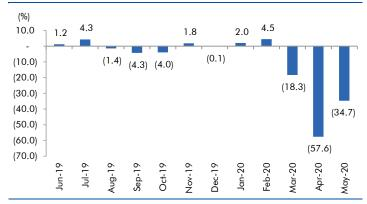
#### Macro watch

#### **Exhibit 1: Quarterly GDP trends**



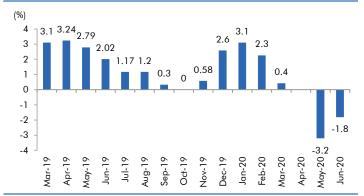
Source: CSO, Angel Research

#### **Exhibit 2: IIP trends**



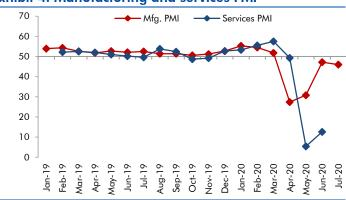
Source: MOSPI, Angel Research

#### **Exhibit 3: Monthly WPI inflation trends**



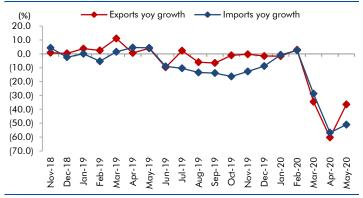
Source: MOSPI, Angel Research

#### **Exhibit 4: Manufacturing and services PMI**



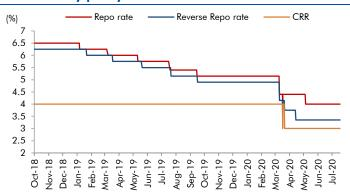
Source: Market, Angel Research; Note: Level above 50 indicates expansion

#### **Exhibit 5: Exports and imports growth trends**



Source: Bloomberg, Angel Research As of 04 Aug, 2020

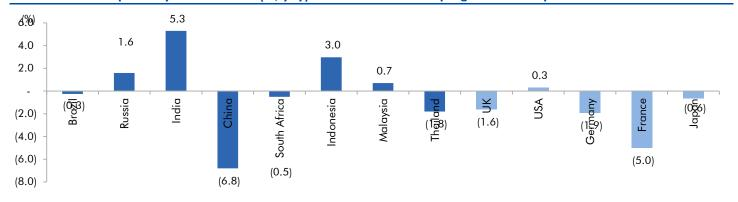
#### **Exhibit 6: Key policy rates**



Source: RBI, Angel Research

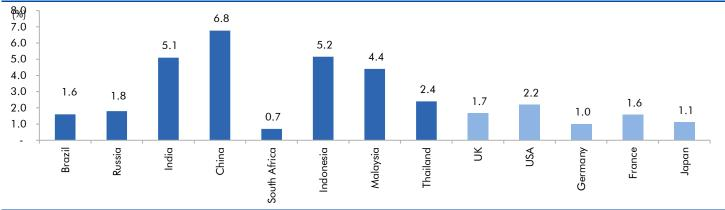
#### Global watch

Exhibit 1: Latest quarterly GDP Growth (%, yoy) across select developing and developed countries



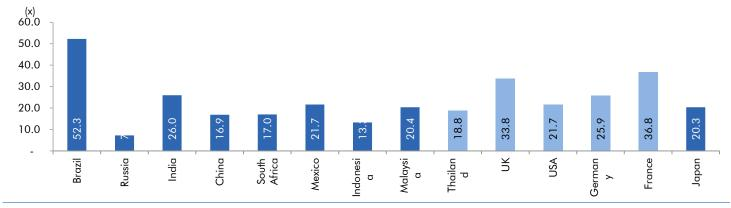
Source: Bloomberg, Angel Research As of 04 Aug, 2020

Exhibit 2: 2017 GDP Growth projection by IMF (%, yoy) across select developing and developed countries



Source: IMF, Angel Research As of 04 Aug, 2020

Exhibit 3: One year forward P-E ratio across select developing and developed countries



Source: IMF, Angel Research As of 04 Aug, 2020



Exhibit 4: Relative performance of indices across globe

				Returns (	%)
Country	Name of index	Closing price	1M	3M	1YR
Brazil	Bovespa	102912	6.4	30.5	2.8
Russia	Micex	2911	3.9	9.7	8.7
India	Nifty	10968	3.4	18.0	1.0
China	Shanghai Composite	3354	6.4	16.5	18.9
South Africa	Top 40	51368	2.1	2.8	2.7
Mexico	Mexbol	37019	-1.9	1.1	-8.4
Indonesia	LQ45	779	1.2	12.9	-20.2
Malaysia	KLCI	1588	0.8	15.4	-1.7
Thailand	SET 50	851	-6.3	-0.7	-22.6
USA	Dow Jones	26428	0.5	11.3	2.8
UK	FTSE	5897	-4.2	0.8	-18.4
Japan	Nikkei	22151	-0.7	12.6	6.9
Germany	DAX	12313	-1.7	17.6	5.6
France	CAC	4783	-4.5	9.3	-8.7

Source: Bloomberg, Angel Research As of 04 Aug, 2020









**Exhibit 7: Historical Angel Top Picks/Fundamental Calls** 

Date Added	Top Picks/Fundamental	Stocks	Reco Price	Target/Revised Price	Current Status
04-08-2020	Top Picks	Alembic Pharma	1,017	1,400	Open
29-07-2020	Top Picks	Persistent Systems	885	1,085	Open
29-07-2020	Top Picks	Zensar Technologies	155	204	Open
08-06-2020	Top Picks	Swaraj Engines	1290	1,665	Open
08-06-2020	Top Picks	Endurance Tech	838	1015	Open
08-06-2020	Top Picks	IDFC First Bank	25.6	32	Open
14-07-2020	Top Picks	Axis Bank	423		Closed(14/07/2020)
03-06-2020	Top Picks	Axis Bank	424	500	Open
21-07-2020	Top Picks	Bajaj Finance	3,255		Closed(21/07/2020)
24-06-2020	Top Picks	Bajaj Finance	3,027	3,550	Open
03-06-2020	Top Picks	Bajaj Finance	2,455	3,000	Open
03-08-2020	Top Picks	Escorts Ltd	1,110		Closed(03/08/2020)
01-06-2020	Top Picks	Escorts Ltd	970	1,150	Open
01-06-2020	Top Picks	HDFC Ltd	1,756	1,950	Open
30-06-2020	Top Picks	Dr. Reddy Lab	4,516	5,000	Open
28-05-2020	Top Picks	Dr. Reddy Lab	3,877		Open
27-05-2020	Top Picks	Dhanuka Agritech	573		Closed(27/05/2020)
16-05-2020	Top Picks	Dhanuka Agritech	482	589	Open
07-05-2020	Top Picks	Dhanuka Agritech	438	520	Open
24-04-2020	Top Picks	PI Industries	1,507	2,087	Open
07-07-2020	Top Picks	Galaxy Surfactants	1,576	1,800	Open
03-07-2020	Top Picks	Galaxy Surfactants	1,600	1,750	Open
24-04-2020	Top Picks	Galaxy Surfactants	1,394	1,610	Open
05-07-2020	Top Picks	Aarti Industries	926	1,165	Open
29-04-2020	Top Picks	Aarti Industries	1,111	1,284	Open
27-04-2020	Top Picks	Aarti Industries	1,018	1,164	Open
24-04-2020	Top Picks	Aarti Industries	929	1,084	Open
11-07-2020	Top Picks	Reliance Ind.	1,878	2,277	Open
22-06-2020	Top Picks	Reliance Ind.	1,747	1,937	Open
20-05-2020	Top Picks	Reliance Ind.	1,441	1,748	Open
28-04-2020	Top Picks	Reliance Ind.	1,430	1,626	Open
24-04-2020	Top Picks	Reliance Ind.	1,372	1,520	Open
17-04-2020	Top Picks	Reliance Ind.	1,205	1,412	Open
28-04-2020	Top Picks	Britannia Ind.	3,194	3,550	Open
16-04-2020	Top Picks	Britannia Ind.	2,832	3,320	Open
06-05-2020	Top Picks	Dabur India	450		Closed(06/05/2020)
16-04-2020	Top Picks	Dabur India	501	570	Open
08-06-2020	Top Picks	Infosys	708		Closed on(08/06/2020)
16-04-2020	Top Picks	Infosys	625	841	Open
22-07-2020	Top Picks	L&T Infotech	2,338	2,611	Open
08-07-2020	Fundamental	L&T Infotech	2,054		Open
26-05-2020	Top Picks	L&T Infotech	1,787	2,038	Open
16-04-2020	Top Picks	L&T Infotech	1,493	1,803	Open
09-04-2020	Top Picks	Dr.Lal Path Labs	1,462		Closed(09/04/2020)
06-04-2020	Top Picks	Dr.Lal Path Labs	1,384	1,768	Open
04-08-2020	Top Picks	Ipca Labs	1,987	2,400	Open
06-04-2020	Top Picks	Ipca Labs	1,332	1,900	Open
05-07-2020	Top Picks	Bharti Airtel	581	672	Open
	,				1







12-05-2020	Top Picks	Bharti Airtel	560	629	Open
16-04-2020	Top Picks	Bharti Airtel	510	594	Open
09-04-2020	Top Picks	Bharti Airtel	462	543	Open
06-04-2020	Top Picks	Bharti Airtel	421	492	Open

## **Exhibit 8: Historical Angel Top Picks/Fundamental Calls**

Current Statu	Target/Revised Price	Reco Price	Stocks	Top Picks/Fundamental	Date Added
Closed on(08/06/2020		10150	P&G Hygiene	Top Picks	08-06-2020
Оре	12,230	11,128	P&G Hygiene	Top Picks	16-04-2020
Ope	11,670	10,161	P&G Hygiene	Top Picks	02-04-2020
Closed on(08/06/2020		17,160	Nestle India	Top Picks	08-06-2020
Ope	20,687	16,848	Nestle India	Top Picks	09-04-2020
Ope	17,355	15,091	Nestle India	Top Picks	30-03-2020
Closed on(08/07/202		2,185	Hindustan Unilever	Top Picks	08-07-2020
Ope	2,364	2,088	Hindustan Unilever	Top Picks	08-05-2020
Closed on(04/05/2020		2,121	Hindustan Unilever	Top Picks	04-05-2020
Ope	3,080	2,459	Hindustan Unilever	Top Picks	09-04-2020
Ope	2,461	2,140	Hindustan Unilever	Top Picks	30-03-2020
Closed on(29/07/202)		1,413	Colgate Palmolive	Top Picks	29-07-2020
Ope	1,772	1,556	Colgate Palmolive	Top Picks	28-04-2020
Ope	1,680	1,341	Colgate Palmolive	Top Picks	09-04-2020
Оре	1,450	1,241	Colgate Palmolive	Top Picks	06-04-2020
Оре	1,325	1,152	Colgate Palmolive	Top Picks	30-03-2020
Closed(13/07/2020		2,232	Avenue Supermart	Top Picks	13-07-2020
Оре	2,735	2,300	Avenue Supermart	Top Picks	09-04-2020
Оре	2,395	2,038	Avenue Supermart	Top Picks	30-03-2020
Closed(07/05/2020		1,610	Asian Paints	Top Picks	07-05-2020
Оре	2,131	1,852	Asian Paints	Top Picks	28-04-2020
Оре	1,981	1,610	Asian Paints	Top Picks	09-04-2020
Оре	2,118	1,864	Asian Paints	Top Picks	11-03-2020
Closed(21/04/2020		3,409	Ultratech Cement	Fundamental	21-04-2020
Hole	5,373	3,148	Ultratech Cement	Fundamental	30-03-2020
Оре	5,373	4,481	Ultratech Cement	Top Picks	30-10-2019
Closed(28/07/2020		914	Larsen Toubro	Top Picks	28-07-2020
Оре	1,093	951	Larsen Toubro	Top Picks	01-06-2020
Closed(25/02/2020		1,250	Larsen Toubro	Top Picks	25-02-2020
Оре	1,689	1,365	Larsen Toubro	Top Picks	29-10-2019
Closed(22/05/2020		4,235	Hawkins Cooker	Top Picks	22-05-2020
Оре	5,500	3,860	Hawkins Cooker	Top Picks	06-04-2020
Ope	4,732	4,332	Hawkins Cooker	Top Picks	28-01-2020
Ope	4,353	3,591	Hawkins Cooker	Top Picks	13-01-2020
Closed(24/04/2020		27	Inox Wind	Fundamental	24-04-2020
Hole		55	Inox Wind	Fundamental	06-06-2019
Ope	127	107	Inox Wind	Top Picks	10-08-2018
Closed(08/11/2019		6075	TTK Prestige	Top Picks	08-11-2019
Оре	8,200	7,206	TTK Prestige	Top Picks	30-11-2018
Ope	7,500	6,206	TTK Prestige	Top Picks	09-08-2018
Closed(07/10/2019	,	460	Aurobindo Pharma	Fundamental	07-10-2019
Hole		610	Aurobindo Pharma	Fundamental	26-09-2019
Ope	870	759	Aurobindo Pharma	Top Picks	07-09-2019



# **Market Outlook**

August 07, 2020



06-07-2018 Top Picks Aurobindo Pharma 603 780 Open

Source: Company, Angel Research

#### **Exhibit 9: Historical Angel Top Picks/Fundamental Calls**

Top Picks				
•	RBL Bank	121		Closed(15/04/2020)
Top Picks	RBL Bank	227		Hold
Top Picks	RBL Bank	312	410	Open
Top Picks	RBL Bank	500	650	Open
Top Picks	RBL Bank	649	775	Open
Top Picks	RBL Bank	626	690	Open
Top Picks	RBL Bank	565	670	Open
Fundamental	Yes Bank	64		Closed(02/12/2019)
Fundamental	Yes Bank	98		Hold
Fundamental	Yes Bank	168		Hold
Top Picks	Yes Bank	214	280	Open
Top Picks	Yes Bank	370	435	Open
Top Picks	Yes Bank	348	418	Open
Fundamental	Jindal Steel & Power	94		Hold
Top Picks	Jindal Steel & Power	152	250	Open
Top Picks	Jindal Steel & Power	135	249	Open
Top Picks	Jindal Steel & Power	175	320	Open
Top Picks	Jindal Steel & Power	222	350	Open
·	Shriram Transport Finance Com			Closed(15/04/2020)
·	•	987		Hold
·	-	1,047	1410	Open
·	•			Open
·	-			Open
·	•			Open
·	Bata India			Closed(26/05/2020)
·	Bata India		1,561	Open
•				Open
·	Bata India			Open
·	Bata India		,	Closed(06/02/2020)
			1.865	Hold
	Bata India			Open
·				Open
·				Open
				Open
•				Open
·				Open
·				Open
•				Closed(16/04/2020)
	·		1.830	Hold
	•			Open
·	·		.,550	Hold
	·		1100	Open
·	·			Open
				Open
Top Picks	Amber Enterprises	1,026	1,230	Open
	Top Picks Top Picks Top Picks Top Picks Fundamental Fundamental Fundamental Fundamental Top Picks	Top Picks RBL Bank Fundamental Yes Bank Fundamental Yes Bank Fundamental Yes Bank Top Picks Yes Bank Fundamental Jindal Steel & Power Top Picks Shriram Transport Finance Com Top Picks Bata India Top Picks Bata India Top Picks Bata India Top Picks Bata India Fundamental Bata India Fundamental Bata India Top Picks Bata India Top Picks Bata India Top Picks Bata India Top Picks Bata India Fundamental Bata India Fundamental Bata India Top Picks Bata Ind	Top Picks         RBL Bank         609           Top Picks         RBL Bank         649           Top Picks         RBL Bank         626           Top Picks         RBL Bank         565           Fundamental         Yes Bank         64           Fundamental         Yes Bank         98           Fundamental         Yes Bank         98           Fundamental         Yes Bank         214           Top Picks         Yes Bank         370           Top Picks         Yes Bank         348           Fundamental         Jindal Steel & Power         94           Top Picks         Jindal Steel & Power         152           Top Picks         Jindal Steel & Power         152           Top Picks         Jindal Steel & Power         175           Top Picks         Jindal Steel & Power         175           Top Picks         Jindal Steel & Power         175           Top Picks         Shriram Transport Finance Com         185           Top Picks         Shriram Transport Finance Com         1,047           Top Picks         Shriram Transport Finance Com         1,047           Top Picks         Bata India         1,265           Top Picks	Top Picks









#### **Exhibit 10: Historical Angel Top Picks/Fundamental Calls**

Current Status	Target/Revised Price	Reco Price	Stocks	Top Picks/Fundamental	Date Added
Closed(07/11/2019)		580	M&M	Top Picks	07-11-2019
Open	724	550	M&M	Top Picks	09-08-2019
Open	850	626	M&M	Top Picks	15-02-2019
Open	1050	918	M&M	Top Picks	07-06-2018
Open	990	860	M&M	Top Picks	04-05-2018
Closed(22/01/2020)		1244	HDFC Bank	Fundamental	22-01-2020
Hold	1390	1278	HDFC Bank	Fundamental	20-01-2020
Open	1390	1241	HDFC Bank	Top Picks	23-10-2019
Open	2620	2264	HDFC Bank	Top Picks	23-07-2019
Open	2500	2145	HDFC Bank	Top Picks	22-01-2019
Open	2350	2158	HDFC Bank	Top Picks	24-07-2018
Open	2315	1944	HDFC Bank	Top Picks	02-05-2018
Closed(17/08/2018)	1016	573	Matrimony.com Ltd	Top Picks	04-05-2018
Open	984	781	Matrimony.com Ltd	Top Picks	20-04-2018
Closed(31/01/2020)		138	Parag Milk Foods Limited	Top Picks	31-01-2020
Open	200	149	Parag Milk Foods Limited	Top Picks	25-10-2019
Open	306	190	Parag Milk Foods Limited	Top Picks	07-08-2019
Open	359	211	Parag Milk Foods Limited	Top Picks	12-02-2019
Open	330	256	Parag Milk Foods Limited	Top Picks	06-11-2018
Open	410	310	Parag Milk Foods Limited	Top Picks	15-05-2018
Open	333	249	Parag Milk Foods Limited	Top Picks	16-04-2018
Closed(26/05/2020)		3,732	GMM Pfaudler Limited	Fundamental	26-05-2020
Hold	3,437	2,597	GMM Pfaudler Limited	Fundamental	06-04-2020
Open	3,437	2,528	GMM Pfaudler Limited	Top Picks	29-02-2020
Hold	3,437	3,255	GMM Pfaudler Limited	Fundamental	19-02-2020
Open	3,437	2,925	GMM Pfaudler Limited	Top Picks	07-02-2020
Hold		2,979	GMM Pfaudler Limited	Fundamental	04-02-2020
Open	2,864	2,528	GMM Pfaudler Limited	Top Picks	29-01-2020
Hold		1,986	GMM Pfaudler Limited	Fundamental	15-01-2020
Open	2059	1688	GMM Pfaudler Limited	Top Picks	19-11-2019
Open	1740	1520	GMM Pfaudler Limited	Top Picks	23-09-2019
Open	1570	1470	GMM Pfaudler Limited	Top Picks	11-06-2019
Open	1400	1265	GMM Pfaudler Limited	Top Picks	13-03-2019
Open	1,287	1,170	GMM Pfaudler Limited	Top Picks	27-08-2018
Open	1,200	1,024	GMM Pfaudler Limited	Top Picks	18-08-2018
Open	1,100	984	GMM Pfaudler Limited	Top Picks	07-08-2018
Open	1,020	932	GMM Pfaudler Limited	Fundamental	29-06-2018
Open	900	818	GMM Pfaudler Limited	Fundamental	14-05-2018
Open	861	712	GMM Pfaudler Limited	Fundamental	06-04-2018
Closed(06/12/2019)		75	Ashok Leyland	Fundamental	06-12-2019
Hold		70	Ashok Leyland	Fundamental	06-06-2019
Open	156	128	Ashok Leyland	Top Picks	17-08-2018
		139	Ashok Leyland Ltd	Fundamental	07-03-2018

Source: Company, Angel Research









**Exhibit 11: Historical Angel Top Picks/Fundamental Calls** 

Current Status	Target/Revised Price	Reco Price	Stocks	Top Picks/Fundamental	Date Added
Closed(16/12/2019)		160	Greenply Industries	Fundamental	16-12-2019
Open	364	256	Greenply Industries	Fundamental	31-05-2018
Open	395	340	Greenply Industries	Fundamental	03-03-2018
Closed(16/04/2020)		402	Safari Industries	Fundamental	16-04-2020
Hold	492	392	Safari Industries	Fundamental	30-03-2020
Open	492	328	Safari Industries	Top Picks	24-03-2020
Open	807	623	Safari Industries	Top Picks	43816
Open	1,071	974	Safari Industries	Top Picks	27-08-2018
Open	1,000	868	Safari Industries	Top Picks	14-08-2018
Open	870	788	Safari Industries	Top Picks	07-08-2018
Open	800	693	Safari Industries	Top Picks	16-07-2018
Open	750	651	Safari Industries	Top Picks	16-04-2018
Open	650	532	Safari Industries	Top Picks	21-02-2018
Closed (31/05/2018)		348	HSIL Ltd	Top Picks	31-05-2018
Open	510	433	HSIL Ltd	Top Picks	16-02-2018
Closed(04/11/2019)		2500	Elantas Beck India Ltd.	Fundamental	04-11-2019
Open	2500	2155	Elantas Beck India Ltd.	Fundamental	07-02-2018
Open	410	342	ICICI Bank	Fundamental	01-06-2020
Closed(05/05/2020)		340	ICICI Bank	Fundamental	05-05-2020
Hold	440	311	ICICI Bank	Fundamental	01-04-2020
Open	590	497	ICICI Bank	Top Picks	02-03-2020
Hold	590	536	ICICI Bank	Fundamental	27-01-2020
Open	590	526	ICICI Bank	Top Picks	09-12-2019
Open	532	437	ICICI Bank	Top Picks	29-10-2019
Open	490	431	ICICI Bank	Top Picks	25-05-2019
Open	460	343	ICICI Bank	Top Picks	15-02-2019
Open	411	307	ICICI Bank	Top Picks	30-07-2018
Open	416	352	ICICI Bank	Top Picks	01-02-2018
Closed(06/03/2020)		75	Aditya Birla Capital	Fundamental	06-03-2020
Open	118	93	Aditya Birla Capital	Fundamental	06-09-2019
Open	118	89	Aditya Birla Capital	Top Picks	09-08-2019
Open	130	102	Aditya Birla Capital	Top Picks	04-06-2019
Open	218	167	Aditya Birla Capital	Top Picks	01-02-2018
Closed (25/06/2020)		242	CCL Products	Fundamental	25-06-2020
Open	360	278	CCL Products	Fundamental	04-01-2018
Closed (29/01/2020)		1,449	Nilkamal Ltd	Fundamental	03-01-2018
Open	2178	1880	Nilkamal Ltd	Fundamental	03-01-2018
Closed (15/01/2018)	850	693	Capital First Ltd	Fundamental	01-01-2018
Closed	247	205	Shreyans Industries Ltd	Fundamental	30-12-2017
Closed (09/05/2018)	160		Prism Cement Ltd	Fundamental	09-05-2018
	131	118	Prism Cement Ltd	Fundamental	21-12-2017
Closed (17/01/2018)	114	92	Menon Bearings Limited	Fundamental	18-12-2017
Closed (09/02/2018)	244	188	Ruchira Papers Ltd.	Top Picks	14-12-2017
Closed(17/05/2018)		280	Century Plyboards India	Top Picks	17-05-2018
Open	400	317	Century Plyboards India	Top Picks	28-11-2017
Closed(18/06/2018)		85	LT Foods	Top Picks	19-12-2017
,	96	74	LT Foods	Top Picks	06-11-2017







**Exhibit 12: Historical Angel Top Picks/Fundamental Calls** 

Current Status	Target/Revised Price	Reco Price	Stocks	Top Picks/Fundamental	Date Added
Closed (01/12/2017)	1277	1111	Endurance Technologies Ltd	Fundamental	16-10-2017
Closed (30/01/2020)		154	GIC Housing	Fundamental	30-01-2020
Hold		252	GIC Housing	Fundamental	06-06-2019
Open	655	533	GIC Housing	Top Picks	11-09-2017
Closed (28/01/2020)		29	Music Broadcast Limited	Fundamental	28-01-2020
Hold		58	Music Broadcast Limited	Fundamental	06-06-2019
Open	475	404	Music Broadcast Limited	Top Picks	10-10-2017
Open	434	368	Music Broadcast Limited	Top Picks	20-07-2017
Closed (30/6/2020)		65.5	L&T Finance Holdings Ltd	Fundamental	30-06-2020
Open	210	171	L&T Finance Holdings Ltd	Fundamental	03-05-2018
Closed (28/8/2017)	179	149	L&T Finance Holdings Ltd	Fundamental	07-07-2017
Closed (1/3/2018)	564	478	Syngene International	Fundamental	06-07-2017
Closed(28/01/2020)		7,065	Maruti	Top Picks	28-01-2020
Open	7,783	5558	Maruti	Top Picks	30-07-2019
Open	8,552	6705	Maruti	Top Picks	29-10-2018
Open	10820	9315	Maruti	Top Picks	27-07-2017
Closed (12/03/2018)	100	127	Karur Vysya Bank	Top Picks	05-06-2017
Closed (16/04/2020)		279	KEI Industries	Fundamental	16-04-2020
Hold	400	295	KEI Industries	Fundamental	06-04-2020
Open	400	257	KEI Industries	Top Picks	19-03-2020
Open	658	517	KEI Industries	Top Picks	21-01-2020
Hold		542	KEI Industries	Fundamental	13-11-2019
Open	556	464	KEI Industries	Top Picks	07-08-2019
Open	486	349	KEI Industries	Top Picks	12-02-2019
Open	589	481	KEI Industries	Top Picks	23-05-2018
Open	508	433	KEI Industries	Top Picks	21-05-2018
Open	486	400	KEI Industries	Top Picks	25-01-2018
Open	207	167	KEI Industries	Top Picks	04-01-2017
Closed (27/05/2020)		2,425	Alkem Lab.	Top Picks	27-05-2020
Open	3,300	2,687	Alkem Lab.	Top Picks	17-04-2020
Closed (31/05/2018)		1978	Alkem Lab	Top Picks	31-05-2018
Open	2441	1700	Alkem Lab	Top Picks	01-12-2016
Closed (18/02/2018)	534	267	Asian Granito	Top Picks	17-10-2016
Closed (17/05/2018)		460	TV Today Network	Top Picks	17-05-2018
Open	603	297	TV Today Network	Top Picks	04-08-2016
Closed(30/01/2019)		162	DHFL	Fundamental	30-01-2019
Open	720	189	DHFL	Top Picks	05-04-2016
Closed(25/06/2018)		207	Navkar Corporation	Top Picks	25-06-2018
Open	265	207	Navkar Corporation	Top Picks	05-01-2016
Closed(09/12/2019)		813	Blue Star	Top Picks	09-12-2019
Open	867	357	Blue Star	Top Picks	08-12-2015
Closed(28/01/2020)		229	Siyaram Silk Mills	Fundamental	29-01-2020
Hold		337	Siyaram Silk Mills	Fundamental	06-06-2019
Open	851	186	Siyaram Silk Mills	Top Picks	30-10-2015









Research Team Tel: 022 - 39357800 E-mail: research@angelbroking.com Website: www.angelbroking.com

#### **DISCLAIMER:**

Angel Broking Limited (hereinafter referred to as "Angel") is a registered Member of National Stock Exchange of India Limited, Bombay Stock Exchange Limited, Metropolitan Stock Exchange Limited, Multi Commodity Exchange of India Ltd and National Commodity & Derivatives Exchange Ltd It is also registered as a Depository Participant with CDSL and Portfolio Manager and Investment Adviser with SEBI. It also has registration with AMFI as a Mutual Fund Distributor. Angel Broking Limited is a registered entity with SEBI for Research Analyst in terms of SEBI (Research Analyst) Regulations, 2014 vide registration number INH000000164. Angel or its associates has not been debarred/ suspended by SEBI or any other regulatory authority for accessing /dealing in securities Market. Angel or its associates/analyst has not received any compensation / managed or co-managed public offering of securities of the company covered by Analyst during the past twelve months.

This document is solely for the personal information of the recipient, and must not be singularly used as the basis of any investment decision. Nothing in this document should be construed as investment or financial advice. Each recipient of this document should make such investigations as they deem necessary to arrive at an independent evaluation of an investment in the securities of the companies referred to in this document (including the merits and risks involved), and should consult their own advisors to determine the merits and risks of such an investment.

Reports based on technical and derivative analysis center on studying charts of a stock's price movement, outstanding positions and trading volume, as opposed to focusing on a company's fundamentals and, as such, may not match with a report on a company's fundamentals. Investors are advised to refer the Fundamental and Technical Research Reports available on our website to evaluate the contrary view, if any

The information in this document has been printed on the basis of publicly available information, internal data and other reliable sources believed to be true, but we do not represent that it is accurate or complete and it should not be relied on as such, as this document is for general guidance only. Angel Broking Limited or any of its affiliates/ group companies shall not be in any way responsible for any loss or damage that may arise to any person from any inadvertent error in the information contained in this report. Angel Broking Limited has not independently verified all the information contained within this document. Accordingly, we cannot testify, nor make any representation or warranty, express or implied, to the accuracy, contents or data contained within this document. While Angel Broking Limited endeavors to update on a reasonable basis the information discussed in this material, there may be regulatory, compliance, or other reasons that prevent us from doing so.

This document is being supplied to you solely for your information, and its contents, information or data may not be reproduced, redistributed or passed on, directly or indirectly.

Neither Angel Broking Limited, nor its directors, employees or affiliates shall be liable for any loss or damage that may arise from or in connection with the use of this information.





