

### **Market Cues**

Indian markets are likely to open flat tracking global indices and SGX Nifty.

The US stocks moved mostly higher during trading on Tuesday, extending the rebound seen over the course of the previous session. With the upward move, the major averages further offset the pullback seen late last week. The Dow increased by 0.6 percent to 23,883 and the Nasdaq rose by 1.1 percent to 8,809.

UK stocks rose sharply on Tuesday as several countries tentatively eased restrictions on movement in a bid to revive global economies. The FTSE 100 surged by 1.2 percent to 5,820.

On domestic front, Indian shares gave up early gains to end lower on Tuesday amid concerns over muted corporate earnings and increased uncertainty over the economic situation due to extended lockdown. The benchmark BSE Sensex fell by 0.8 per cent to 31,454.

## **Top Picks Update**

Exit Stock: ICICI Bank CMP: ₹341

## **News Analysis**

Coronavirus outbreak pulls down rail freight traffic to historic low

Detailed analysis on Pg2

## Investor's Ready Reckoner

Key Domestic & Global Indicators

• Stock Watch: Latest investment recommendations on 150+ stocks

Refer Pg7 onwards

## **Top Picks**

Company	Sector	Rating	CMP (₹)	Targe <del>l</del> (₹)	Upside (%)
Avenue Supermarts	Others	Виу	2,205	2,735	24.0
Nestle India	FMCG	Buy	17,420	20,687	18.8
Asian Paints	Paints	Buy	1,619	2,131	31.7
Bata India	Cement	Вυу	1,267	1,561	23.2

More Top Picks on Pg3

Domestic Indices	Chg (%)	(Pts)	(Close)
BSE Sensex	-0.8	-262	31,454
Nifty	-1	-88	9,206
Mid Cap	-1	-111	11,391
Small Cap	-1	-104	10,650
Bankex	-2.4	-542	22,142

Global Indices	Chg (%)	(Pts)	(Close)
Dow Jones	0.6	133	23,883
Nasdaq	1.1	98	8,809
FTSE	1.2	67	5,820
Nikkei	-2.8	-574	19,619
Hang Seng	1.1	255	23,869
Shanghai Com	1.3	38	2,860

Advances / Declines	BSE	NSE
Advances	838	591
Declines	1,561	1,208
Unchanged	188	113

Volumes (₹ Cr)	
BSE	2,151
NSE	48,489

Net Inflows (₹ Cr)	Net	Mtd	Ytd
FII	2,082	850	(51,385)
*MFs	8	1,100	31,191

Top Gainers	Price (₹)	Chg (%)
NIACL	125	9.7
COROMANDEL	609	7.1
DEEPAKNI	511	5.3
MAHINDCIE	104	5.0
SADBHAV	52	5.0

Top Losers	Price (₹)	Chg (%)
JUSTDIAL	348	-7.6
RADICO	293	-7.3
UBL	910	-6.2
VOLTAS	438	-6.0
SHOPERSTOP	167	-5.3
As an Man OF 2020		

As on May 05, 2020



### **Top Picks Update:**

Stock: ICICI Bank CMP: ₹341 Reco: Exit

#### Rationale:

ICICI Bank asset quality affected negatively owing to lock down and this environment advance growth would be difficult. This will keep RoE under pressure for a longer time.

### **News Analysis:**

### Coronavirus outbreak pulls down rail freight traffic to historic low

The Indian Railways saw the first drop in freight traffic in the 18 years for which the data is available as the country went into a nationwide lockdown in March to control the spread of coronavirus.

For 2019-20, freight volume declined 12.7 million tonnes (mt) while earnings from it were down Rs 2,096 crore. The distress was evident in passenger figures, too. Passenger earnings for 2019-20 contracted marginally by 1.07 per cent to Rs 50,472.20 crore. For the first 20 days of April, the national transporter saw a loss of Rs 463.30 crore in its earnings from passenger services, down 115.49 per cent from Rs 2,990.8 crore during the same period in 2019.

The contraction in earnings from passenger reservation system (PRS) and non-PRS is mainly because of advance bookings getting cancelled following uncertainties over an extension in the lockdown, and staff cost.

### **Economic and Political News**

- Banks park Rs 8.42 trn of surplus funds with RBI, hinting lending pause
- Govt to do away with mandatory washing of coal for thermal power units
- Centre raises excise duty on petrol by ₹10 per litre and on diesel by ₹13

### **Corporate News**

- Banks scout buyers for Future Retail stake after Biyani's loan default
- Tata Sons to commercialise indigenously developed testing kit 'Feluda'
- Commercial vehicle makers report zero sales in April amid Covid-19 lockdown



# **Top Picks**

Company	Market Cap (₹ Cr)	CMP (₹)	Target (₹)	Upside (%)	Rationale
Hawkins Cooker	2,432	4,597	5,500	19.7	We forecast HCL to report healthy top-line CAGR of ~14% to `976cr over FY19-22E on the back of government initiatives, new product launches, strong brand name and wide distribution network. On the bottom-line front, we estimate ~23% CAGR to `100cr due to strong revenue and operating margin improvement
Asian Paints	1,55,251	1,619	2,131	31.7	Asian Paints (APL) is India's largest paints company. We expect APL to report healthy bottom-line CAGR of ~19% over FY2019-22E due to leadership position, strong brand, wide distribution network (60,000+ dealers across the country) and improvement in operating margins (back of falling crude prices).
Bata India	16,284	1,267	1,561	23.2	We expect Bata India to report net revenue CAGR of ~11% to ~`3,974cr over FY2019-22E mainly due to increasing brand consciousness among Indian consumers, new product launches, higher number of store additions in tier II/ III cities and focus on high growth women's segment. Further, on the bottom-line front, we expect CAGR of ~20% to ₹562cr over the same period on the back of margin improvement (increasing premium product sales).
Nestle India	1,67,958	17,420	20,687	18.8	Nestle India Ltd (Nestle) manufactures and sells a variety of food products such as Milk & Nutrition, Prepared Dishes & Cooking Aids, Powdered & Liquid Beverages and Confectionery. Going forward, we expect healthy growth and profitability on the back of strong brand recall, wide distribution network (4.6mn outlets across India) and new product launches.
Colgate Palmolive	36,545	1,344	1,772	31.9	We believe that the company should ultimately be able to see sharper market share gain in toothpastes segment on the back of higher adspend and re-launch of Colgate Strong Teeth (decent traction seen in last quarter)
Avenue Supermarts	1,42,847	2,205	2,735	24.0	Avenue Supermarts owns and operates the supermarket chain 'D-MART'. Focused on value retailing, it offers a wide range of fast-moving consumer (food and non-food) products, general merchandise and apparel.We expect DMART to report consolidated revenue/PAT CAGR of 18%/26%, respectively over FY2019-22E.
P&G Hygiene	32,666	10,063	12,230	21.5	P&GHH manufactures, distributes and markets three major brands in India – Whisper, Vicks, and Old Spice. Sanitary Pads having less than 20% market penetration leaves immense growth opportunity for Whisper.  Going forward, we expect healthy growth and profitability on the back of strong brand, wide distribution network and new product launches.



# Continue....

Company	Market Cap (₹ Cr)	CMP (₹)	Target (₹)	Upside (%)	Rationale
lpca Lab	19,906	1,575	1,900	20.6	54% of revenue comes from domestic generic and API business. Generics and API continues to provide revenue growth for Ipca. Expected to outperform the Indian Pharmaceutical market(IPM) by 8%-10% p.a in FY 22.
Bharti Airtel	2,87,972	528	594	12.5	Telecom operators have increased tariffs by ~35% in Nov'19. There is a possibility of another round of tariff hikes by telecom companies in FY21 given that tariffs are still very low. If Vodafone Idea goes out of business, Bharti would benefit significantly from addition of subscribers.
Infosys	2,87,163	674	758	12.4	We expect the company to post revenue/EBITDA/PAT growth of 7.5%/3.7%/5.1% between FY19-FY22 despite Covid-19 outbreak impacting FY21 numbers. Rupee depreciation from ~71 levels to ~77 to the US dollar will have a positive impact on top line and bottom-line and will mitigate the adverse impact due to Covid-19 outbreak to a large extent.
L&T Infotech	26,610	1,528	1,803	18.0	We expect the company to post revenue/EBITDA/PAT growth of 6.7%/8.4%/4.8% between FY19-FY22 despite Covid-19 outbreak impacting FY21 numbers. We expect limited impact of Covid-19 outbreak on LTI as most IT companies have already shifted ~90% of employees to work from home.
Britannia Industries	71,629	2,979	3,550	19.2	BRIT has an overall distribution reach of 5.5 million outlets. BRIT has narrowed the gap with the No. 1 player. The gap with the largest distributed brand is now just 0.8 million outlets which it expects to bridge soon and thereby become the largest player over the medium to long term.
Dabur India	79,977	453	570	25.9	Company increased market share of the company across most of its categories. The company further improved its rural reach to 51.5k villages and is set to touch 60k villages by end of FY20. Going forward, we expect healthy growth and profitability on the back of strong brand, wide distribution network and new product launches.
Reliance Ind.	9,26,177	1,461	1,626	11.3	Reliance Industries Ltd. (RIL) is India's largest company with a dominant presence in Refining, Petrochemicals, Telecom and Retail businesses. Telecom business to witness robust growth over next few years due to tariff hikes and shift of subscribers from Vodafone Idea to other telecom players.
Alkem Lab.	31,923	2,670	3,300	23.6	67% of revenue comes from domestic generic and API business. Anti-infectives and Cronic business continues to provide revenue growth for Alkem. Expected to outperform the Indian Pharmaceutical market(IPM) by 1.5x growth rate for the next 2 years. We expect alkem to grow its top line by 13-15% in the upcoming years.
PI Industries	21,114	1,529	1,784	16.7	Market leader in fast growing custom manufacturing space catering to lading agrochemical companies globally
Galaxy Surfactants	4,807	1,356	1,610	18.7	Leader in surfactant business catering to the FMCG space with increasing share of speciality care products
Aarti Industries	19,835	1,138	1,284	12.8	Aarti Industries is well diversified across product, customer, geography and end user industry. Significant opportunity for Aarti will arise from from environmental related issues in China and companies looking to diversify supply chains.



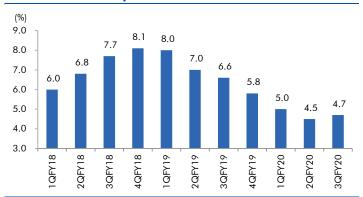
# **Fundamental Call**

Company	Market Cap (₹ Cr)	CMP (₹)	Target (₹)	Upside (%)	Rationale
CCL Products	2,488	187	360	92.5	CCL is likely to maintain the strong growth trajectory over FY18-20 backed by capacity expansion and new geographical foray
LT Finance Holding	11,538	58	150	160.6	L&T Fin's new management is on track to achieve ROE of 18% by 2020 and recent capital infusion of `3000cr would support advance growth.
Jindal Steel & Power Limited	8,767	86	NA	NA	We expect JSPL's top line to grow at 27% CAGR over FY19-FY20 on the back of strong steel demand and capacity addition. On the bottom line front, we expect JSPL to turn in to profit by FY19 on back of strong operating margin improvement.
GMM Pfaudler	5,157	3,528	NA	NA	Post the GMM Pfaudler (CMP INR 2542.5) Q3FY20 numbers we are introducing our FY22 EPS estimate of INR 114.5. We raise our target price to INR 2864 (25xFY22E EPS estimate)



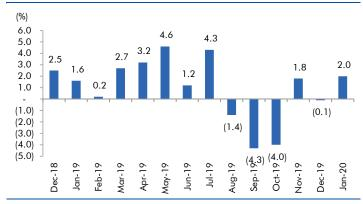
## Macro watch

#### **Exhibit 1: Quarterly GDP trends**



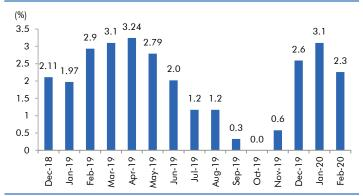
Source: CSO, Angel Research

### **Exhibit 2: IIP trends**



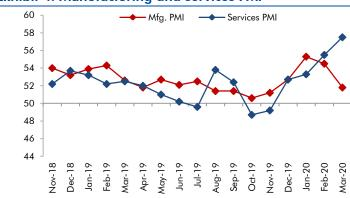
Source: MOSPI, Angel Research

### **Exhibit 3: Monthly CPI inflation trends**



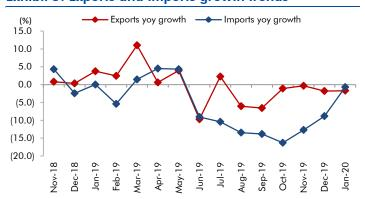
Source: MOSPI, Angel Research

## **Exhibit 4: Manufacturing and services PMI**



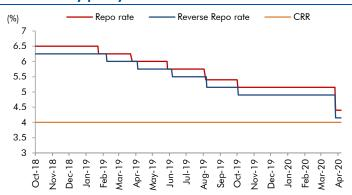
Source: Market, Angel Research; Note: Level above 50 indicates expansion

## **Exhibit 5: Exports and imports growth trends**



Source: Bloomberg, Angel Research As of 06 April, 2020

**Exhibit 6: Key policy rates** 

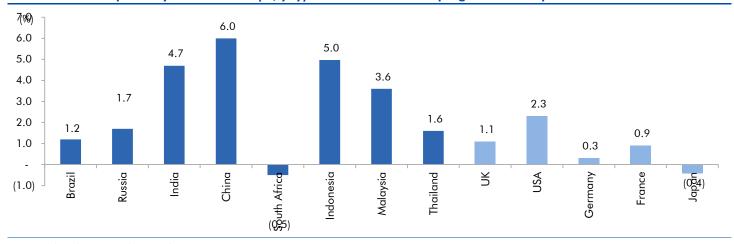


Source: RBI, Angel Research



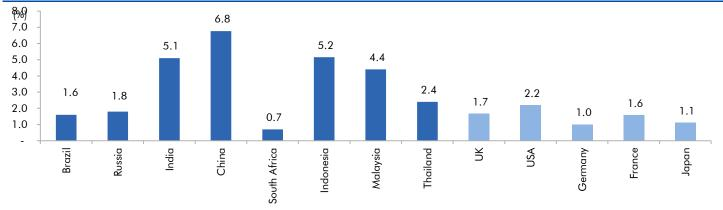
## Global watch

Exhibit 1: Latest quarterly GDP Growth (%, yoy) across select developing and developed countries



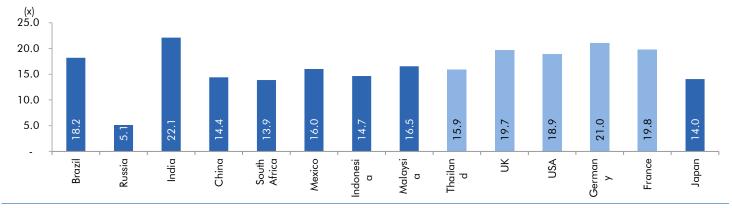
Source: Bloomberg, Angel Research

Exhibit 2: 2017 GDP Growth projection by IMF (%, yoy) across select developing and developed countries



Source: IMF, Angel Research

Exhibit 3: One year forward P-E ratio across select developing and developed countries



Source: IMF, Angel Research As of 18 March, 2020



Exhibit 4: Relative performance of indices across globe

				Returns (	%)
Country	Name of index	Closing price	1M	зм	1YR
Brazil	Bovespa	72254	-31.5	-38.6	-23.5
Russia	Micex	2573	-8.8	-16.4	1.2
India	Nifty	8084	-27.4	-34.2	-31.0
China	Shanghai Composite	2764	-8.2	-10.4	-14.9
South Africa	Top 40	40739	-14.4	-20.3	-23.2
Mexico	Mexbol	33591	-21.8	-24.7	-25.4
Indonesia	LQ45	702	-23.9	-31.2	-31.5
Malaysia	KLCI	1331	-10.7	-17.4	-19.1
Thailand	SET 50	767	-16.1	-27.9	-30.0
USA	Dow Jones	21413	-17.4	-25.2	-18.3
UK	FTSE	5415	-19.4	-29.0	-27.0
Japan	Nikkei	17820	-15.5	-23.2	-18.0
Germany	DAX	9576	-20.1	-27.6	-19.9
France	CAC	4186	-22.4	-30.7	-23.5

Source: Bloomberg, Angel Research As of 06 April, 2020







**Exhibit 7: Historical Angel Top Picks/Fundamental Calls** 

	Top Picks/Fundamental	Stocks	Reco Price	Target/Revised Price	Current Status
24-04-2020	Top Picks	PI Industries	1,507	1,784	Open
24-04-2020	Top Picks	<b>Galaxy Surfactants</b>	1,394	1,610	Open
29-04-2020	Top Picks	Aarti Industries	1,111	1,284	Open
27-04-2020	Top Picks	Aarti Industries	1,018	1,164	Open
24-04-2020	Top Picks	Aarti Industries	929	1,084	Open
28-04-2020	Top Picks	Reliance Ind.	1,430	1,626	Open
24-04-2020	Top Picks	Reliance Ind.	1,372	1,520	Open
17-04-2020	Top Picks	Reliance Ind.	1,205	1,412	Open
28-04-2020	Top Picks	Britannia Ind.	3,194	3,550	Open
16-04-2020	Top Picks	Britannia Ind.	2,832	3,320	Open
16-04-2020	Top Picks	Dabur India	501	570	Open
16-04-2020	Top Picks	Infosys	625	758	Open
16-04-2020	Top Picks	L&T Infotech	1,493	1,803	Open
09-04-2020	Top Picks	Dr.Lal Path Labs	1,462		Closed(09/04/2020)
06-04-2020	Top Picks	Dr.Lal Path Labs	1,384	1,768	Open
06-04-2020	Top Picks	Ipca Labs	1,332	1,900	Open
16-04-2020	Top Picks	Bharti Airtel	510	594	Open
09-04-2020	Top Picks	Bharti Airtel	462	543	Open
06-04-2020	Top Picks	Bharti Airtel	421	492	Open
16-04-2020	Top Picks	P&G Hygiene	11,128	12,230	Open
02-04-2020	Top Picks	P&G Hygiene	10,161	11,670	Open
09-04-2020	Top Picks	Nestle India	16,848	20,687	Open
30-03-2020	Top Picks	Nestle India	15,091	17,355	Open
04-05-2020	Top Picks	Hindustan Unilever	2,121		Closed on(04/05/2020)
09-04-2020	Top Picks	Hindustan Unilever	2,459	3,080	Open
30-03-2020	Top Picks	Hindustan Unilever	2,140	2,461	Open
28-04-2020	Top Picks	Colgate Palmolive	1,556	1,772	Open
09-04-2020	Top Picks	Colgate Palmolive	1,341	1,680	Open
06-04-2020	Top Picks	Colgate Palmolive	1,241	1,450	Open
30-03-2020	Top Picks	Colgate Palmolive	1,152	1,325	Open
09-04-2020	Top Picks	Avenue Supermart	2,300	2,735	Open
30-03-2020	Top Picks	Avenue Supermart	2,038	2,395	Open
28-04-2020	Top Picks	Asian Paints	1,852	2,131	Open
09-04-2020	Top Picks	Asian Paints	1,610	1,981	Open
11-03-2020	Top Picks	Asian Paints	1,864	2,118	Open
21-04-2020	Fundamental	Ultratech Cement	3,409	5.070	Closed(21/04/2020)
30-03-2020	Fundamental	Ultratech Cement	3,148	5,373	Hold
30-10-2019	Top Picks	Ultratech Cement	4,481	5,373	Open
25-02-2020	Top Picks	Larsen Toubro	1,250	1.400	Closed(25/02/2020)
29-10-2019	Top Picks	Larsen Toubro	1,365	1,689	Open
06-04-2020	Top Picks	Hawkins Cooker	3,860	5,500	Open
28-01-2020	Top Picks	Hawkins Cooker	4,332	4,732	Open
13-01-2020	Top Picks	Hawkins Cooker	3,591	4,353	Open
24-04-2020	Fundamental	Inox Wind	27		Closed(24/04/2020)
06-06-2019 10-08-2018	Fundamental Top Picks	Inox Wind Inox Wind	55 107	127	Hold Open











**Exhibit 8: Historical Angel Top Picks/Fundamental Calls** 

Current Status	Target/Revised Price	Reco Price	Stocks	Top Picks/Fundamental	Date Added
Closed(08/11/2019)		6075	TTK Prestige	Top Picks	08-11-2019
Open	8,200	7,206	TTK Prestige	Top Picks	30-11-2018
Open	7,500	6,206	TTK Prestige	Top Picks	09-08-2018
Closed(07/10/2019)		460	Aurobindo Pharma	Fundamental	07-10-2019
Hold		610	Aurobindo Pharma	Fundamental	26-09-2019
Open	870	759	Aurobindo Pharma	Top Picks	07-09-2019
Open	780	603	Aurobindo Pharma	Top Picks	06-07-2018
Closed(15/04/2020)		121	RBL Bank	Top Picks	15-04-2020
Hold		227	RBL Bank	Top Picks	11-03-2020
Open	410	312	RBL Bank	Top Picks	31-10-2019
Open	650	500	RBL Bank	Top Picks	22-07-2019
Open	775	649	RBL Bank	Top Picks	04-04-2019
Open	690	626	RBL Bank	Top Picks	30-08-2018
Open	670	565	RBL Bank	Top Picks	06-07-2018
Closed(02/12/2019)		64	Yes Bank	Fundamental	02-12-2019
Hold		98	Yes Bank	Fundamental	18-07-2019
Hold		168	Yes Bank	Fundamental	30-04-2019
Open	280	214	Yes Bank	Top Picks	25-01-2019
Open	435	370	Yes Bank	Top Picks	27-07-2019
Open	418	348	Yes Bank	Top Picks	06-07-2018
Hold		94	Jindal Steel & Power	Fundamental	05-10-2019
Open	250	152	Jindal Steel & Power	Top Picks	24-05-2019
Open	249	135	Jindal Steel & Power	Top Picks	07-02-2019
Open	320	175	Jindal Steel & Power	Top Picks	15-11-2018
Open	350	222	Jindal Steel & Power	Top Picks	30-06-2018
Closed(15/04/2020)		685	Shriram Transport Finance Com	Top Picks	15-04-2020
Hold		987	Shriram Transport Finance Com	Top Picks	11-03-2020
Open	1410	1,047	Shriram Transport Finance Com	Top Picks	05-02-2020
Hold	1410	1,090	Shriram Transport Finance Com	Fundamental	22-01-2020
Open	1410	1,156	Shriram Transport Finance Com	Top Picks	30-10-2019
Open	1385	1,000	Shriram Transport Finance Com	Top Picks	07-08-2019
Open	1470	1,106	Shriram Transport Finance Com	Top Picks	25-05-2019
Open	1,764	1,466	Shriram Transport Finance Com	Top Picks	20-06-2018







**Exhibit 9: Historical Angel Top Picks/Fundamental Calls** 

Date Added	Top Picks/Fundamental	Stocks	Reco Price	Target/Revised Price	Current Status
09-04-2020	Top Picks	Bata India	1,240	1,561	Open
06-04-2020	Top Picks	Bata India	1,190	1,650	Open
12-03-2020	Top Picks	Bata India	1,411	1,800	Open
06-02-2020	Fundamental	Bata India	1,856		Closed(06/02/2020)
03-09-2019	Fundamental	Bata India	1,538	1,865	Hold
03-08-2019	Top Picks	Bata India	1,310	1,525	Open
13-02-2019	Top Picks	Bata India	1,189	1,479	Open
03-11-2018	Top Picks	Bata India	1,008	1,243	Open
30-07-2018	Top Picks	Bata India	918	1,007	Open
23-07-2018	Top Picks	Bata India	842	955	Open
01-07-2018	Top Picks	Bata India	862	948	Open
18-06-2018	Top Picks	Bata India	779	896	Open
16-04-2020	Fundamental	Amber Enterprises	1,116		Closed(16/04/2020)
30-03-2020	Fundamental	Amber Enterprises	1,221	1,830	Hold
31-01-2020	Top Picks	Amber Enterprises	1,540	1,830	Open
09-01-2020	Fundamental	Amber Enterprises	1,209		Hold
25-09-2019	Top Picks	Amber Enterprises	901	1100	Open
16-02-2019	Top Picks	Amber Enterprises	637	910	Open
08-08-2018	Top Picks	Amber Enterprises	939	1135	Open
14-06-2018	Top Picks	Amber Enterprises	1,026	1,230	Open
07-11-2019	Top Picks	M&M	580		Closed(07/11/2019)
09-08-2019	Top Picks	M&M	550	724	Open
15-02-2019	Top Picks	M&M	626	850	Open
07-06-2018	Top Picks	M&M	918	1050	Open
04-05-2018	Top Picks	M&M	860	990	Open
22-01-2020	Fundamental	HDFC Bank	1244		Closed(22/01/2020)
20-01-2020	Fundamental	HDFC Bank	1278	1390	Hold
23-10-2019	Top Picks	HDFC Bank	1241	1390	Open
23-07-2019	Top Picks	HDFC Bank	2264	2620	Open
22-01-2019	Top Picks	HDFC Bank	2145	2500	Open
24-07-2018	Top Picks	HDFC Bank	2158	2350	Open
02-05-2018	Top Picks	HDFC Bank	1944	2315	Open
04-05-2018	Top Picks	Matrimony.com Ltd	573	1016	Closed(17/08/2018)
20-04-2018	Top Picks	Matrimony.com Ltd	781	984	Open
31-01-2020	Top Picks	Parag Milk Foods Limited	138		Closed(31/01/2020)
25-10-2019	Top Picks	Parag Milk Foods Limited	149	200	Open
07-08-2019	Top Picks	Parag Milk Foods Limited	190	306	Open
12-02-2019	Top Picks	Parag Milk Foods Limited	211	359	Open
06-11-2018	Top Picks	Parag Milk Foods Limited	256	330	Open
15-05-2018	Top Picks	Parag Milk Foods Limited	310	410	Open









**Exhibit 10: Historical Angel Top Picks/Fundamental Calls** 

Date Added	Top Picks/Fundamental	Stocks	Reco Price	Target/Revised Price	Current Status
16-04-2018	Top Picks	Parag Milk Foods Limited	249	333	Open
06-04-2020	Fundamental	GMM Pfaudler Limited	2,597	3,437	Hold
29-02-2020	Top Picks	GMM Pfaudler Limited	2,528	3,437	Open
19-02-2020	Fundamental	GMM Pfaudler Limited	3,255	3,437	Hold
07-02-2020	Top Picks	GMM Pfaudler Limited	2,925	3,437	Open
04-02-2020	Fundamental	GMM Pfaudler Limited	2,979		Hold
29-01-2020	Top Picks	GMM Pfaudler Limited	2,528	2,864	Open
15-01-2020	Fundamental	GMM Pfaudler Limited	1,986		Hold
19-11-2019	Top Picks	GMM Pfaudler Limited	1688	2059	Open
23-09-2019	Top Picks	GMM Pfaudler Limited	1520	1740	Open
11-06-2019	Top Picks	GMM Pfaudler Limited	1470	1570	Open
13-03-2019	Top Picks	GMM Pfaudler Limited	1265	1400	Open
27-08-2018	Top Picks	GMM Pfaudler Limited	1,170	1,287	Open
18-08-2018	Top Picks	GMM Pfaudler Limited	1,024	1,200	Open
07-08-2018	Top Picks	GMM Pfaudler Limited	984	1,100	Open
29-06-2018	Fundamental	GMM Pfaudler Limited	932	1,020	Open
14-05-2018	Fundamental	GMM Pfaudler Limited	818	900	Open
06-04-2018	Fundamental	GMM Pfaudler Limited	712	861	Open
06-12-2019	Fundamental	Ashok Leyland	75		Closed(06/12/2019)
06-06-2019	Fundamental	Ashok Leyland	70		Hold
17-08-2018	Top Picks	Ashok Leyland	128	156	Open
07-03-2018	Fundamental	Ashok Leyland Ltd	139	163	Closed (26/04/2018)
16-12-2019	Fundamental	Greenply Industries	160		Closed(16/12/2019)
31-05-2018	Fundamental	Greenply Industries	256	364	Open
03-03-2018	Fundamental	Greenply Industries	340	395	Open
16-04-2020	Fundamental	Safari Industries	402		Closed(16/04/2020)
30-03-2020	Fundamental	Safari Industries	392	492	Hold
24-03-2020	Top Picks	Safari Industries	328	492	Open
43816	Top Picks	Safari Industries	623	807	Open
27-08-2018	Top Picks	Safari Industries	974	1,071	Open
14-08-2018	Top Picks	Safari Industries	868	1,000	Open
07-08-2018	Top Picks	Safari Industries	788	870	Open
16-07-2018	Top Picks	Safari Industries	693	800	Open
16-04-2018	Top Picks	Safari Industries	651	750	Open
21-02-2018	Top Picks	Safari Industries	532	650	Open
31-05-2018	Top Picks	HSIL Ltd	348		Closed (31/05/2018)
16-02-2018	Top Picks	HSIL Ltd	433	510	Open
04-11-2019	Fundamental	Elantas Beck India Ltd.	2500		Closed(04/11/2019)
07-02-2018	Fundamental	Elantas Beck India Ltd.	2155	2500	Open











**Exhibit 11: Historical Angel Top Picks/Fundamental Calls** 

Current Status	Target/Revised Price	Reco Price	Stocks	Top Picks/Fundamental	Date Added
Closed(05/05/2020)		340	ICICI Bank	Fundamental	05-05-2020
Hold	440	311	ICICI Bank	Fundamental	01-04-2020
Open	590	497	ICICI Bank	Top Picks	02-03-2020
Hold	590	536	ICICI Bank	Fundamental	27-01-2020
Open	590	526	ICICI Bank	Top Picks	09-12-2019
Open	532	437	ICICI Bank	Top Picks	29-10-2019
Open	490	431	ICICI Bank	Top Picks	25-05-2019
Open	460	343	ICICI Bank	Top Picks	15-02-2019
Open	411	307	ICICI Bank	Top Picks	30-07-2018
Open	416	352	ICICI Bank	Top Picks	01-02-2018
Closed(06/03/2020)		75	Aditya Birla Capital	Fundamental	06-03-2020
Open	118	93	Aditya Birla Capital	Fundamental	06-09-2019
Open	118	89	Aditya Birla Capital	Top Picks	09-08-2019
Open	130	102	Aditya Birla Capital	Top Picks	04-06-2019
Open	218	167	Aditya Birla Capital	Top Picks	01-02-2018
Open	360	278	CCL Products	Fundamental	04-01-2018
Closed (29/01/2020)		1,449	Nilkamal Ltd	Fundamental	03-01-2018
Open	2178	1880	Nilkamal Ltd	Fundamental	03-01-2018
Closed (15/01/2018)	850	693	Capital First Ltd	Fundamental	01-01-2018
Closed	247	205	Shreyans Industries Ltd	Fundamental	30-12-2017
Closed (09/05/2018)	160		Prism Cement Ltd	Fundamental	09-05-2018
	131	118	Prism Cement Ltd	Fundamental	21-12-2017
Closed (17/01/2018)	114	92	Menon Bearings Limited	Fundamental	18-12-2017
Closed (09/02/2018)	244	188	Ruchira Papers Ltd.	Top Picks	14-12-2017
Closed(17/05/2018)		280	Century Plyboards India	Top Picks	17-05-2018
Open	400	317	Century Plyboards India	Top Picks	28-11-2017
Closed(18/06/2018)		85	LT Foods	Top Picks	19-12-2017
	96	74	LT Foods	Top Picks	06-11-2017
Closed (01/12/2017)	1277	1111	Endurance Technologies Ltd	Fundamental	16-10-2017
Closed (30/01/2020)		154	GIC Housing	Fundamental	30/01/2020
Hold		252	GIC Housing	Fundamental	06-06-2019
Open	655	533	GIC Housing	Top Picks	11-09-2017
Closed (28/01/2020)		29	Music Broadcast Limited	Fundamental	28-01-2020
Hold		58	Music Broadcast Limited	Fundamental	06-06-2019
Open	475	404	Music Broadcast Limited	Top Picks	10-10-2017
Open	434	368	Music Broadcast Limited	Top Picks	20-07-2017
Hold			L&T Finance Holding	Fundamental	
Open	210	171	L&T Finance Holding	Fundamental	03-05-2018
Closed (28/8/2017)	179	149	L&T Finance Holdings Ltd	Fundamental	07-07-2017







**Exhibit 12: Historical Angel Top Picks/Fundamental Calls** 

Date Added	Top Picks/Fundamental	Stocks	Reco Price	Target/Revised Price	Current Status
06-07-2017	Fundamental	Syngene International	478	564	Closed (1/3/2018)
28-01-2020	Top Picks	Maruti	7,065		Closed(28/01/2020)
30-07-2019	Top Picks	Maruti	5558	7,783	Open
29-10-2018	Top Picks	Maruti	6705	8,552	Open
27-07-2017	Top Picks	Maruti	9315	10820	Open
05-06-2017	Top Picks	Karur Vysya Bank	127	100	Closed (12/03/2018)
16-04-2020	Fundamental	KEI Industries	279		Closed (16/04/2020)
06-04-2020	Fundamental	KEI Industries	295	400	Hold
19-03-2020	Top Picks	KEI Industries	257	400	Open
21-01-2020	Top Picks	KEI Industries	517	658	Open
13-11-2019	Fundamental	KEI Industries	542		Hold
07-08-2019	Top Picks	KEI Industries	464	556	Open
12-02-2019	Top Picks	KEI Industries	349	486	Open
23-05-2018	Top Picks	KEI Industries	481	589	Open
21-05-2018	Top Picks	KEI Industries	433	508	Open
25-01-2018	Top Picks	KEI Industries	400	486	Open
04-01-2017	Top Picks	KEI Industries	167	207	Open
17-04-2020	Top Picks	Alkem Lab.	2,687	3,300	Open
31-05-2018	Top Picks	Alkem Lab	1978		Closed (31/05/2018)
01-12-2016	Top Picks	Alkem Lab	1700	2441	Open
17-10-2016	Top Picks	Asian Granito	267	534	Closed (18/02/2018)
17-05-2018	Top Picks	TV Today Network	460		Closed (17/05/2018)
04-08-2016	Top Picks	TV Today Network	297	603	Open
30-01-2019	Fundamental	DHFL	162		Closed(30/01/2019)
05-04-2016	Top Picks	DHFL	189	720	Open
25-06-2018	Top Picks	Navkar Corporation	207		Closed(25/06/2018)
05-01-2016	Top Picks	Navkar Corporation	207	265	Open
09-12-2019	Top Picks	Blue Star	813		Closed(09/12/2019)
08-12-2015	Top Picks	Blue Star	357	867	Open
29-01-2020	Fundamental	Siyaram Silk Mills	229		Closed(28/01/2020)
06-06-2019	Fundamental	Siyaram Silk Mills	337		Hold
30-10-2015	Top Picks	Siyaram Silk Mills	186	851	Open









Research Team Tel: 022 - 39357800 E-mail: research@angelbroking.com Website: www.angelbroking.com

#### DISCLAIMER:

Angel Broking Limited (hereinafter referred to as "Angel") is a registered Member of National Stock Exchange of India Limited, Bombay Stock Exchange Limited, Metropolitan Stock Exchange Limited, Multi Commodity Exchange of India Ltd and National Commodity & Derivatives Exchange Ltd It is also registered as a Depository Participant with CDSL and Portfolio Manager and Investment Adviser with SEBI. It also has registration with AMFI as a Mutual Fund Distributor. Angel Broking Limited is a registered entity with SEBI for Research Analyst in terms of SEBI (Research Analyst) Regulations, 2014 vide registration number INH000000164. Angel or its associates has not been debarred/ suspended by SEBI or any other regulatory authority for accessing /dealing in securities Market. Angel or its associates/analyst has not received any compensation / managed or co-managed public offering of securities of the company covered by Analyst during the past twelve months.

This document is solely for the personal information of the recipient, and must not be singularly used as the basis of any investment decision. Nothing in this document should be construed as investment or financial advice. Each recipient of this document should make such investigations as they deem necessary to arrive at an independent evaluation of an investment in the securities of the companies referred to in this document (including the merits and risks involved), and should consult their own advisors to determine the merits and risks of such an investment.

Reports based on technical and derivative analysis center on studying charts of a stock's price movement, outstanding positions and trading volume, as opposed to focusing on a company's fundamentals and, as such, may not match with a report on a company's fundamentals. Investors are advised to refer the Fundamental and Technical Research Reports available on our website to evaluate the contrary view, if any

The information in this document has been printed on the basis of publicly available information, internal data and other reliable sources believed to be true, but we do not represent that it is accurate or complete and it should not be relied on as such, as this document is for general guidance only. Angel Broking Limited or any of its affiliates/ group companies shall not be in any way responsible for any loss or damage that may arise to any person from any inadvertent error in the information contained in this report. Angel Broking Limited has not independently verified all the information contained within this document. Accordingly, we cannot testify, nor make any representation or warranty, express or implied, to the accuracy, contents or data contained within this document. While Angel Broking Limited endeavors to update on a reasonable basis the information discussed in this material, there may be regulatory, compliance, or other reasons that prevent us from doing so.

This document is being supplied to you solely for your information, and its contents, information or data may not be reproduced, redistributed or passed on, directly or indirectly.

Neither Angel Broking Limited, nor its directors, employees or affiliates shall be liable for any loss or damage that may arise from or in connection with the use of this information.





