

#### **Market Cues**

Indian markets are likely to open positive tracking global indices and SGX Nifty.

The US stocks showed a lack of direction for much of the trading session on Tuesday but managed to end the day mostly higher. The major averages benefited from a late move to the upside after spending the day bouncing back and forth across the unchanged line. The Dow climbed 0.6 percent to 26,828 and the Nasdaq rose 0.4 percent to a new record closing high of 10,941.

UK stocks were fluctuating on Monday as a slide in HSBC shares offset investor optimism over data showing a jump in Chinese and domestic and factory activity. The FTSE 100 plunged by 1.5 percent to 5,898.

On domestic front, Indian shares rallied on Tuesday amid short covering as the Reserve Bank of India's (RBI) Monetary Policy Committee (MPC) began its three-day deliberations and a slew of encouraging economic data from Europe, China and the U.S. raised hopes for a quick economic rebound from the coronavirus pandemic. The benchmark BSE Sensex was up by 2.1 percent to 37,687.

-	D: 1			
Top	Pic	KS A	\na	IVSIS
-				,

Stock: Alembic Pharma **CMP**: `1,017 **T.P.**: `1,400

### **News Analysis**

CIL's coal allocation under spot e-auction scheme drops 7% in April-June

Detailed analysis on Pg2

## **Investor's Ready Reckoner**

(2) Key Domestic & Global Indicators

Stock Watch: Latest investment recommendations on 150+ stocks

Refer Pg7 onwards

#### **Top Picks**

Company	Sector	Rating	CMP (₹)	Targe <del>l</del> (₹)	Upside (%)
Persistent Systems	Others	Buy	950	1,085	14.2
IDFC First Bank	Bank	Buy	27	32	23.1
Britannia Inds	FMCG	Виу	3,817	4,220	10.6
Aarti Industries	Others	Вυу	1,043	1,165	11.7

More Top Picks on Pg3

Domestic Indices	Chg (%)	(Pts)	(Close)
BSE Sensex	2.1	749	37,687
Nifty	1.8	204	11,095
Mid Cap	1.1	140	13,856
Small Cap	1.2	163	13,317
Bankex	1.9	461	24,388

Global Indices	Chg (%)	(Pts)	(Close)
Dow Jones	0.6	165	26,828
Nasdaq	0.4	39	10,941
FTSE	-1.5	-92	5,898
Nikkei	1.7	379	22,573
Hang Seng	2.0	488	24,946
Shanghai Com	0.1	4	3,371

Advances / Declines	BSE	NSE
Advances	1,686	1,220
Declines	948	643
Unchanged	148	92

Volumes (₹ Cr)	
BSE	3,470
NSE	58,734

Net Inflows (₹ Cr)	Net	Mtd	Ytd
FII	1,422	13,622	-5,484
*MFs	-300	-6,066	20,438

Top Gainers	Price (₹)	Chg (%)
VAIBHAVGBL	1,583	18.2
FSL	158	12.7
FINEORG	2,452	10.8
CAPPL	518	10.5
GESHIP	275	10.1

Top Losers	Price (₹)	Chg (%)
ERIS	510	-5.6
OMAXE	75	-4.9
DEEPAKFERT	162	-3.9
TIINDIA	502	-3.8
ADVENZYMES	208	-3.6
As on Aug 04, 2020		



#### **Top Picks Analysis**

Stock: Alembic Pharma CMP: `1,017 T.P.: `1,400

Domestic Growth – 31% of revenue comes from domestic Branded business and API business contributes 15.4%. Specialty and Acute business continue to provide revenue growth for ApII Ltd. Expected to gain market share from the current market share of 1.5% of Indian Pharmaceutical market(IPM). We expect ApII Ltd to grow its top line by 15-17% in the upcoming years. Company has incurred large capex in infrastructure in the last couple of years. An increase in capacity utilization by new product launches and improvement in MR productivity will give organic growth to ApII. Last 3 years capex at 2300 crores. New product launches and volume growth will help US business to grow by 10-15% p.a for next couple of years. Currently, ApII has 119 approved ANDA out of which 60 yet to be commercialized.

#### **News Analysis**

# CIL's coal allocation under spot e-auction scheme drops 7% in April-June

CIL's coal allocation under spot e-auction scheme registered 7.1 per cent decline to 6.89 million tonne in April-June this fiscal, in the wake of slump in fuel demand due to Covid-19 induced lockdown. Coal India Ltd (CIL) had allocated 7.42 million tonne (MT) of coal in the year-ago period, according to government data. However, the coal allocated by the PSU in June increased to 3.68 MT, compared to 2.07 MT in the corresponding month of 2019-20, it said. Coal distribution through e-auction was introduced with a view to provide access to coal for such buyers who are not able to source the dry fuel through the available institutional mechanism, as per the information available on CIL website. The purpose of e-auction is to provide equal opportunity to all intending buyers for purchasing coal through single window service. Coal India accounts for over 80 per cent of domestic coal output.

#### **Economic and Political News**

- Banks sanction Rs 1.38 trn loans to MSMEs under credit guarantee scheme
- India blocks firms from China, other neighbours in commercial coal auction

#### **Corporate News**

- NTPC Group's power generation in July rises 13% at 26.73 billion units
- Lupin gets US FDA approval to market generic diabetes drug in the US
- NMDC s produces 2.19 million tonnes of Iron ore in July, sells 2.57 MT
- Adani, Sunteck Realty, Suraksha Asset show interest in acquiring HDIL











# **Quarterly Bloomberg Brokers Consensus Estimate**

### DLF Ltd - Aug 05, 2020

Particulars (₹ cr)	1QFY21E	1QFY20	у-о-у (%)	4QFY20	q-o-q (%)
Sales	1,085	1,331	(18.4)	1,694	(35.9)
EBIDTA	650	240	170.1	317	105.1
%	59	18		19	
PAT	79	415	(80.9)	(1,858)	









# **Top Picks**

Company	Market Cap (₹ Cr)	CMP (₹)	Target (₹)	Upside (%)	Rationale
lpca Lab	25,107	1,987	2,400	20.8	54% of revenue comes from domestic generic and API business. Generics and API continues to provide revenue growth for Ipca. Expected to outperform the Indian Pharmaceutical market(IPM) by 8%-10% p.a in FY 22.
Bharti Airtel	2,99,401	549	672	22.4	Telecom operators have increased tariffs by ~35% in Nov'19. There is a possibility of another round of tariff hikes by telecom companies in FY21 given that tariffs are still very low. If Vodafone Idea goes out of business, Bharti would benefit significantly from addition of subscribers.
Britannia Industries	91,847	3,817	4,220	10.6	BRIT has an overall distribution reach of 5.5 million outlets. BRIT has narrowed the gap with the No. 1 player. The gap with the largest distributed brand is now just 0.8 million outlets which it expects to bridge soon and thereby become the largest player over the medium to long term.
Reliance Ind.	14,15,727	2,151	2,277	5.9	Reliance Industries Ltd. (RIL) is India's largest company with a dominant presence in Refining, Petrochemicals, Telecom and Retail businesses. Telecom business to witness robust growth over next few years due to tariff hikes and shift of subscribers from Vodafone Idea to other telecom players.
PI Industries	27,787	1,832	1,929	5.3	Market leader in fast growing custom manufacturing space catering to lading agrochemical companies globally
Galaxy Surfactants	5,888	1,661	1,800	8.4	Leader in surfactant business catering to the FMCG space with increasing share of speciality care products
Aarti Industries	18,177	1,043	1,165	11.7	Aarti Industries is well diversified across product, customer, geography and end user industry. Significant opportunity for Aarti will arise from from environmental related issues in China and companies looking to diversify supply chains.
Dr. Reddy Lab	77,038	4,634	5,000	7.9	Company has a very strong product portfolio with 55%-65% of its revenue coming from it's chronic which is a high growth segment and will be least impacted due to lockdown globally.
ICICI Bank	2,27,348	351	410	16.8	The Ability to raise sufficient liquidity at Low cost would be The key criteria for banks to navigate the current situation,. ICICI Bank is clearly better positioned in the liability side (in Q4FY20, Deposit grew 18% yoy and CASA ratio of 45%). ICICI Bank is trading (Core Banking Business – 1.1x FY22ABV) at a significant discount to historical average.
HDFC L <del>i</del> d	3,08,639	1,779	2,075	16.6	The sufficient liquidity at low cost would be the key criteria for NBFC/Bank to navigate the current situation, as asset side inflow is limited due to moratorium. HDFC Ltd is able to raise fund at competitive rate owing to strong operating metrics, experienced Management and industry.
L&T Infotech	42,687	2,448	2,838	15.9	We expect the company to post revenue/EBITDA/PAT growth of 6.7%/8.4%/4.8% between FY19-FY22 despite Covid-19 outbreak impacting FY21 numbers. We expect limited impact of Covid-19 outbreak on LTI as most IT companies have already shifted ~90% of employees to work from home.









# Continued....

Company	Market Cap (₹ Cr)	CMP (₹)	Targe <del>l</del> (₹)	Upside (%)	Rationale
Swaraj Engine	1,695	1,398	1,665	19.1	Swaraj Engines is engaged in the business of manufacturing diesel engines and hi-tech engine components. Diesel Engines are specifically designed for tractor application. Going forward, we expect recovery in the tractor industry (due to robust Rabi crop production, hike in MSP & the forecast of a normal monsoon) will benefit players like Swaraj Engines.
IDFC First Bank	15,173	27	32	18.5	We believe efforts to built liability franchise, fresh capital infusion and provision taken on wholesale book will help to tide over this difficult time. The IDFC First Bank is trading (0.7 x FY22ABV) at a significant discount to historical average valuations.
Endurance Tech.	13,027	926	1,110	19.9	Post Covid19, evolving consumer preference for lower ticket priced means of private transport amid pressurized incomes & awareness around social distancing are expected to act as tailwinds for domestic 2-Ws in India, 4-Ws across developed nations.
Persistent Systems	7,265	950	1,085	14.2	Company has won a large deal during the quarter which will ramp up over the next few quarters. We expect the company to post revenue/EBITDA/PAT growth of 11.6%/21.4%/19.7% between FY20-FY22 given negligible impact of Covid-19 on FY21 numbers strong deal wins, ramp up of existing projects along with margins expansion.
Zensar Technologies	3,923	174	187	7.5	Company was adversely impacted in FY2020 due to ramp down in the retail and consumer group segment. However Company has won deals worth USD 150mn during the quarter and management has said that the deal pipeline is very strong at USD 1.5bn as compared to USD 1.0bn a quarter ago. We expect the company to post revenue/EBITDA/PAT growth of 4.5%/17.8%/19.7% between FY20-FY22 given that the worst is over for the company in terms of client ramp downs.
Alembic Pharma	19,174	1,017	1,400	37.7	Expected to gain market share from the current market share of 1.5% of Indian Pharmaceutical market(IPM). We expect ApII Ltd to grow its top line by 15-17% in the upcoming years. Company has incurred large capex in infrastructure in the last couple of years.

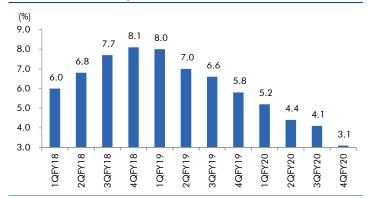
# **Fundamental Call**

Company	Market Cap (₹ Cr)	CMP (₹)	Target (₹)	Upside (%)	Rationale
Jindal Steel & Power Limited	19,799	194	NA	NA	We expect JSPL's top line to grow at 27% CAGR over FY19-FY20 on the back of strong steel demand and capacity addition. On the bottom line front, we expect JSPL to turn in to profit by FY19 on back of strong operating margin improvement.



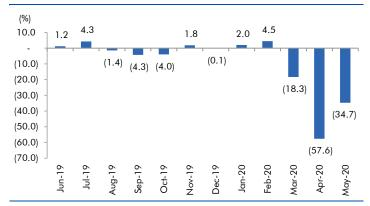
#### Macro watch

#### **Exhibit 1: Quarterly GDP trends**



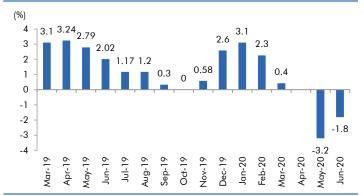
Source: CSO, Angel Research

#### **Exhibit 2: IIP trends**



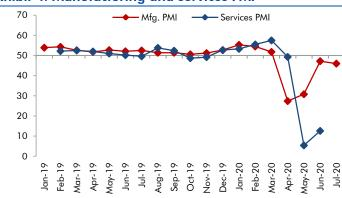
Source: MOSPI, Angel Research

#### **Exhibit 3: Monthly WPI inflation trends**



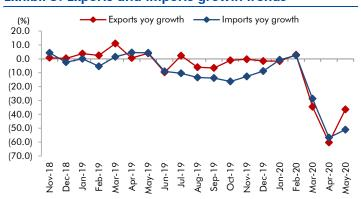
Source: MOSPI, Angel Research

#### **Exhibit 4: Manufacturing and services PMI**



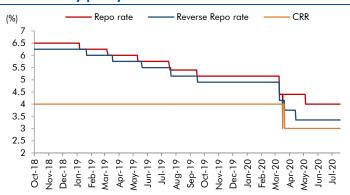
Source: Market, Angel Research; Note: Level above 50 indicates expansion

#### **Exhibit 5: Exports and imports growth trends**



Source: Bloomberg, Angel Research As of 04 Aug, 2020

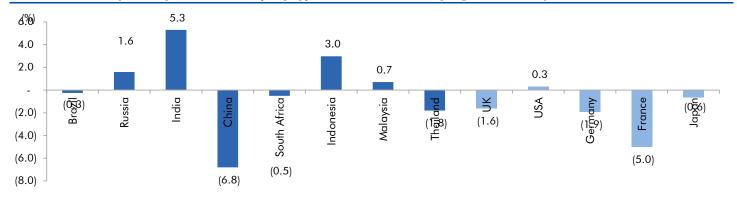
#### **Exhibit 6: Key policy rates**



Source: RBI, Angel Research

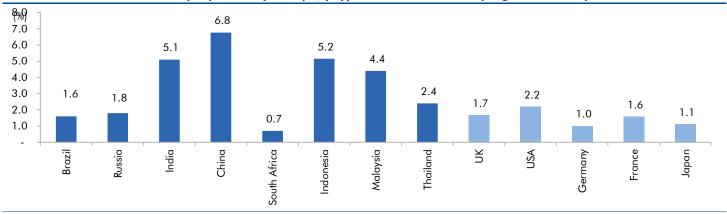
#### Global watch

Exhibit 1: Latest quarterly GDP Growth (%, yoy) across select developing and developed countries



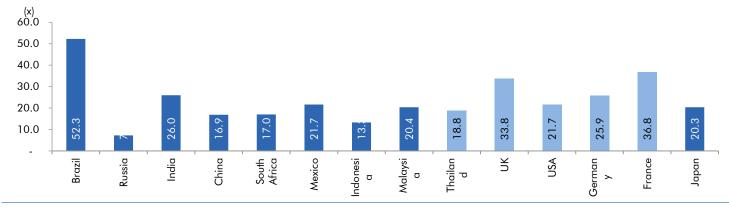
Source: Bloomberg, Angel Research As of 04 Aug, 2020

Exhibit 2: 2017 GDP Growth projection by IMF (%, yoy) across select developing and developed countries



Source: IMF, Angel Research As of 04 Aug, 2020

Exhibit 3: One year forward P-E ratio across select developing and developed countries



Source: IMF, Angel Research As of 04 Aug, 2020



Exhibit 4: Relative performance of indices across globe

				Returns (	%)
Country	Name of index	Closing price	1M	3M	1YR
Brazil	Bovespa	102912	6.4	30.5	2.8
Russia	Micex	2911	3.9	9.7	8.7
India	Nifty	10968	3.4	18.0	1.0
China	Shanghai Composite	3354	6.4	16.5	18.9
South Africa	Top 40	51368	2.1	2.8	2.7
Mexico	Mexbol	37019	-1.9	1.1	-8.4
Indonesia	LQ45	779	1.2	12.9	-20.2
Malaysia	KLCI	1588	0.8	15.4	-1.7
Thailand	SET 50	851	-6.3	-0.7	-22.6
USA	Dow Jones	26428	0.5	11.3	2.8
UK	FTSE	5897	-4.2	0.8	-18.4
Japan	Nikkei	22151	-0.7	12.6	6.9
Germany	DAX	12313	-1.7	17.6	5.6
France	CAC	4783	-4.5	9.3	-8.7

Source: Bloomberg, Angel Research As of 04 Aug, 2020









**Exhibit 7: Historical Angel Top Picks/Fundamental Calls** 

Date Added	Top Picks/Fundamental	Stocks	Reco Price	Target/Revised Price	Current Status
04-08-2020	Top Picks	Alembic Pharma	1,017	1,400	Open
29-07-2020	Top Picks	Persistent Systems	885	1,085	Open
29-07-2020	Top Picks	Zensar Technologies	155	187	Open
08-06-2020	Top Picks	Swaraj Engines	1290	1,665	Open
08-06-2020	Top Picks	Endurance Tech	838	1015	Open
08-06-2020	Top Picks	IDFC First Bank	25.6	32	Open
14-07-2020	Top Picks	Axis Bank	423		Closed(14/07/2020)
03-06-2020	Top Picks	Axis Bank	424	500	Open
21-07-2020	Top Picks	Bajaj Finance	3,255		Closed(21/07/2020)
24-06-2020	Top Picks	Bajaj Finance	3,027	3,550	Open
03-06-2020	Top Picks	Bajaj Finance	2,455	3,000	Open
03-08-2020	Top Picks	Escorts Ltd	1,110		Closed(03/08/2020)
01-06-2020	Top Picks	Escorts Ltd	970	1,150	Open
01-06-2020	Top Picks	HDFC Ltd	1,756	1,950	Open
30-06-2020	Top Picks	Dr. Reddy Lab	4,516	5,000	Open
28-05-2020	Top Picks	Dr. Reddy Lab	3,877		Open
27-05-2020	Top Picks	Dhanuka Agritech	573		Closed(27/05/2020)
16-05-2020	Top Picks	Dhanuka Agritech	482	589	Open
07-05-2020	Top Picks	Dhanuka Agritech	438	520	Open
24-04-2020	Top Picks	PI Industries	1,507	1,784	Open
07-07-2020	Top Picks	Galaxy Surfactants	1,576	1,800	Open
03-07-2020	Top Picks	Galaxy Surfactants	1,600	1,750	Open
24-04-2020	Top Picks	Galaxy Surfactants	1,394	1,610	Open
05-07-2020	Top Picks	Aarti Industries	926	1,165	Open
29-04-2020	Top Picks	Aarti Industries	1,111	1,284	Open
27-04-2020	Top Picks	Aarti Industries	1,018	1,164	Open
24-04-2020	Top Picks	Aarti Industries	929	1,084	Open
11-07-2020	Top Picks	Reliance Ind.	1,878	2,277	Open
22-06-2020	Top Picks	Reliance Ind.	1,747	1,937	Open
20-05-2020	Top Picks	Reliance Ind.	1,441	1,748	Open
28-04-2020	Top Picks	Reliance Ind.	1,430	1,626	Open
24-04-2020	Top Picks	Reliance Ind.	1,372	1,520	Open
17-04-2020	Top Picks	Reliance Ind.	1,205	1,412	Open
28-04-2020	Top Picks	Britannia Ind.	3,194	3,550	Open
16-04-2020	Top Picks	Britannia Ind.	2,832	3,320	Open
06-05-2020	Top Picks	Dabur India	450		Closed(06/05/2020)
16-04-2020	Top Picks	Dabur India	501	570	Open
08-06-2020	Top Picks	Infosys	708		Closed on(08/06/2020)
16-04-2020	Top Picks	Infosys	625	841	Open
22-07-2020	Top Picks	L&T Infotech	2,338	2,611	Open
08-07-2020	Fundamental	L&T Infotech	2,054		Open
26-05-2020	Top Picks	L&T Infotech	1,787	2,038	Open
16-04-2020	Top Picks	L&T Infotech	1,493	1,803	Open
09-04-2020	Top Picks	Dr.Lal Path Labs	1,462		Closed(09/04/2020)
06-04-2020	Top Picks	Dr.Lal Path Labs	1,384	1,768	Open
04-08-2020	Top Picks	Ipca Labs	1,987	2,400	Open
06-04-2020	Top Picks	lpca Labs	1,332	1,900	Open
05-07-2020	Top Picks	Bharti Airtel	581	672	Open
-					- <sub> </sub> -



12-05-2020	Top Picks	Bharti Airtel	560	629	Open
16-04-2020	Top Picks	Bharti Airtel	510	594	Open
09-04-2020	Top Picks	Bharti Airtel	462	543	Open
06-04-2020	Top Picks	Bharti Airtel	421	492	Open

# **Exhibit 8: Historical Angel Top Picks/Fundamental Calls**

Current Status	Target/Revised Price	Reco Price	Stocks	Top Picks/Fundamental	Date Added
Closed on(08/06/2020)		10150	P&G Hygiene	Top Picks	08-06-2020
Open	12,230	11,128	P&G Hygiene	Top Picks	16-04-2020
Open	11,670	10,161	P&G Hygiene	Top Picks	02-04-2020
Closed on(08/06/2020)		17,160	Nestle India	Top Picks	08-06-2020
Open	20,687	16,848	Nestle India	Top Picks	09-04-2020
Open	17,355	15,091	Nestle India	Top Picks	30-03-2020
Closed on(08/07/2020		2,185	Hindustan Unilever	Top Picks	08-07-2020
Open	2,364	2,088	Hindustan Unilever	Top Picks	08-05-2020
Closed on(04/05/2020)		2,121	Hindustan Unilever	Top Picks	04-05-2020
Open	3,080	2,459	Hindustan Unilever	Top Picks	09-04-2020
Open	2,461	2,140	Hindustan Unilever	Top Picks	30-03-2020
Closed on(29/07/2020		1,413	Colgate Palmolive	Top Picks	29-07-2020
Open	1,772	1,556	Colgate Palmolive	Top Picks	28-04-2020
Open	1,680	1,341	Colgate Palmolive	Top Picks	09-04-2020
Open	1,450	1,241	Colgate Palmolive	Top Picks	06-04-2020
Open	1,325	1,152	Colgate Palmolive	Top Picks	30-03-2020
Closed(13/07/2020)		2,232	Avenue Supermart	Top Picks	13-07-2020
Open	2,735	2,300	Avenue Supermart	Top Picks	09-04-2020
Open	2,395	2,038	Avenue Supermart	Top Picks	30-03-2020
Closed(07/05/2020)		1,610	Asian Paints	Top Picks	07-05-2020
Open	2,131	1,852	Asian Paints	Top Picks	28-04-2020
Open	1,981	1,610	Asian Paints	Top Picks	09-04-2020
Open	2,118	1,864	Asian Paints	Top Picks	11-03-2020
Closed(21/04/2020)		3,409	Ultratech Cement	Fundamental	21-04-2020
Hold	5,373	3,148	Ultratech Cement	Fundamental	30-03-2020
Open	5,373	4,481	Ultratech Cement	Top Picks	30-10-2019
Closed(28/07/2020)		914	Larsen Toubro	Top Picks	28-07-2020
Open	1,093	951	Larsen Toubro	Top Picks	01-06-2020
Closed(25/02/2020)		1,250	Larsen Toubro	Top Picks	25-02-2020
Open	1,689	1,365	Larsen Toubro	Top Picks	29-10-2019
Closed(22/05/2020)		4,235	Hawkins Cooker	Top Picks	22-05-2020
Open	5,500	3,860	Hawkins Cooker	Top Picks	06-04-2020
Open	4,732	4,332	Hawkins Cooker	Top Picks	28-01-2020
Open	4,353	3,591	Hawkins Cooker	Top Picks	13-01-2020
Closed(24/04/2020)		27	Inox Wind	Fundamental	24-04-2020
Hold		55	Inox Wind	Fundamental	06-06-2019
Open	127	107	Inox Wind	Top Picks	10-08-2018
Closed(08/11/2019)		6075	TTK Prestige	Top Picks	08-11-2019
Open	8,200	7,206	TTK Prestige	Top Picks	30-11-2018
Open	7,500	6,206	TTK Prestige	Top Picks	09-08-2018
Closed(07/10/2019)	,	460	Aurobindo Pharma	Fundamental	07-10-2019
Hold		610	Aurobindo Pharma	Fundamental	26-09-2019
Open	870	759	Aurobindo Pharma	Top Picks	07-09-2019





# **Market Outlook**

August 05, 2020



06-07-2018 Top Picks Aurobindo Pharma 603 780 Open

Source: Company, Angel Research

#### **Exhibit 9: Historical Angel Top Picks/Fundamental Calls**

Date Added	Top Picks/Fundamental	Stocks	Reco Price	Target/Revised Price	Current Status
15-04-2020	Top Picks	RBL Bank	121		Closed(15/04/2020)
11-03-2020	Top Picks	RBL Bank	227		Hold
31-10-2019	Top Picks	RBL Bank	312	410	Open
22-07-2019	Top Picks	RBL Bank	500	650	Open
04-04-2019	Top Picks	RBL Bank	649	775	Open
30-08-2018	Top Picks	RBL Bank	626	690	Open
06-07-2018	Top Picks	RBL Bank	565	670	Open
02-12-2019	Fundamental	Yes Bank	64		Closed(02/12/2019)
18-07-2019	Fundamental	Yes Bank	98		Hold
30-04-2019	Fundamental	Yes Bank	168		Hold
25-01-2019	Top Picks	Yes Bank	214	280	Open
27-07-2019	Top Picks	Yes Bank	370	435	Open
06-07-2018	Top Picks	Yes Bank	348	418	Open
05-10-2019	Fundamental	Jindal Steel & Power	94		Hold
24-05-2019	Top Picks	Jindal Steel & Power	152	250	Open
07-02-2019	Top Picks	Jindal Steel & Power	135	249	Open
15-11-2018	Top Picks	Jindal Steel & Power	175	320	Open
30-06-2018	Top Picks	Jindal Steel & Power	222	350	Open
15-04-2020	Top Picks	Shriram Transport Finance Com	685		Closed(15/04/2020)
11-03-2020	Top Picks	Shriram Transport Finance Com	987		Hold
05-02-2020	Top Picks	Shriram Transport Finance Com	1,047	1410	Open
20-06-2018	Top Picks	Shriram Transport Finance Com	1,090	1,410	Open
20-06-2018	Top Picks	Shriram Transport Finance Com	1,156	1,410	Open
20-06-2018	Top Picks	Shriram Transport Finance Com	1,466	1,764	Open
26-05-2020	Top Picks	Bata India	1,265		Closed(26/05/2020)
09-04-2020	Top Picks	Bata India	1,240	1,561	Open
06-04-2020	Top Picks	Bata India	1,190	1,650	Open
12-03-2020	Top Picks	Bata India	1,411	1,800	Open
06-02-2020	Fundamental	Bata India	1,856	·	Closed(06/02/2020)
03-09-2019	Fundamental	Bata India	1,538	1,865	Hold
03-08-2019	Top Picks	Bata India	1,310	1,525	Open
13-02-2019	Top Picks	Bata India	1,189	1,479	Open
03-11-2018	Top Picks	Bata India	1,008	1,243	Open
30-07-2018	Top Picks	Bata India	918	1,007	Open
23-07-2018	Top Picks	Bata India	842	955	Open
01-07-2018	Top Picks	Bata India	862	948	Open
18-06-2018	Top Picks	Bata India	779	896	Open
16-04-2020	Fundamental	Amber Enterprises	1,116		Closed(16/04/2020)
30-03-2020	Fundamental	Amber Enterprises	1,221	1,830	Hold
31-01-2020	Top Picks	Amber Enterprises	1,540	1,830	Open
09-01-2020	Fundamental	Amber Enterprises	1,209	-,-30	Hold
25-09-2019	Top Picks	Amber Enterprises	901	1100	Open
16-02-2019	Top Picks	Amber Enterprises	637	910	Open
08-08-2018	Top Picks	Amber Enterprises	939	1135	Open
	100 1100	, and Emerphises	, 0 ,	1105	Spen









### **Exhibit 10: Historical Angel Top Picks/Fundamental Calls**

Current Status	Target/Revised Price	Reco Price	Stocks	Top Picks/Fundamental	Date Added
Closed(07/11/2019)		580	M&M	Top Picks	07-11-2019
Open	724	550	M&M	Top Picks	09-08-2019
Open	850	626	M&M	Top Picks	15-02-2019
Open	1050	918	M&M	Top Picks	07-06-2018
Open	990	860	M&M	Top Picks	04-05-2018
Closed(22/01/2020)		1244	HDFC Bank	Fundamental	22-01-2020
Hold	1390	1278	HDFC Bank	Fundamental	20-01-2020
Open	1390	1241	HDFC Bank	Top Picks	23-10-2019
Open	2620	2264	HDFC Bank	Top Picks	23-07-2019
Open	2500	2145	HDFC Bank	Top Picks	22-01-2019
Open	2350	2158	HDFC Bank	Top Picks	24-07-2018
Open	2315	1944	HDFC Bank	Top Picks	02-05-2018
Closed(17/08/2018)	1016	573	Matrimony.com Ltd	Top Picks	04-05-2018
Open	984	781	Matrimony.com Ltd	Top Picks	20-04-2018
Closed(31/01/2020)		138	Parag Milk Foods Limited	Top Picks	31-01-2020
Open	200	149	Parag Milk Foods Limited	Top Picks	25-10-2019
Open	306	190	Parag Milk Foods Limited	Top Picks	07-08-2019
Open	359	211	Parag Milk Foods Limited	Top Picks	12-02-2019
Open	330	256	Parag Milk Foods Limited	Top Picks	06-11-2018
Open	410	310	Parag Milk Foods Limited	Top Picks	15-05-2018
Open	333	249	Parag Milk Foods Limited	Top Picks	16-04-2018
Closed(26/05/2020)		3,732	GMM Pfaudler Limited	Fundamental	26-05-2020
Hold	3,437	2,597	GMM Pfaudler Limited	Fundamental	06-04-2020
Open	3,437	2,528	GMM Pfaudler Limited	Top Picks	29-02-2020
Hold	3,437	3,255	GMM Pfaudler Limited	Fundamental	19-02-2020
Open	3,437	2,925	GMM Pfaudler Limited	Top Picks	07-02-2020
Hold		2,979	GMM Pfaudler Limited	Fundamental	04-02-2020
Open	2,864	2,528	GMM Pfaudler Limited	Top Picks	29-01-2020
Hold		1,986	GMM Pfaudler Limited	Fundamental	15-01-2020
Open	2059	1688	GMM Pfaudler Limited	Top Picks	19-11-2019
Open	1740	1520	GMM Pfaudler Limited	Top Picks	23-09-2019
Open	1570	1470	GMM Pfaudler Limited	Top Picks	11-06-2019
Open	1400	1265	GMM Pfaudler Limited	Top Picks	13-03-2019
Open	1,287	1,170	GMM Pfaudler Limited	Top Picks	27-08-2018
Open	1,200	1,024	GMM Pfaudler Limited	Top Picks	18-08-2018
Open	1,100	984	GMM Pfaudler Limited	Top Picks	07-08-2018
Open	1,020	932	GMM Pfaudler Limited	Fundamental	29-06-2018
Open	900	818	GMM Pfaudler Limited	Fundamental	14-05-2018
Open	861	712	GMM Pfaudler Limited	Fundamental	06-04-2018
Closed(06/12/2019)		75	Ashok Leyland	Fundamental	06-12-2019
Hold		70	Ashok Leyland	Fundamental	06-06-2019
Open	156	128	Ashok Leyland	Top Picks	17-08-2018
	163	139	Ashok Leyland Ltd	Fundamental	07-03-2018

Source: Company, Angel Research









**Exhibit 11: Historical Angel Top Picks/Fundamental Calls** 

Date Added	Top Picks/Fundamental	Stocks	Reco Price	Target/Revised Price	Current Status
16-12-2019	Fundamental	Greenply Industries	160		Closed(16/12/2019)
31-05-2018	Fundamental	Greenply Industries	256	364	Open
03-03-2018	Fundamental	Greenply Industries	340	395	Open
16-04-2020	Fundamental	Safari Industries	402		Closed(16/04/2020)
30-03-2020	Fundamental	Safari Industries	392	492	Hold
24-03-2020	Top Picks	Safari Industries	328	492	Open
43816	Top Picks	Safari Industries	623	807	Open
27-08-2018	Top Picks	Safari Industries	974	1,071	Open
14-08-2018	Top Picks	Safari Industries	868	1,000	Open
07-08-2018	Top Picks	Safari Industries	788	870	Open
16-07-2018	Top Picks	Safari Industries	693	800	Open
16-04-2018	Top Picks	Safari Industries	651	750	Open
21-02-2018	Top Picks	Safari Industries	532	650	Open
31-05-2018	Top Picks	HSIL Ltd	348		Closed (31/05/2018)
16-02-2018	Top Picks	HSIL Ltd	433	510	Open
04-11-2019	Fundamental	Elantas Beck India Ltd.	2500		Closed(04/11/2019)
07-02-2018	Fundamental	Elantas Beck India Ltd.	2155	2500	Open
01-06-2020	Fundamental	ICICI Bank	342	410	Open
05-05-2020	Fundamental	ICICI Bank	340		Closed(05/05/2020)
01-04-2020	Fundamental	ICICI Bank	311	440	Hold
02-03-2020	Top Picks	ICICI Bank	497	590	Open
27-01-2020	Fundamental	ICICI Bank	536	590	Hold
09-12-2019	Top Picks	ICICI Bank	526	590	Open
29-10-2019	Top Picks	ICICI Bank	437	532	Open
25-05-2019	Top Picks	ICICI Bank	431	490	Open
15-02-2019	Top Picks	ICICI Bank	343	460	Open
30-07-2018	Top Picks	ICICI Bank	307	411	Open
01-02-2018	Top Picks	ICICI Bank	352	416	Open
06-03-2020	Fundamental	Aditya Birla Capital	75		Closed(06/03/2020)
06-09-2019	Fundamental	Aditya Birla Capital	93	118	Open
09-08-2019	Top Picks	Aditya Birla Capital	89	118	Open
04-06-2019	Top Picks	Aditya Birla Capital	102	130	Open
01-02-2018	Top Picks	Aditya Birla Capital	167	218	Open
25-06-2020	Fundamental	CCL Products	242		Closed (25/06/2020)
04-01-2018	Fundamental	CCL Products	278	360	Open
03-01-2018	Fundamental	Nilkamal Ltd	1,449		Closed (29/01/2020)
03-01-2018	Fundamental	Nilkamal Ltd	1880	2178	Open
01-01-2018	Fundamental	Capital First Ltd	693	850	Closed (15/01/2018)
30-12-2017	Fundamental	Shreyans Industries Ltd	205	247	Closed
09-05-2018	Fundamental	Prism Cement Ltd		160	Closed (09/05/2018)
21-12-2017	Fundamental	Prism Cement Ltd	118	131	
18-12-2017	Fundamental	Menon Bearings Limited	92	114	Closed (17/01/2018)
14-12-2017	Top Picks	Ruchira Papers Ltd.	188	244	Closed (09/02/2018)
17-05-2018	Top Picks	Century Plyboards India	280		Closed(17/05/2018)
28-11-2017	Top Picks	Century Plyboards India	317	400	Open
19-12-2017	Top Picks	LT Foods	85		Closed(18/06/2018)
06-11-2017	Top Picks	LT Foods	74	96	









**Exhibit 12: Historical Angel Top Picks/Fundamental Calls** 

Current Status	Target/Revised Price	Reco Price	Stocks	Top Picks/Fundamental	Date Added
Closed (01/12/2017)	1277	1111	Endurance Technologies Ltd	Fundamental	16-10-2017
Closed (30/01/2020)		154	GIC Housing	Fundamental	30-01-2020
Hold		252	GIC Housing	Fundamental	06-06-2019
Open	655	533	GIC Housing	Top Picks	11-09-2017
Closed (28/01/2020)		29	Music Broadcast Limited	Fundamental	28-01-2020
Hold		58	Music Broadcast Limited	Fundamental	06-06-2019
Open	475	404	Music Broadcast Limited	Top Picks	10-10-2017
Open	434	368	Music Broadcast Limited	Top Picks	20-07-2017
Closed (30/6/2020)		65.5	L&T Finance Holdings Ltd	Fundamental	30-06-2020
Open	210	171	L&T Finance Holdings Ltd	Fundamental	03-05-2018
Closed (28/8/2017)	179	149	L&T Finance Holdings Ltd	Fundamental	07-07-2017
Closed (1/3/2018)	564	478	Syngene International	Fundamental	06-07-2017
Closed(28/01/2020)		7,065	Maruti	Top Picks	28-01-2020
Open	7,783	5558	Maruti	Top Picks	30-07-2019
Open	8,552	6705	Maruti	Top Picks	29-10-2018
Open	10820	9315	Maruti	Top Picks	27-07-2017
Closed (12/03/2018)	100	127	Karur Vysya Bank	Top Picks	05-06-2017
Closed (16/04/2020)		279	KEI Industries	Fundamental	16-04-2020
Hold	400	295	KEI Industries	Fundamental	06-04-2020
Open	400	257	KEI Industries	Top Picks	19-03-2020
Open	658	517	KEI Industries	Top Picks	21-01-2020
Hold		542	KEI Industries	Fundamental	13-11-2019
Open	556	464	KEI Industries	Top Picks	07-08-2019
Open	486	349	KEI Industries	Top Picks	12-02-2019
Open	589	481	KEI Industries	Top Picks	23-05-2018
Open	508	433	KEI Industries	Top Picks	21-05-2018
Open	486	400	KEI Industries	Top Picks	25-01-2018
Open	207	167	KEI Industries	Top Picks	04-01-2017
Closed (27/05/2020)		2,425	Alkem Lab.	Top Picks	27-05-2020
Open	3,300	2,687	Alkem Lab.	Top Picks	17-04-2020
Closed (31/05/2018)		1978	Alkem Lab	Top Picks	31-05-2018
Open	2441	1700	Alkem Lab	Top Picks	01-12-2016
Closed (18/02/2018)	534	267	Asian Granito	Top Picks	17-10-2016
Closed (17/05/2018)		460	TV Today Network	Top Picks	17-05-2018
Open	603	297	TV Today Network	Top Picks	04-08-2016
Closed(30/01/2019)		162	DHFL	Fundamental	30-01-2019
Open	720	189	DHFL	Top Picks	05-04-2016
Closed(25/06/2018)		207	Navkar Corporation	Top Picks	25-06-2018
Open	265	207	Navkar Corporation	Top Picks	05-01-2016
Closed(09/12/2019)		813	Blue Star	Top Picks	09-12-2019
Open	867	357	Blue Star	Top Picks	08-12-2015
Closed(28/01/2020)		229	Siyaram Silk Mills	Fundamental	29-01-2020
Hold		337	Siyaram Silk Mills	Fundamental	06-06-2019
Open	851	186	Siyaram Silk Mills	Top Picks	30-10-2015









Research Team Tel: 022 - 39357800 E-mail: research@angelbroking.com Website: www.angelbroking.com

#### **DISCLAIMER:**

Angel Broking Limited (hereinafter referred to as "Angel") is a registered Member of National Stock Exchange of India Limited, Bombay Stock Exchange Limited, Metropolitan Stock Exchange Limited, Multi Commodity Exchange of India Ltd and National Commodity & Derivatives Exchange Ltd It is also registered as a Depository Participant with CDSL and Portfolio Manager and Investment Adviser with SEBI. It also has registration with AMFI as a Mutual Fund Distributor. Angel Broking Limited is a registered entity with SEBI for Research Analyst in terms of SEBI (Research Analyst) Regulations, 2014 vide registration number INH000000164. Angel or its associates has not been debarred/ suspended by SEBI or any other regulatory authority for accessing /dealing in securities Market. Angel or its associates/analyst has not received any compensation / managed or co-managed public offering of securities of the company covered by Analyst during the past twelve months.

This document is solely for the personal information of the recipient, and must not be singularly used as the basis of any investment decision. Nothing in this document should be construed as investment or financial advice. Each recipient of this document should make such investigations as they deem necessary to arrive at an independent evaluation of an investment in the securities of the companies referred to in this document (including the merits and risks involved), and should consult their own advisors to determine the merits and risks of such an investment.

Reports based on technical and derivative analysis center on studying charts of a stock's price movement, outstanding positions and trading volume, as opposed to focusing on a company's fundamentals and, as such, may not match with a report on a company's fundamentals. Investors are advised to refer the Fundamental and Technical Research Reports available on our website to evaluate the contrary view, if any

The information in this document has been printed on the basis of publicly available information, internal data and other reliable sources believed to be true, but we do not represent that it is accurate or complete and it should not be relied on as such, as this document is for general guidance only. Angel Broking Limited or any of its affiliates/ group companies shall not be in any way responsible for any loss or damage that may arise to any person from any inadvertent error in the information contained in this report. Angel Broking Limited has not independently verified all the information contained within this document. Accordingly, we cannot testify, nor make any representation or warranty, express or implied, to the accuracy, contents or data contained within this document. While Angel Broking Limited endeavors to update on a reasonable basis the information discussed in this material, there may be regulatory, compliance, or other reasons that prevent us from doing so.

This document is being supplied to you solely for your information, and its contents, information or data may not be reproduced, redistributed or passed on, directly or indirectly.

Neither Angel Broking Limited, nor its directors, employees or affiliates shall be liable for any loss or damage that may arise from or in connection with the use of this information.







