

Market Cues

Indian markets are likely to open negative tracking global indices and SGX Nifty.

The US stocks saw considerable volatility over the course of the trading session on Friday before eventually ending the day mostly higher. The major averages all moved to the upside late in the session, with the tech-heavy Nasdaq showing a particularly strong upward move. The Dow went up by 0.4 percent to 26,428 while the Nasdaq rose by 1.5 percent to 10,745.

UK stocks ended lower on Friday, with stocks giving up early gains following a selloff in the final hour, as the mood turned bearish due to worries about the economic impact of the coronavirus pandemic. The FTSE 100 plunged by 1.5 percent to 5,898.

On domestic front, Indian shares ended lower for a third day running on Friday as weak GDP data from the U.S. and Europe rekindled concern the economic recovery from the coronavirus pandemic is stalling. The benchmark BSE Sensex fell by 0.3 percent to 37,607.

News Analysis	N 1	A 1	
I TOVO MIIGINOIS	NAME	Ana	VCIC
	146442	Alla	IYƏIƏ

Non-food credit growth slows to 6.7% in June from 11% in previous month

Detailed analysis on Pg2

Investor's Ready Reckoner

(7) Key Domestic & Global Indicators

• Stock Watch: Latest investment recommendations on 150+ stocks

Refer Pg7 onwards

Top Picks

Company	Sector	Rating	CMP (₹)	Targe l (₹)	Upside (%)
Persistent Systems	Others	Buy	918	1,085	18.2
IDFC First Bank	Bank	Buy	27	32	18.5
Britannia Inds	FMCG	Вυу	3,824	4,220	10.4
Aarti Industries	Others	Buy	990	1,165	17.7

More Top Picks on Pg3

Domestic Indices	Chg (%)	(Pts)	(Close)
BSE Sensex	-0.3	-129	37,607
Nifty	-0.3	29	11,074
Mid Cap	0.4	49	13,759
Small Cap	0.8	105	13,022
Bankex	-0.1	-28	24,599

Global Indices	Chg (%)	(Pts)	(Close)
Dow Jones	0.4	115	26,428
Nasdaq	1.5	157	10,745
FTSE	-1.5	-92	5,898
Nikkei	-2.8	-629	21,710
Hang Seng	-0.5	-115	24,595
Shanghai Com	0.7	23	3,310

Advances / Declines	BSE	NSE
Advances	1,177	821
Declines	1,487	1,021
Unchanged	171	85

Volumes (₹ Cr)	
BSE	3,514
NSE	62,139

Net Inflows (₹ Cr)	Net	Mtd	Ytd
FII	1,422	13,622	-5,484
*MFs	-300	-6,066	20,438

Top Gainers	Price (₹)	Chg (%)
LAURUSLABS	934	18.0
ESSELPRO	234	14.1
DEEPAKFERT	160	9.7
TORNTPHARM	2663	9.3
SHILPAMED	552	9.1

Top Losers	Price (₹)	Chg (%)
RELINFRA	28	-5.0
ZENSARTECH	160	-5.3
TVSSRICHAK	1426	-5.5
CHOLAFIN	203	-5.4
SADBHAV	43	-5.0
4 11 01 0000		









News Analysis:

Non-food credit growth slows to 6.7% in June from 11% in previous month

Non-food credit growth of banks slowed to 6.7 per cent in June, as against a growth of 11.1 per cent in the same month previous year, according to the Reserve Bank of India. The loan growth in June 2020 was nearly the same as in May. Personal loans continued to perform well, registering a growth of 10.5 per cent in June 2020, almost similar to May 2020 but lower than 16.6 per cent growth in June 2019, RBI's Sectoral Deployment of Bank Credit for June 2020 showed. Vehicle loan registered an accelerated growth in June 2020 as against its level in the previous month and the corresponding period last year. Housing loans have also continued to perform well. Credit growth to industry grew by 2.2 per cent in the month, as compared to 6.4 per cent growth in June 2019. Advances to large industries increased by 3.7 per cent in June 2020, over 7.6 per cent in the same period previous year.

Within industry, credit growth to food processing, beverage & tobacco, petroleum, coal products & nuclear fuels, and paper & paper products accelerated in June, compared to the corresponding month a year ago. Loan growth to infrastructure has also picked up in June vis-a-vis its level in the previous month, though it is much lower than in June 2019. "However, credit growth to chemicals & chemical products, cement & cement products, construction, gems & jewellery, glass & glassware and all engineering decelerated/contracted," the RBI said.

Economic and Political News

- Bengal takes Rs 1,022-cr transition loan from Centre to help power discoms
- AllB in talks with India for financing of \$8-billion health infra scheme
- Apple vendors, Samsung propose Rs 11 trn mobile phone production in India
- Fiscal deficit at 83.2% of budget estimates in Q1 on poor tax collection
- Eight core industries output down 4th month in a row, shrinks 15% in June

Corporate News

- Nisus Finance to invest Rs 500 cr in distressed realty projects by March
- Polycab India eyes international markets amid anti-China sentiments
- IRB Infra wins NHAI contract for executing Vadodara-Mumbai Expressway
- Covid-19 impact: JSW Energy calls off acquisition of GMR Kamalanga Energy
- Govt to spend Rs 11.85 cr for funding 112 agri start-ups this year: Tomar











Top Picks

Company	Market Cap (₹ Cr)	CMP (₹)	Target (₹)	Upside (%)	Rationale
Ipca Lab	23,803	1,884	1,900	0.9	54% of revenue comes from domestic generic and API business. Generics and API continues to provide revenue growth for Ipca. Expected to outperform the Indian Pharmaceutical market(IPM) by 8%-10% p.a in FY 22.
Bharti Airtel	3,02,702	555	672	21.1	Telecom operators have increased tariffs by ~35% in Nov'19. There is a possibility of another round of tariff hikes by telecom companies in FY21 given that tariffs are still very low. If Vodafone Idea goes out of business, Bharti would benefit significantly from addition of subscribers.
Britannia Industries	92,025	3,824	4,220	10.4	BRIT has an overall distribution reach of 5.5 million outlets. BRIT has narrowed the gap with the No. 1 player. The gap with the largest distributed brand is now just 0.8 million outlets which it expects to bridge soon and thereby become the largest player over the medium to long term.
Reliance Ind.	13,60,063	2,067	2,178	5.4	Reliance Industries Ltd. (RIL) is India's largest company with a dominant presence in Refining, Petrochemicals, Telecom and Retail businesses. Telecom business to witness robust growth over next few years due to tariff hikes and shift of subscribers from Vodafone Idea to other telecom players.
PI Industries	26,705	1,760	1,929	9.6	Market leader in fast growing custom manufacturing space catering to lading agrochemical companies globally
Galaxy Surfactants	5,742	1,619	1,800	11.1	Leader in surfactant business catering to the FMCG space with increasing share of speciality care products
Aarti Industries	17,253	990	1,165	17.7	Aarti Industries is well diversified across product, customer, geography and end user industry. Significant opportunity for Aarti will arise from from environmental related issues in China and companies looking to diversify supply chains.
Dr. Reddy Lab	75,169	4,522	5,000	10.6	Company has a very strong product portfolio with 55%-65% of its revenue coming from it's chronic which is a high growth segment and will be least impacted due to lockdown globally.
ICICI Bank	2,24,660	347	410	18.2	The Ability to raise sufficient liquidity at Low cost would be The key criteria for banks to navigate the current situation,. ICICI Bank is clearly better positioned in the liability side (in Q4FY20, Deposit grew 18% yoy and CASA ratio of 45%). ICICI Bank is trading (Core Banking Business – 1.1x FY22ABV) at a significant discount to historical average.
HDFC Ltd	3,09,255	1,783	2,075	16.4	The sufficient liquidity at low cost would be the key criteria for NBFC/Bank to navigate the current situation, as asset side inflow is limited due to moratorium. HDFC Ltd is able to raise fund at competitive rate owing to strong operating metrics, experienced Management and industry.









Continued....

Company	Market Cap (₹ Cr)	CMP (₹)	Target (₹)	Upside (%)	Rationale
Escorts	15,288	1,134	1,275	12.5	Escorts is a prominent tractor player domestically with market share in excess of 11%. With rural India relatively less impacted due to Covid-19, record food-grain procurement by government agencies as well as expectation of normal monsoon 2020, we expect the tractor industry to outperform the larger automobile space in FY21E with Escorts a key beneficiary.
L&T Infotech	42,063	2,412	2,838	17.7	We expect the company to post revenue/EBITDA/PAT growth of $6.7\%/8.4\%/4.8\%$ between FY19-FY22 despite Covid-19 outbreak impacting FY21 numbers. We expect limited impact of Covid-19 outbreak on LTI as most IT companies have already shifted $\sim\!90\%$ of employees to work from home.
Swaraj Engine	1,639	1,351	1,665	23.2	Swaraj Engines is engaged in the business of manufacturing diesel engines and hi-tech engine components. Diesel Engines are specifically designed for tractor application. Going forward, we expect recovery in the tractor industry (due to robust Rabi crop production, hike in MSP & the forecast of a normal monsoon) will benefit players like Swaraj Engines.
IDFC First Bank	15,145	27	32	18.5	We believe efforts to built liability franchise, fresh capital infusion and provision taken on wholesale book will help to tide over this difficult time. The IDFC First Bank is trading (0.7 x FY22ABV) at a significant discount to historical average valuations.
Endurance Tech.	12,729	905	1,110	22.7	Post Covid19, evolving consumer preference for lower ticket priced means of private transport amid pressurized incomes & awareness around social distancing are expected to act as tailwinds for domestic 2-Ws in India, 4-Ws across developed nations.
Persistent Systems	7,016	918	1,085	18.2	Persistent Systems Ltd. has posted a very strong set of numbers for Q1FY21 with dollar revenue growth of 3.1% qoq. Services business grew by 1.8% qoq to USD 108.2mn while the IP business also posted strong growth. Company has also reported improvement in margins due to tight cost control. Company has won a large deal during the quarter which will ramp up over the next few quarters. The new management's focus on annuity deals is expected to lead to stable growth going forward. We expect the company to post revenue/EBITDA/PAT growth of 11.6%/21.4%/19.7% between FY20-FY22 given negligible impact of Covid-19 on FY21 numbers strong deal wins, ramp up of existing projects along with margins expansion.
Zensar Technologies	3,603	160	187	16.9	Zensar Technologies is one of the leading IT service providers to the High tech verticals. Company was adversely impacted in FY2020 due to ramp down in the retail and consumer group segment. The retail and consumer group segment has gone down substantially from 27.1% of revenues in FY2018 to 20.7% of revenues in FY2020. Company has won deals worth USD 150mn during the quarter and management has said that the deal pipeline is very strong at USD 1.5bn as compared to USD 1.0bn a quarter ago. We expect the company to post revenue/EBITDA/PAT growth of 4.5%/17.8%/19.7% between FY20-FY22 given that the worst is over for the company in terms of client ramp downs.





Fundamental Call

Company	Market Cap (₹ Cr)	CMP (₹)	Target (₹)	Upside (%)	Rationale
Jindal Steel & Power Limited	18,865	185	NA	NA	We expect JSPL's top line to grow at 27% CAGR over FY19-FY20 on the back of strong steel demand and capacity addition. On the bottom line front, we expect JSPL to turn in to profit by FY19 on back of strong operating margin improvement.





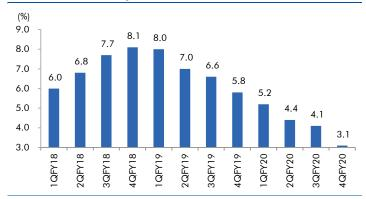






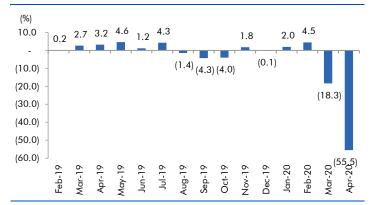
Macro watch

Exhibit 1: Quarterly GDP trends



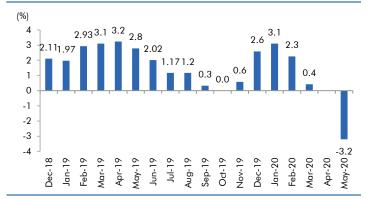
Source: CSO, Angel Research

Exhibit 2: IIP trends



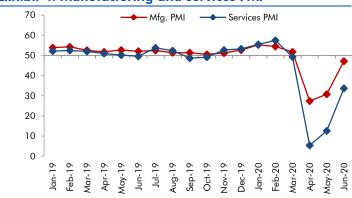
Source: MOSPI, Angel Research

Exhibit 3: Monthly WPI inflation trends



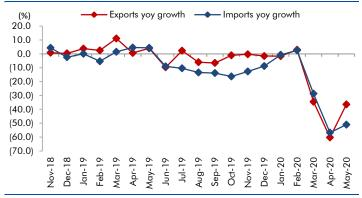
Source: MOSPI, Angel Research

Exhibit 4: Manufacturing and services PMI



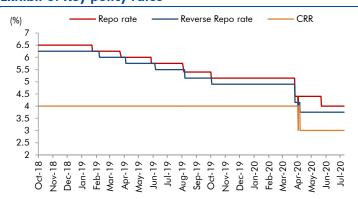
Source: Market, Angel Research; Note: Level above 50 indicates expansion

Exhibit 5: Exports and imports growth trends



Source: Bloomberg, Angel Research As of 09 July, 2020

Exhibit 6: Key policy rates

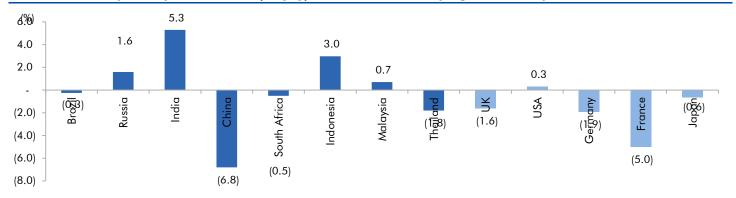


Source: RBI, Angel Research



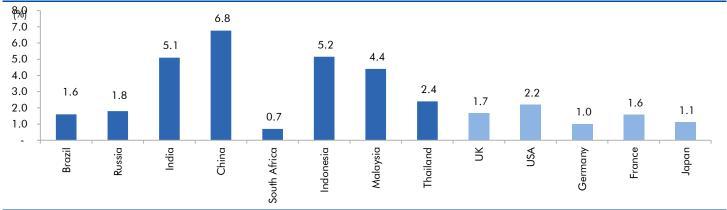
Global watch

Exhibit 1: Latest quarterly GDP Growth (%, yoy) across select developing and developed countries



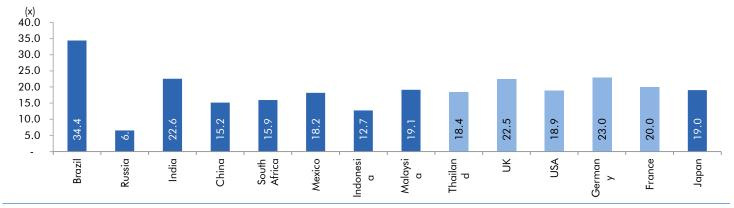
Source: Bloomberg, Angel Research As of 29 June, 2020

Exhibit 2: 2017 GDP Growth projection by IMF (%, yoy) across select developing and developed countries



Source: IMF, Angel Research As of 29 June, 2020

Exhibit 3: One year forward P-E ratio across select developing and developed countries



Source: IMF, Angel Research As of 29 June, 2020



Exhibit 4: Relative performance of indices across globe

				Returns (%)
Country	Name of index	Closing price	1M	3M	1YR
Brazil	Bovespa	97761	0.1	24.3	-6.5
Russia	Micex	2825	1.0	7.3	1.7
India	Nifty	10780	6.0	23.2	-6.7
China	Shanghai Composite	3345	13.9	18.8	14.0
South Africa	Top 40	50922	1.7	11.0	-1.3
Mexico	Mexbol	37837	-3.4	9.5	-11.3
Indonesia	LQ45	791	-0.5	13.0	-21.8
Malaysia	KLCI	1575	0.0	15.7	-6.1
Thailand	SET 50	907	-3.6	11.2	-20.6
USA	Dow Jones	25890	-5.9	10.5	-3.4
UK	FTSE	6190	-4.7	9.0	-18.0
Japan	Nikkei	22484	-2.6	16.2	4.3
Germany	DAX	12616	-1.6	22.1	0.6
France	CAC	5043	-2.6	11.9	-9.8

Source: Bloomberg, Angel Research As of 09 July, 2020

Exhibit 7: Historical Angel Top Picks/Fundamental Calls

Date Added	Top Picks/Fundamental	Stocks	Reco Price	Target/Revised Price	Current Status
29-07-2020	Top Picks	Persistent Systems	885	1,085	Open
29-07-2020	Top Picks	Zensar Technologies	155	187	Open
08-06-2020	Top Picks	Swaraj Engines	1290	1,665	Open
08-06-2020	Top Picks	Endurance Tech	838	1015	Open
08-06-2020	Top Picks	IDFC First Bank	25.6	32	Open
14-07-2020	Top Picks	Axis Bank	423		Closed(14/07/2020)
03-06-2020	Top Picks	Axis Bank	424	500	Open
21-07-2020	Top Picks	Bajaj Finance	3,255		Closed(21/07/2020)
24-06-2020	Top Picks	Bajaj Finance	3,027	3,550	Open
03-06-2020	Top Picks	Bajaj Finance	2,455	3,000	Open
01-06-2020	Top Picks	Escorts Ltd	970	1,150	Open
01-06-2020	Top Picks	HDFC Ltd	1,756	1,950	Open
30-06-2020	Top Picks	Dr. Reddy Lab	4,516	5,000	Open
28-05-2020	Top Picks	Dr. Reddy Lab	3,877		Open
27-05-2020	Top Picks	Dhanuka Agritech	573		Closed(27/05/2020)
16-05-2020	Top Picks	Dhanuka Agritech	482	589	Open
07-05-2020	Top Picks	Dhanuka Agritech	438	520	Open
24-04-2020	Top Picks	PI Industries	1,507	1,784	Open
07-07-2020	Top Picks	Galaxy Surfactants	1,576	1,800	Open
03-07-2020	Top Picks	Galaxy Surfactants	1,600	1,750	Open
24-04-2020	Top Picks	Galaxy Surfactants	1,394	1,610	Open
05-07-2020	Top Picks	Aarti Industries	926	1,165	Open
29-04-2020	Top Picks	Aarti Industries	1,111	1,284	Open
27-04-2020	Top Picks	Aarti Industries	1,018	1,164	Open
24-04-2020	Top Picks	Aarti Industries	929	1,084	Open
11-07-2020	Top Picks	Reliance Ind.	1,878	2,178	Open
22-06-2020	Top Picks	Reliance Ind.	1,747	1,937	Open
20-05-2020	Top Picks	Reliance Ind.	1,441	1,748	Open
28-04-2020	Top Picks	Reliance Ind.	1,430	1,626	Open
24-04-2020	Top Picks	Reliance Ind.	1,372	1,520	Open
17-04-2020	Top Picks	Reliance Ind.	1,205	1,412	Open
28-04-2020	Top Picks	Britannia Ind.	3,194	3,550	Open
16-04-2020	Top Picks	Britannia Ind.	2,832	3,320	Open
06-05-2020	Top Picks	Dabur India	450		Closed(06/05/2020)
16-04-2020	Top Picks	Dabur India	501	570	Open
08-06-2020	Top Picks	Infosys	708		Closed on(08/06/2020)
16-04-2020	Top Picks	Infosys	625	841	Open
22-07-2020	Top Picks	L&T Infotech	2,338	2,611	Open
08-07-2020	Fundamental	L&T Infotech	2,054		Open
26-05-2020	Top Picks	L&T Infotech	1,787	2,038	Open
16-04-2020	Top Picks	L&T Infotech	1,493	1,803	Open
09-04-2020	Top Picks	Dr.Lal Path Labs	1,462		Closed(09/04/2020)
06-04-2020	Top Picks	Dr.Lal Path Labs	1,384	1,768	Open
06-04-2020	Top Picks	Ipca Labs	1,332	1,900	Open
05-07-2020	Top Picks	Bharti Airtel	581	672	Open
12-05-2020	Top Picks	Bharti Airtel	560	629	Open
16-04-2020	Top Picks	Bharti Airtel	510	594	Open
09-04-2020	Top Picks	Bharti Airtel	462	543	Open

Market Outlook

August 03, 2020



06-04-2020 Top Picks Bharti Airtel 421 492 Open

Source: Company, Angel Research

Exhibit 8: Historical Angel Top Picks/Fundamental Calls

Date Added	Top Picks/Fundamental	Stocks	Reco Price	Target/Revised Price	Current Status
08-06-2020	Top Picks	P&G Hygiene	10150		Closed on(08/06/2020)
16-04-2020	Top Picks	P&G Hygiene	11,128	12,230	Open
02-04-2020	Top Picks	P&G Hygiene	10,161	11,670	Open
08-06-2020	Top Picks	Nestle India	17,160		Closed on(08/06/2020)
09-04-2020	Top Picks	Nestle India	16,848	20,687	Open
30-03-2020	Top Picks	Nestle India	15,091	17,355	Open
08-07-2020	Top Picks	Hindustan Unilever	2,185		Closed on(08/07/2020
08-05-2020	Top Picks	Hindustan Unilever	2,088	2,364	Open
04-05-2020	Top Picks	Hindustan Unilever	2,121		Closed on(04/05/2020)
09-04-2020	Top Picks	Hindustan Unilever	2,459	3,080	Open
30-03-2020	Top Picks	Hindustan Unilever	2,140	2,461	Open
29-07-2020	Top Picks	Colgate Palmolive	1,413		Closed on(29/07/2020
28-04-2020	Top Picks	Colgate Palmolive	1,556	1,772	Open
09-04-2020	Top Picks	Colgate Palmolive	1,341	1,680	Open
06-04-2020	Top Picks	Colgate Palmolive	1,241	1,450	Open
30-03-2020	Top Picks	Colgate Palmolive	1,152	1,325	Open
13-07-2020	Top Picks	Avenue Supermart	2,232		Closed(13/07/2020)
09-04-2020	Top Picks	Avenue Supermart	2,300	2,735	Open
30-03-2020	Top Picks	Avenue Supermart	2,038	2,395	Open
07-05-2020	Top Picks	Asian Paints	1,610		Closed(07/05/2020)
28-04-2020	Top Picks	Asian Paints	1,852	2,131	Open
09-04-2020	Top Picks	Asian Paints	1,610	1,981	Open
11-03-2020	Top Picks	Asian Paints	1,864	2,118	Open
21-04-2020	Fundamental	Ultratech Cement	3,409		Closed(21/04/2020)
30-03-2020	Fundamental	Ultratech Cement	3,148	5,373	Hold
30-10-2019	Top Picks	Ultratech Cement	4,481	5,373	Open
28-07-2020	Top Picks	Larsen Toubro	914		Closed(28/07/2020)
01-06-2020	Top Picks	Larsen Toubro	951	1,093	Open
25-02-2020	Top Picks	Larsen Toubro	1,250		Closed(25/02/2020)
29-10-2019	Top Picks	Larsen Toubro	1,365	1,689	Open
22-05-2020	Top Picks	Hawkins Cooker	4,235		Closed(22/05/2020)
06-04-2020	Top Picks	Hawkins Cooker	3,860	5,500	Open
28-01-2020	Top Picks	Hawkins Cooker	4,332	4,732	Open
13-01-2020	Top Picks	Hawkins Cooker	3,591	4,353	Open
24-04-2020	Fundamental	Inox Wind	27		Closed(24/04/2020)
06-06-2019	Fundamental	Inox Wind	55		Hold
10-08-2018	Top Picks	Inox Wind	107	127	Open
08-11-2019	Top Picks	TTK Prestige	6075		Closed(08/11/2019)
30-11-2018	Top Picks	TTK Prestige	7,206	8,200	Open
09-08-2018	Top Picks	TTK Prestige	6,206	7,500	Open
07-10-2019	Fundamental	Aurobindo Pharma	460		Closed(07/10/2019)
26-09-2019	Fundamental	Aurobindo Pharma	610		Hold
07-09-2019	Top Picks	Aurobindo Pharma	759	870	Open
06-07-2018	Top Picks	Aurobindo Pharma	603	780	Open
Source: Company A	I.D.				

Exhibit 9: Historical Angel Top Picks/Fundamental Calls

Current Status	Target/Revised Price	Reco Price	Stocks	Top Picks/Fundamental	Date Added
Closed(15/04/2020		121	RBL Bank	Top Picks	15-04-2020
Hold		227	RBL Bank	Top Picks	11-03-2020
Oper	410	312	RBL Bank	Top Picks	31-10-2019
Oper	650	500	RBL Bank	Top Picks	22-07-2019
Oper	775	649	RBL Bank	Top Picks	04-04-2019
Oper	690	626	RBL Bank	Top Picks	30-08-2018
Oper	670	565	RBL Bank	Top Picks	06-07-2018
Closed(02/12/2019		64	Yes Bank	Fundamental	02-12-2019
Hold		98	Yes Bank	Fundamental	18-07-2019
Hold		168	Yes Bank	Fundamental	30-04-2019
Oper	280	214	Yes Bank	Top Picks	25-01-2019
Oper	435	370	Yes Bank	Top Picks	27-07-2019
Oper	418	348	Yes Bank	Top Picks	06-07-2018
Hold		94	Jindal Steel & Power	Fundamental	05-10-2019
Oper	250	152	Jindal Steel & Power	Top Picks	24-05-2019
Oper	249	135	Jindal Steel & Power	Top Picks	07-02-2019
Oper	320	175	Jindal Steel & Power	Top Picks	15-11-2018
Oper	350	222	Jindal Steel & Power	Top Picks	30-06-2018
Closed(15/04/2020		685	Shriram Transport Finance Com	Top Picks	15-04-2020
Hold		987	Shriram Transport Finance Com	Top Picks	11-03-2020
Oper	1410	1,047	Shriram Transport Finance Com	Top Picks	05-02-2020
Oper	1,410	1,090	Shriram Transport Finance Com	Top Picks	20-06-2018
Oper	1,410	1,156	Shriram Transport Finance Com	Top Picks	20-06-2018
Oper	1,764	1,466	Shriram Transport Finance Com	Top Picks	20-06-2018
Closed(26/05/2020		1,265	Bata India	Top Picks	26-05-2020
Oper	1,561	1,240	Bata India	Top Picks	09-04-2020
Oper	1,650	1,190	Bata India	Top Picks	06-04-2020
Oper	1,800	1,411	Bata India	Top Picks	12-03-2020
Closed(06/02/2020		1,856	Bata India	Fundamental	06-02-2020
Hold	1,865	1,538	Bata India	Fundamental	03-09-2019
Oper	1,525	1,310	Bata India	Top Picks	03-08-2019
Oper	1,479	1,189	Bata India	Top Picks	13-02-2019
Oper	1,243	1,008	Bata India	Top Picks	03-11-2018
Oper	1,007	918	Bata India	Top Picks	30-07-2018
Oper	955	842	Bata India	Top Picks	23-07-2018
Oper	948	862	Bata India	Top Picks	01-07-2018
Oper	896	779	Bata India	Top Picks	18-06-2018
Closed(16/04/2020		1,116	Amber Enterprises	Fundamental	16-04-2020
Holo	1,830	1,221	Amber Enterprises	Fundamental	30-03-2020
Oper	1,830	1,540	Amber Enterprises	Top Picks	31-01-2020
Holo	.,230	1,209	Amber Enterprises	Fundamental	09-01-2020
Oper	1100	901	Amber Enterprises	Top Picks	25-09-2019
Oper	910	637	Amber Enterprises	Top Picks	16-02-2019
Oper Oper	1135	939	Amber Enterprises	Top Picks	08-08-2018
Oper	1,230	1,026	Amber Enterprises	Top Picks	14-06-2018



Exhibit 10: Historical Angel Top Picks/Fundamental Calls

Date Added	Top Picks/Fundamental	Stocks	Reco Price	Target/Revised Price	Current Status
07-11-2019	Top Picks	M&M	580		Closed(07/11/2019)
09-08-2019	Top Picks	M&M	550	724	Open
15-02-2019	Top Picks	M&M	626	850	Open
07-06-2018	Top Picks	M&M	918	1050	Open
04-05-2018	Top Picks	M&M	860	990	Open
22-01-2020	Fundamental	HDFC Bank	1244		Closed(22/01/2020)
20-01-2020	Fundamental	HDFC Bank	1278	1390	Hold
23-10-2019	Top Picks	HDFC Bank	1241	1390	Open
23-07-2019	Top Picks	HDFC Bank	2264	2620	Open
22-01-2019	Top Picks	HDFC Bank	2145	2500	Open
24-07-2018	Top Picks	HDFC Bank	2158	2350	Open
02-05-2018	Top Picks	HDFC Bank	1944	2315	Open
04-05-2018	Top Picks	Matrimony.com Ltd	573	1016	Closed(17/08/2018)
20-04-2018	Top Picks	Matrimony.com Ltd	781	984	Open
31-01-2020	Top Picks	Parag Milk Foods Limited	138		Closed(31/01/2020)
25-10-2019	Top Picks	Parag Milk Foods Limited	149	200	Open
07-08-2019	Top Picks	Parag Milk Foods Limited	190	306	Open
12-02-2019	Top Picks	Parag Milk Foods Limited	211	359	Open
06-11-2018	Top Picks	Parag Milk Foods Limited	256	330	Open
15-05-2018	Top Picks	Parag Milk Foods Limited	310	410	Open
16-04-2018	Top Picks	Parag Milk Foods Limited	249	333	Open
26-05-2020	Fundamental	GMM Pfaudler Limited	3,732		Closed(26/05/2020)
06-04-2020	Fundamental	GMM Pfaudler Limited	2,597	3,437	Hold
29-02-2020	Top Picks	GMM Pfaudler Limited	2,528	3,437	Open
19-02-2020	Fundamental	GMM Pfaudler Limited	3,255	3,437	Hold
07-02-2020	Top Picks	GMM Pfaudler Limited	2,925	3,437	Open
04-02-2020	Fundamental	GMM Pfaudler Limited	2,979		Hold
29-01-2020	Top Picks	GMM Pfaudler Limited	2,528	2,864	Open
15-01-2020	Fundamental	GMM Pfaudler Limited	1,986		Hold
19-11-2019	Top Picks	GMM Pfaudler Limited	1688	2059	Open
23-09-2019	Top Picks	GMM Pfaudler Limited	1520	1740	Open
11-06-2019	Top Picks	GMM Pfaudler Limited	1470	1570	Open
13-03-2019	Top Picks	GMM Pfaudler Limited	1265	1400	Open
27-08-2018	Top Picks	GMM Pfaudler Limited	1,170	1,287	Open
18-08-2018	Top Picks	GMM Pfaudler Limited	1,024	1,200	Open
07-08-2018	Top Picks	GMM Pfaudler Limited	984	1,100	Open
29-06-2018	Fundamental	GMM Pfaudler Limited	932	1,020	Open
14-05-2018	Fundamental	GMM Pfaudler Limited	818	900	Open
06-04-2018	Fundamental	GMM Pfaudler Limited	712	861	Open
06-12-2019	Fundamental	Ashok Leyland	75		Closed(06/12/2019)
06-06-2019	Fundamental	Ashok Leyland	70		Hold
17-08-2018	Top Picks	Ashok Leyland	128	156	Open
07-03-2018	Fundamental	Ashok Leyland Ltd	139	163	Closed (26/04/2018)
Source: Company		7 torror Loyland Eld	107	100	2.3334 (20, 34, 2010)

Exhibit 11: Historical Angel Top Picks/Fundamental Calls

31-05-2018	Date Added	Top Picks/Fundamental	Stocks	Reco Price	Target/Revised Price	Current Status
16-04-2020	16-12-2019	Fundamental	Greenply Industries	160		Closed(16/12/2019)
16-04-2020 Fundamental Schari Industries 402 Closed (16/04/20 30-03-2020 Fundamental Schari Industries 392 492 H2	31-05-2018	Fundamental	Greenply Industries	256	364	Open
30-03-2020	03-03-2018	Fundamental	Greenply Industries	340	395	Open
24-03-2020 Top Picks Safari Industries 328 492 O	16-04-2020	Fundamental	Safari Industries	402		Closed(16/04/2020)
43816	30-03-2020	Fundamental	Safari Industries	392	492	Hold
27-08-2018	24-03-2020	Top Picks	Safari Industries	328	492	Open
14-08-2018	43816	Top Picks	Safari Industries	623	807	Open
07-08-2018 Top Picks Sofari Industries 788 870 O 16-07-2018 Top Picks Sofari Industries 693 800 O 16-07-2018 Top Picks Sofari Industries 651 750 O 21-02-2018 Top Picks Sofari Industries 532 650 O 31-05-2018 Top Picks HSIL Ltd 348 Closed (31/05/20 16-02-2018 Top Picks HSIL Ltd 433 510 Closed (04/11/20 16-02-2018 Top Picks HSIL Ltd 433 510 Closed (04/11/20 07-02-2018 Top Picks Hondomental Elantas Beck India Ltd 2500 Closed (04/11/20 07-02-2018 Fundomental ElCIC Bank 342 410 Closed (05/05/20 07-02-2018 Fundomental ElCIC Bank 342 410 Closed (05/05/20 07-02-2020 Fundamental ElCIC Bank 340 Closed (05/05/20 O 07-03-2020 Fundamental ElCIC Bank 437	27-08-2018	Top Picks	Safari Industries	974	1,071	Open
16-07-2018	14-08-2018	Top Picks	Safari Industries	868	1,000	Open
16-04-2018	07-08-2018	Top Picks	Safari Industries	788	870	Open
16-04-2018	16-07-2018	Top Picks	Safari Industries	693	800	Open
21-02-2018	16-04-2018	Top Picks	Safari Industries	651	750	Open
31-05-2018	21-02-2018	Top Picks	Safari Industries	532	650	Open
16-02-2018	31-05-2018	·	HSIL Ltd	348		Closed (31/05/2018)
04-11-2019 Fundamental Elantas Beck India Ltd. 2500 Closed (04/11/200) 07-02-2018 Fundamental Elantas Beck India Ltd. 2155 2500 O 01-06-2020 Fundamental ICICI Bank 342 410 O O 05-05-2020 Fundamental ICICI Bank 340 Closed (05/05/20 O	16-02-2018		HSIL Ltd	433	510	Open
07-02-2018 Fundamental Elantas Beck India Ltd. 2155 2500 O 01-06-2020 Fundamental ICICI Bank 342 410 O 05-05-2020 Fundamental ICICI Bank 340 Closed(05/05/20 01-04-2020 Fundamental ICICI Bank 311 440 H 02-03-2020 Top Picks ICICI Bank 497 590 O 27-01-2020 Fundamental ICICI Bank 497 590 O 09-12-2019 Top Picks ICICI Bank 526 590 O 09-12-2019 Top Picks ICICI Bank 437 532 O 29-10-2019 Top Picks ICICI Bank 431 490 O 15-02-2019 Top Picks ICICI Bank 343 460 O 30-07-2018 Top Picks ICICI Bank 352 416 O 01-02-2018 Top Picks ICICI Bank 352 416 O 04-03-3020 Fundamental		·	Elantas Beck India Ltd.			Closed(04/11/2019)
01-06-2020 Fundamental ICICI Bank 342 410 O 05-05-2020 Fundamental ICICI Bank 340 Closed(05/05/20 01-04-2020 Fundamental ICICI Bank 311 440 H 02-03-2020 Top Picks ICICI Bank 497 590 O 27-01-2020 Fundamental ICICI Bank 536 590 O 09-12-2019 Top Picks ICICI Bank 437 532 O 29-10-2019 Top Picks ICICI Bank 431 490 O 25-05-2019 Top Picks ICICI Bank 431 490 O 15-02-2019 Top Picks ICICI Bank 431 490 O 15-02-2019 Top Picks ICICI Bank 343 460 O O 30-07-2018 Top Picks ICICI Bank 352 416 O O 30-07-2018 Top Picks ICICI Bank 352 416 O O 06-03-202	07-02-2018		Elantas Beck India Ltd.		2500	Open
05-05-2020 Fundamental ICICI Bank 340 Closed(05/05/20 01-04-2020 Fundamental ICICI Bank 311 440 H 02-03-2020 Top Picks ICICI Bank 497 590 O 27-01-2020 Fundamental ICICI Bank 536 590 H 09-12-2019 Top Picks ICICI Bank 437 532 O 09-12-2019 Top Picks ICICI Bank 431 490 O 29-10-2019 Top Picks ICICI Bank 431 490 O 25-05-2019 Top Picks ICICI Bank 343 460 O 30-07-2018 Top Picks ICICI Bank 307 411 O 01-02-2018 Top Picks ICICI Bank 352 416 O 06-03-2020 Fundamental Aditya Birla Capital 75 Closed(06/03/20 06-09-2019 Fundamental Aditya Birla Capital 93 118 O 09-08-2019 Top Picks <t< td=""><td>01-06-2020</td><td></td><td></td><td>342</td><td></td><td>Open</td></t<>	01-06-2020			342		Open
01-04-2020 Fundamental ICICI Bank 311 440 H 02-03-2020 Top Picks ICICI Bank 497 590 O 27-01-2020 Fundamental ICICI Bank 536 590 H 09-12-2019 Top Picks ICICI Bank 526 590 O 29-10-2019 Top Picks ICICI Bank 437 532 O 25-05-2019 Top Picks ICICI Bank 431 490 O 15-02-2019 Top Picks ICICI Bank 343 460 O 30-07-2018 Top Picks ICICI Bank 307 411 O 01-02-2018 Top Picks ICICI Bank 352 416 O 06-03-2020 Fundamental Aditya Birla Capital 75 Closed(06/03/20 06-09-2019 Fundamental Aditya Birla Capital 89 118 O 09-08-2019 Top Picks Aditya Birla Capital 102 130 O 09-08-2019 Top Picks<		Fundamental				Closed(05/05/2020)
02-03-2020 Top Picks ICICI Bank 497 590 O 27-01-2020 Fundamental ICICI Bank 536 590 H 09-12-2019 Top Picks ICICI Bank 526 590 O 29-10-2019 Top Picks ICICI Bank 437 532 O 25-05-2019 Top Picks ICICI Bank 431 490 O 15-02-2019 Top Picks ICICI Bank 343 460 O 30-07-2018 Top Picks ICICI Bank 307 411 O 06-03-2020 Fundamental Aditya Birla Capital 75 Closed(06/03/20 06-03-2020 Fundamental Aditya Birla Capital 93 118 O 06-09-2019 Top Picks Aditya Birla Capital 89 118 O 09-08-2019 Top Picks Aditya Birla Capital 167 218 O 04-06-2019 Top Picks Aditya Birla Capital 167 218 O 04-06-2019					440	Hold
27-01-2020 Fundamental ICICI Bank 536 590 IP 09-12-2019 Top Picks ICICI Bank 526 590 O 29-10-2019 Top Picks ICICI Bank 437 532 O 25-05-2019 Top Picks ICICI Bank 431 490 O 15-02-2019 Top Picks ICICI Bank 343 460 O 30-07-2018 Top Picks ICICI Bank 307 411 O 01-02-2018 Top Picks ICICI Bank 352 416 O 06-03-2020 Fundamental Aditya Birla Capital 75 Closed(06/03/20 06-09-2019 Fundamental Aditya Birla Capital 89 118 O 09-08-2019 Top Picks Aditya Birla Capital 102 130 O 04-06-2019 Top Picks Aditya Birla Capital 167 218 O 04-02-2018 Top Picks Aditya Birla Capital 167 218 O 04-01-2018						Open
09-12-2019 Top Picks ICICI Bank 526 590 O 29-10-2019 Top Picks ICICI Bank 437 532 O 25-05-2019 Top Picks ICICI Bank 431 490 O 15-02-2019 Top Picks ICICI Bank 343 460 O 30-07-2018 Top Picks ICICI Bank 307 411 O 01-02-2018 Top Picks ICICI Bank 352 416 O 06-03-2020 Fundamental Aditya Birla Capital 75 Closed(06/03/20 06-09-2019 Fundamental Aditya Birla Capital 93 118 O 09-08-2019 Top Picks Aditya Birla Capital 89 118 O 04-06-2019 Top Picks Aditya Birla Capital 102 130 O 01-02-2018 Top Picks Aditya Birla Capital 167 218 O 25-06-2020 Fundamental CCL Products 242 Closed (25/06/20 04-01-2018 <		•				Hold
29-10-2019 Top Picks ICICI Bank 437 532 O 25-05-2019 Top Picks ICICI Bank 431 490 O 15-02-2019 Top Picks ICICI Bank 343 460 O 30-07-2018 Top Picks ICICI Bank 307 411 O 01-02-2018 Top Picks ICICI Bank 352 416 O 06-03-2020 Fundamental Aditya Birla Capital 75 Closed(06/03/20 06-09-2019 Fundamental Aditya Birla Capital 93 118 O 09-08-2019 Top Picks Aditya Birla Capital 89 118 O 04-06-2019 Top Picks Aditya Birla Capital 102 130 O 01-02-2018 Top Picks Aditya Birla Capital 167 218 O 05-06-2020 Fundamental CL Products 242 Closed (25/06/20 04-01-2018 Fundamental Nilkamal Ltd 1,449 Closed (29/01/20 03-01-2018 <t< td=""><td></td><td></td><td></td><td></td><td></td><td>Open</td></t<>						Open
Top Picks		•				Open
15-02-2019 Top Picks ICICI Bank 343 460 O 30-07-2018 Top Picks ICICI Bank 307 411 O 01-02-2018 Top Picks ICICI Bank 352 416 O 06-03-2020 Fundamental Aditya Birla Capital 75 Closed(06/03/20 06-09-2019 Fundamental Aditya Birla Capital 89 118 O 09-08-2019 Top Picks Aditya Birla Capital 102 130 O 04-06-2019 Top Picks Aditya Birla Capital 102 130 O 01-02-2018 Top Picks Aditya Birla Capital 167 218 O 01-02-2018 Top Picks Aditya Birla Capital 167 218 O 04-01-2018 Fundamental CCL Products 242 Closed (25/06/20 04-01-2018 Fundamental Nilkamal Ltd 1,449 Closed (29/01/20 03-01-2018 Fundamental Nilkamal Ltd 1880 2178 Colosed (15/01/20		·				Open
30-07-2018 Top Picks ICICI Bank 307 411 O 01-02-2018 Top Picks ICICI Bank 352 416 O 06-03-2020 Fundamental Aditya Birla Capital 75 Closed(06/03/20 06-09-2019 Fundamental Aditya Birla Capital 93 118 O 09-08-2019 Top Picks Aditya Birla Capital 89 118 O 04-06-2019 Top Picks Aditya Birla Capital 102 130 O 01-02-2018 Top Picks Aditya Birla Capital 167 218 O 01-02-2018 Top Picks Aditya Birla Capital 167 218 O 04-01-2018 Tundamental CL Products 242 Closed (25/06/20 04-01-2018 Fundamental CL Products 278 360 O 03-01-2018 Fundamental Nilkamal Ltd 1,449 Closed (29/01/20 03-01-2018 Fundamental Capital First Ltd 693 850 Closed (15/01/20		•				Open
01-02-2018 Top Picks ICICI Bank 352 416 O 06-03-2020 Fundamental Aditya Birla Capital 75 Closed(06/03/20) 06-09-2019 Fundamental Aditya Birla Capital 93 118 O 09-08-2019 Top Picks Aditya Birla Capital 89 118 O 04-06-2019 Top Picks Aditya Birla Capital 102 130 O 01-02-2018 Top Picks Aditya Birla Capital 167 218 O 25-06-2020 Fundamental CCL Products 242 Closed (25/06/20 04-01-2018 Fundamental CCL Products 278 360 O 03-01-2018 Fundamental Nilkamal Ltd 1,449 Closed (29/01/20 03-01-2018 Fundamental Nilkamal Ltd 1880 2178 O 01-01-2018 Fundamental Capital First Ltd 693 850 Closed (15/01/20 30-12-2017 Fundamental Prism Cement Ltd 205 247 Closed (09/05/20 <td></td> <td>·</td> <td></td> <td></td> <td></td> <td>Open</td>		·				Open
06-03-2020 Fundamental Aditya Birla Capital 75 Closed (06/03/20 00-00-00) 06-09-2019 Fundamental Aditya Birla Capital 93 118 O 09-08-2019 Top Picks Aditya Birla Capital 89 118 O 04-06-2019 Top Picks Aditya Birla Capital 102 130 O 01-02-2018 Top Picks Aditya Birla Capital 167 218 O 25-06-2020 Fundamental CCL Products 242 Closed (25/06/20 00-00-00-00-00-00-00-00-00-00-00-00-00		·				Open
06-09-2019 Fundamental Aditya Birla Capital 93 118 O 09-08-2019 Top Picks Aditya Birla Capital 89 118 O 04-06-2019 Top Picks Aditya Birla Capital 102 130 O 01-02-2018 Top Picks Aditya Birla Capital 167 218 O 25-06-2020 Fundamental CCL Products 242 Closed (25/06/20 04-01-2018 Fundamental CCL Products 278 360 O 03-01-2018 Fundamental Nilkamal Ltd 1,449 Closed (29/01/20 03-01-2018 Fundamental Nilkamal Ltd 1880 2178 O 01-01-2018 Fundamental Capital First Ltd 693 850 Closed (15/01/20 30-12-2017 Fundamental Shreyans Industries Ltd 205 247 Closed (09/05/20 21-12-2017 Fundamental Prism Cement Ltd 118 131 18-12-2017 Fundamental Menon Bearings Limited 92 114 C		•				
09-08-2019 Top Picks Aditya Birla Capital 89 118 O 04-06-2019 Top Picks Aditya Birla Capital 102 130 O 01-02-2018 Top Picks Aditya Birla Capital 167 218 O 25-06-2020 Fundamental CCL Products 242 Closed (25/06/20 04-01-2018 Fundamental CCL Products 278 360 O 03-01-2018 Fundamental Nilkamal Ltd 1,449 Closed (29/01/20 03-01-2018 Fundamental Nilkamal Ltd 1880 2178 O 01-01-2018 Fundamental Capital First Ltd 693 850 Closed (15/01/20 30-12-2017 Fundamental Shreyans Industries Ltd 205 247 Closed (09/05/20 21-12-2017 Fundamental Prism Cement Ltd 118 131 18-12-2017 Fundamental Menon Bearings Limited 92 114 Closed (09/02/20 14-12-2017 Top Picks Ruchira Papers Ltd 188 244			·		118	Open
04-06-2019 Top Picks Aditya Birla Capital 102 130 O 01-02-2018 Top Picks Aditya Birla Capital 167 218 O 25-06-2020 Fundamental CCL Products 242 Closed (25/06/20 O 04-01-2018 Fundamental CCL Products 278 360 O 03-01-2018 Fundamental Nilkamal Ltd 1,449 Closed (29/01/20 O 03-01-2018 Fundamental Nilkamal Ltd 1880 2178 O 01-01-2018 Fundamental Capital First Ltd 693 850 Closed (15/01/20 O 30-12-2017 Fundamental Shreyans Industries Ltd 205 247 Closed (09/05/20 O 21-12-2017 Fundamental Prism Cement Ltd 118 131 18-12-2017 Fundamental Menon Bearings Limited 92 114 Closed (17/01/20 O 14-12-2017 Top Picks Ruchira Papers Ltd 188 244 Closed (09/02/20 O						Open
01-02-2018 Top Picks Aditya Birla Capital 167 218 O 25-06-2020 Fundamental CCL Products 242 Closed (25/06/20) 04-01-2018 Fundamental CCL Products 278 360 O 03-01-2018 Fundamental Nilkamal Ltd 1,449 Closed (29/01/20) 03-01-2018 Fundamental Nilkamal Ltd 1880 2178 O 01-01-2018 Fundamental Capital First Ltd 693 850 Closed (15/01/20) 30-12-2017 Fundamental Shreyans Industries Ltd 205 247 Closed (09/05/20) 21-12-2017 Fundamental Prism Cement Ltd 118 131 18-12-2017 Fundamental Menon Bearings Limited 92 114 Closed (17/01/20) 14-12-2017 Top Picks Ruchira Papers Ltd 188 244 Closed (09/02/20)		•	,			Open
25-06-2020 Fundamental CCL Products 242 Closed (25/06/20 04-01-2018 04-01-2018 Fundamental CCL Products 278 360 O 03-01-2018 Fundamental Nilkamal Ltd 1,449 Closed (29/01/20 04-01-2018) 03-01-2018 Fundamental Nilkamal Ltd 1880 2178 O 01-01-2018 Fundamental Capital First Ltd 693 850 Closed (15/01/20 04-04-04-04-04-04-04-04-04-04-04-04-04-0			, ,			Open
04-01-2018 Fundamental CCL Products 278 360 O 03-01-2018 Fundamental Nilkamal Ltd 1,449 Closed (29/01/20 03-01-2018 Fundamental Nilkamal Ltd 1880 2178 O 01-01-2018 Fundamental Capital First Ltd 693 850 Closed (15/01/20 30-12-2017 Fundamental Shreyans Industries Ltd 205 247 Closed (09/05/20 09-05-2018 Fundamental Prism Cement Ltd 160 Closed (09/05/20 21-12-2017 Fundamental Prism Cement Ltd 118 131 18-12-2017 Fundamental Menon Bearings Limited 92 114 Closed (17/01/20 14-12-2017 Top Picks Ruchira Papers Ltd 188 244 Closed (09/02/20		·	·			
03-01-2018 Fundamental Nilkamal Ltd 1,449 Closed (29/01/20 of 20					360	Open
03-01-2018 Fundamental Nilkamal Ltd 1880 2178 O 01-01-2018 Fundamental Capital First Ltd 693 850 Closed (15/01/20) 30-12-2017 Fundamental Shreyans Industries Ltd 205 247 Closed (09/05/20) 09-05-2018 Fundamental Prism Cement Ltd 160 Closed (09/05/20) 21-12-2017 Fundamental Prism Cement Ltd 118 131 18-12-2017 Fundamental Menon Bearings Limited 92 114 Closed (17/01/20) 14-12-2017 Top Picks Ruchira Papers Ltd. 188 244 Closed (09/02/20)						
01-01-2018 Fundamental Capital First Ltd 693 850 Closed (15/01/20) 30-12-2017 Fundamental Shreyans Industries Ltd 205 247 Closed (09/05/20) 09-05-2018 Fundamental Prism Cement Ltd 160 Closed (09/05/20) 21-12-2017 Fundamental Prism Cement Ltd 118 131 18-12-2017 Fundamental Menon Bearings Limited 92 114 Closed (17/01/20) 14-12-2017 Top Picks Ruchira Papers Ltd. 188 244 Closed (09/02/20)					2178	Open
30-12-2017 Fundamental Shreyans Industries Ltd 205 247 Classification 09-05-2018 Fundamental Prism Cement Ltd 160 Closed (09/05/20 21-12-2017 Fundamental Prism Cement Ltd 118 131 18-12-2017 Fundamental Menon Bearings Limited 92 114 Closed (17/01/20 14-12-2017 Top Picks Ruchira Papers Ltd. 188 244 Closed (09/02/20						
09-05-2018 Fundamental Prism Cement Ltd 160 Closed (09/05/20) 21-12-2017 Fundamental Prism Cement Ltd 118 131 18-12-2017 Fundamental Menon Bearings Limited 92 114 Closed (17/01/20) 14-12-2017 Top Picks Ruchira Papers Ltd. 188 244 Closed (09/02/20)			·			Closed
21-12-2017 Fundamental Prism Cement Ltd 118 131 18-12-2017 Fundamental Menon Bearings Limited 92 114 Closed (17/01/20 14-12-2017 Top Picks Ruchira Papers Ltd. 188 244 Closed (09/02/20				200		
18-12-2017 Fundamental Menon Bearings Limited 92 114 Closed (17/01/20) 14-12-2017 Top Picks Ruchira Papers Ltd. 188 244 Closed (09/02/20)				118		3,000 (07,00,2010)
14-12-2017 Top Picks Ruchira Papers Ltd. 188 244 Closed (09/02/20						Closed (17/01/2018)
· · · · · · · · · · · · · · · · · · ·			-			
17-05-2018 Top Picks Century Plyboards India 280 Closed(17/05/20			•		Z44	Closed (17/05/2018)
		·	• •		400	Open
		·			400	Closed(18/06/2018)
06-11-2017 Top Picks LT Foods 65 Closed(16/06/20		·			07	Cioseu(10/00/2010)

Exhibit 12: Historical Angel Top Picks/Fundamental Calls

Current Status	Target/Revised Price	Reco Price	Stocks	Top Picks/Fundamental	Date Added
Closed (01/12/2017)	1277	1111	Endurance Technologies Ltd	Fundamental	16-10-2017
Closed (30/01/2020)		154	GIC Housing	Fundamental	30-01-2020
Hold		252	GIC Housing	Fundamental	06-06-2019
Open	655	533	GIC Housing	Top Picks	11-09-2017
Closed (28/01/2020)		29	Music Broadcast Limited	Fundamental	28-01-2020
Hold		58	Music Broadcast Limited	Fundamental	06-06-2019
Open	475	404	Music Broadcast Limited	Top Picks	10-10-2017
Open	434	368	Music Broadcast Limited	Top Picks	20-07-2017
Closed (30/6/2020)		65.5	L&T Finance Holdings Ltd	Fundamental	30-06-2020
Open	210	171	L&T Finance Holdings Ltd	Fundamental	03-05-2018
Closed (28/8/2017)	179	149	L&T Finance Holdings Ltd	Fundamental	07-07-2017
Closed (1/3/2018)	564	478	Syngene International	Fundamental	06-07-2017
Closed(28/01/2020)		7,065	Maruti	Top Picks	28-01-2020
Open	7,783	5558	Maruti	Top Picks	30-07-2019
Open	8,552	6705	Maruti	Top Picks	29-10-2018
Open	10820	9315	Maruti	Top Picks	27-07-2017
Closed (12/03/2018)	100	127	Karur Vysya Bank	Top Picks	05-06-2017
Closed (16/04/2020)		279	KEI Industries	Fundamental	16-04-2020
Hold	400	295	KEI Industries	Fundamental	06-04-2020
Open	400	257	KEI Industries	Top Picks	19-03-2020
Open	658	517	KEI Industries	Top Picks	21-01-2020
Hold		542	KEI Industries	Fundamental	13-11-2019
Open	556	464	KEI Industries	Top Picks	07-08-2019
Open	486	349	KEI Industries	Top Picks	12-02-2019
Open	589	481	KEI Industries	Top Picks	23-05-2018
Open	508	433	KEI Industries	Top Picks	21-05-2018
Open	486	400	KEI Industries	Top Picks	25-01-2018
Open	207	167	KEI Industries	Top Picks	04-01-2017
Closed (27/05/2020)		2,425	Alkem Lab.	Top Picks	27-05-2020
Open	3,300	2,687	Alkem Lab.	Top Picks	17-04-2020
Closed (31/05/2018)		1978	Alkem Lab	Top Picks	31-05-2018
Open	2441	1700	Alkem Lab	Top Picks	01-12-2016
Closed (18/02/2018)	534	267	Asian Granito	Top Picks	17-10-2016
Closed (17/05/2018)		460	TV Today Network	Top Picks	17-05-2018
Open	603	297	TV Today Network	Top Picks	04-08-2016
Closed(30/01/2019)		162	DHFL	Fundamental	30-01-2019
Open	720	189	DHFL	Top Picks	05-04-2016
Closed(25/06/2018)		207	Navkar Corporation	Top Picks	25-06-2018
Open	265	207	Navkar Corporation	Top Picks	05-01-2016
Closed(09/12/2019)		813	Blue Star	Top Picks	09-12-2019
Open	867	357	Blue Star	Top Picks	08-12-2015
Closed(28/01/2020)		229	Siyaram Silk Mills	Fundamental	29-01-2020
Hold		337	Siyaram Silk Mills	Fundamental	06-06-2019
Open	851	186	Siyaram Silk Mills	Top Picks	30-10-2015

Market Outlook

August 03, 2020



Research Team Tel: 022 - 39357800 E-mail: research@angelbroking.com Website: www.angelbroking.com

DISCLAIMER:

Angel Broking Limited (hereinafter referred to as "Angel") is a registered Member of National Stock Exchange of India Limited, Bombay Stock Exchange Limited, Metropolitan Stock Exchange Limited, Multi Commodity Exchange of India Ltd and National Commodity & Derivatives Exchange Ltd It is also registered as a Depository Participant with CDSL and Portfolio Manager and Investment Adviser with SEBI. It also has registration with AMFI as a Mutual Fund Distributor. Angel Broking Limited is a registered entity with SEBI for Research Analyst in terms of SEBI (Research Analyst) Regulations, 2014 vide registration number INH000000164. Angel or its associates has not been debarred/ suspended by SEBI or any other regulatory authority for accessing /dealing in securities Market. Angel or its associates/analyst has not received any compensation / managed or co-managed public offering of securities of the company covered by Analyst during the past twelve months.

This document is solely for the personal information of the recipient, and must not be singularly used as the basis of any investment decision. Nothing in this document should be construed as investment or financial advice. Each recipient of this document should make such investigations as they deem necessary to arrive at an independent evaluation of an investment in the securities of the companies referred to in this document (including the merits and risks involved), and should consult their own advisors to determine the merits and risks of such an investment.

Reports based on technical and derivative analysis center on studying charts of a stock's price movement, outstanding positions and trading volume, as opposed to focusing on a company's fundamentals and, as such, may not match with a report on a company's fundamentals. Investors are advised to refer the Fundamental and Technical Research Reports available on our website to evaluate the contrary view, if any

The information in this document has been printed on the basis of publicly available information, internal data and other reliable sources believed to be true, but we do not represent that it is accurate or complete and it should not be relied on as such, as this document is for general guidance only. Angel Broking Limited or any of its affiliates/ group companies shall not be in any way responsible for any loss or damage that may arise to any person from any inadvertent error in the information contained in this report. Angel Broking Limited has not independently verified all the information contained within this document. Accordingly, we cannot testify, nor make any representation or warranty, express or implied, to the accuracy, contents or data contained within this document. While Angel Broking Limited endeavors to update on a reasonable basis the information discussed in this material, there may be regulatory, compliance, or other reasons that prevent us from doing so.

This document is being supplied to you solely for your information, and its contents, information or data may not be reproduced, redistributed or passed on, directly or indirectly.

Neither Angel Broking Limited, nor its directors, employees or affiliates shall be liable for any loss or damage that may arise from or in connection with the use of this information.