

#### **Market Cues**

Indian shares may open lower today following SGX Nifty.

US stocks pulled back sharply during trading on Friday. The major averages all moved to the downside on the day, with the tech-heavy Nasdaq showing a particularly steep drop. The Dow fell by 0.6 percent to 26,502 and the Nasdaq tumbled by 2.5 percent to 10,911.

U.K. stocks rose slightly on Friday as the pounded surrendered early modest gains on data showing that British business confidence has fallen for the first time in five months. The benchmark FTSE 100 flat for the day and traded at 5,582.

Indian s hares fell for a third day running on Friday, tracking weak global markets as investors continued to fret over surging Covid-19 cases and upcoming U.S. presidential election. The benchmark S&P BSE Sensex down by 0.4 percent to 39,614.

### **Stock Update**

■ Stock: Zensar Technologies Reco: Exit Rate: ₹179.2

Detailed analysis on Pg2

#### **Investor's Ready Reckoner**

Key Domestic & Global Indicators

• Stock Watch: Latest investment recommendations on 150+ stocks

Refer Pg7 onwards

**Top Picks** 

| Company            | Sector  | Rating     | CMP<br>(₹) | Target<br>(₹) | Upside<br>(%) |
|--------------------|---------|------------|------------|---------------|---------------|
| Persistent Systems | Others  | Buy        | 1,172      | 1,531         | 30.7          |
| IDFC First Bank    | Bank    | Accumulate | 31         | 36            | 17.6          |
| Hind. Aeronautics  | Defence | Виу        | 695        | 1,125         | 61.9          |
| Endurance Tech     | Others  | Виу        | 1029       | 1,297         | 26.1          |

More Top Picks on Pg3

| Domestic Indices | Chg (%) | (Pts) | (Close) |
|------------------|---------|-------|---------|
| BSE Sensex       | -0.4    | -136  | 39,614  |
| Nifty            | -0.2    | -28   | 11,642  |
| Mid Cap          | 0.0     | -2    | 14,812  |
| Small Cap        | -0.6    | -82   | 14,893  |
| Bankex           | -0.3    | -89   | 27,643  |

| Global Indices | Chg (%) | (Pts) | (Close) |
|----------------|---------|-------|---------|
| Dow Jones      | -0.6    | -158  | 26,502  |
| Nasdaq         | -2.5    | -274  | 10,911  |
| FTSE           | 0.1     | 55    | 5,582   |
| Nikkei         | -0.37   | -86   | 23,331  |
| Hang Seng      | -0.49   | -122  | 24,586  |
| Shanghai Com   | 0.11    | 3.49  | 3,272   |

| Advances / Declines | BSE   | NSE   |
|---------------------|-------|-------|
| Advances            | 998   | 640   |
| Declines            | 1,610 | 1,243 |
| Unchanged           | 168   | 99    |

| Volumes (₹ Cr) |        |
|----------------|--------|
| BSE            | 2,501  |
| NSE            | 49,299 |

| Net Inflows (₹ Cr) | Net   | Mtd    | Ytd   |
|--------------------|-------|--------|-------|
| FII                | 111   | 16363  | 43002 |
| *MFs               | -1350 | -11954 | -3651 |

| Top Gainers | Price (₹) | Chg (%) |
|-------------|-----------|---------|
| CASTROLIND  | 115.85    | 6.48    |
| DELTACORP   | 114.9     | 6.14    |
| KPRMILL     | 717.95    | 6.1     |
| CARBORUNIV  | 259.40    | 5.58    |
| ADANIGREEN  | 776.7     | 4.99    |

| Top Losers | Price (₹) | Chg (%) |
|------------|-----------|---------|
| STAR       | 672.5     | -10.24  |
| GEPIL      | 228.2     | -8.21   |
| DISHTV     | 11.0      | -6.94   |
| TATACOFFEE | 101.6     | -6.79   |
| SONATSOFTW | 327.1     | -5.84   |
|            |           |         |

As on Oct 29, 2020



#### **Stock Update:**

Stock: Zensar Technologies Reco: Exit Rate: `179.2

#### Rationale:

We are exiting out of Zensar Technologies given relatively weaker growth as compared to the peer group. revenue for the quarter grew by 0.6% qoq to USD 131.6mn which was lower as compared to peers. EBIDTA for the quarter was up by 28.8% QoQ to Rs. 184.2 crore while adjusted PAT was up by 28.5% QoQ to Rs. 893 crore. New deal wins for the quarter stood at USD 175mn as compared to USD 150mn. While profits for the quarter were above estimates due to cost control we feel that stock will keep trading at a discount given weaker revenue growth profile.

#### **Economic and Political News**

- India's power consumption up 13.38% in Oct as industrial activity revives
- Cash-strapped MSRTC seeks Rs 3,600 cr govt funds to pay salaries
- Govt provides Rs 670-crore support to RRBs to meet regulatory capital

#### **Corporate News**

- RIL secures Rs 7,558 cr investment in digital fibre infrastructure trust
- Lubrizol, Grasim Industries partner for India's largest CPVC resin plant
- UPL reports over two-fold jump in net profit at Rs 537 cr in Sept quarter

# **Qarterly Bloomberg Brokers Consensus Estimate**

#### INDUSIND BANK LTD- Oct 30, 2020

| Particulars (₹ cr) | 2QFY21E | 2QFY20 | y-o-y (%) | 1QFY21 | q-o-q (%) |
|--------------------|---------|--------|-----------|--------|-----------|
| PAT                | 621     | 1383   | -55.1     | 461    | 34.7      |

#### INDIAN OIL CORPORATION LTD. - Oct 30, 2020

| Particulars (₹ cr) | 2QFY21E | 2QFY20   | у-о-у (%) | 1QFY21 | q-o-q (%) |
|--------------------|---------|----------|-----------|--------|-----------|
| Sales              | 84,584  | 1,11,129 | -23.9     | 62,529 | 35.3      |
| EBIT               | 2,747   | 3,759    | -26.9     | 6,259  | -56.1     |
| %                  | 3.2     | 3.4      |           | 10.0   |           |
| PAT                | 2,552   | 468      | 445.3     | 2,227  | 14.6      |

#### UPL Limited- Oct 30, 2020

| <u> </u>           | ,       |        |           |        |           |
|--------------------|---------|--------|-----------|--------|-----------|
| Particulars (₹ cr) | 2QFY21E | 2QFY20 | у-о-у (%) | 1QFY21 | q-o-q (%) |
| Sales              | 8,515   | 7,817  | 8.9       | 7,833  | 8.7       |
| EBIT               | 1,054   | 1,447  | -27.2     | 1,832  | -42.5     |
| %                  | 12.4    | 18.5   |           | 23.4   |           |
| PAT                | 536     | 166    | 222.9     | 551    | -2.7      |

#### RELIANCE INDUSTRIES LTD. – Oct 30, 2020

| Particulars (₹ cr) | 2QFY21E  | 2QFY20   | y-o-y (%) | 1QFY21 | q-o-q (%) |
|--------------------|----------|----------|-----------|--------|-----------|
| Sales              | 1,11,500 | 1,49,302 | -25.3     | 88,253 | 26.3      |
| EBIT               | 6,201    | 22,152   | -         | 16,875 | -63.3     |
| %                  | 5.6      | 14.8     |           | 19.1   |           |
| PAT                | 8,194    | 11,262   | -27.2     | 13,233 | -38.1     |

#### <u>DLF LTD.</u> – Oct 30, 2020

| Particulars (₹ cr) | 2QFY21E | 2QFY20   | y-o-y (%) | 1QFY21   | q-o-q (%) |
|--------------------|---------|----------|-----------|----------|-----------|
| Sales              | 922     | 1,716    | -46.3     | 549      | 67.9      |
| EBIT               | 92      | 350      | -73.6     | 2        | 4520.0    |
| %                  | 10.0    | 20.4     |           | 0.4      |           |
| PAT                | 65      | 446      | -85.5     | -71      | -190.9    |
|                    |         | <u>"</u> |           | <u>"</u> |           |



# **Top Picks**

| Company                         | Market Cap<br>(₹ Cr) | CMP<br>(₹) | Target<br>(₹) | Upside<br>(%) | Rationale  |
|---------------------------------|----------------------|------------|---------------|---------------|--|
| Reliance Ind.                   | 13,33,599            | 2,027      | 2,543         | 25.5          | Reliance Industries Ltd. (RIL) is India's largest company with a dominant presence in Refining, Petrochemicals, Telecom and Retail businesses. Telecom business to witness robust growth over next few years due to tariff hikes and shift of subscribers from Vodafone Idea to other telecom players.   |
| Swaraj Engine                   | 1,715                | 1,414      | 1,891         | 33.8          | Swaraj Engines is engaged in the business of manufacturing diesel engines and hi-tech engine components. Diesel Engines are specifically designed for tractor application. Going forward, we expect recovery in the tractor industry (due to robust Rabi crop production, hike in MSP & the forecast of a normal monsoon) will benefit players like Swaraj Engines.        |
| IDFC First Bank                 | 17,357               | 31         | 36            | 17.6          | We believe efforts to built liability franchise, fresh capital infusion and provision taken on wholesale book will help to tide over this difficult time. The IDFC First Bank is trading (0.7 x FY22ABV) at a significant discount to historical average valuations.   |
| Endurance Tech.                 | 14,474               | 1,029      | 1,297         | 26.1          | Post Covid19, evolving consumer preference for lower ticket priced means of private transport amid pressurized incomes & awareness around social distancing are expected to act as tailwinds for domestic 2-Ws in India, 4-Ws across developed nations.  |
| Persistent Systems              | 8,955                | 1,172      | 1,531         | 30.7          | Company has won a large deal during the quarter which will ramp up over the next few quarters. We expect the company to post revenue/EBITDA/PAT growth of 11.6%/21.4%/19.7% between FY20-FY22 given negligible impact of Covid-19 on FY21 numbers strong deal wins, ramp up of existing projects along with margins expansion.   |
| JK Lakshmi Cement               | 3,362                | 286        | 328           | 14.8          | JK Lakshmi is predominantly a north India cement company with capacity of 13.3 Mn Mt. Currently, north India is favorable location for the cement industry as it is consolidated to a large extent as well as demand and supply outlook is better compared to other locations. It is also trading at a significant discount compared to other north based cement companies |
| Cholamandalam Inv &<br>Fin Comp | 20,499               | 250        | 290           | 16.0          | The Cholaman.Inv.&Fn has diversified product mix which helps them to capture growth in tractor and 2 W segment. Adequate capital adequacy (20%+) and declined trend in Cost of fund and strong parentage provide comfort.  |



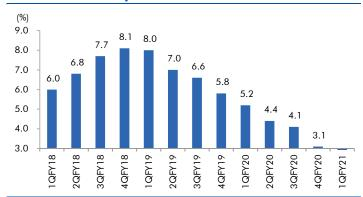
# Continued....

| Company               | Market Cap<br>(₹ Cr) | CMP<br>(₹) | Target<br>(₹) | Upside<br>(%) | Rationale   |
|-----------------------|----------------------|------------|---------------|---------------|---|
| Hawkins Cooker        | 2,702                | 5,108      | 5,992         | 17.3          | Gaining market share with peer, strong demand post Covid-19 and increase in penetration of cooking gas to drive higher growth.  |
| VIP Industries        | 3,854                | 273        | 375           | 37.5          | Market leader (~50%+ share) with strong brand and wide distribution network. Recent correction provides investment opportunity in high quality stock from long term perspective   |
| Metropolis Healthcare | 9,711                | 1,907      | 2,360         | 23.8          | We are positive on the company given expected long term<br>growth rates of ~15% CAGR. Stable margins profile and<br>moderating competitive intensity  |
| Inox Leisure          | 2,631                | 256        | 350           | 36.8          | Share prices have corrected more than 40% as all theatres are closed down due to covid-19 issue. Although, long term fundamentals are intact. Covid-19 can lead to further consolidation in the industry  |
| Hind. Aeronautics     | 23,233               | 695        | 1,125         | 61.9          | HAL is one of the premier defense PSU in India along with BRL and has over the years showcased research. Currently the company has an order backlog of ~Rs. 52,000 cr which is expected increase substantially over the next few years as the company is likely to get many new orders.   |
| Atul Ltd              | 18,015               | 6,073      | 7,339         | 20.8          | Atul Ltd is one of India's oldest and largest specialty chemical companies with diversified presence across various industries The company has got one of the strongest chemistry skillets in the Indian chemical space and has got a very strong relationship with global chemical companies with exports accounting for 55-60% of the company's revenues. The company's business has almost normalized in Q2FY2021 with the company posting 4.2% degrowth in revenues to Rs. `1,002 crore as compared to our expectation of a 10% degrowth We expect the company to post Revenue/EBIDTA/PAT growth of 10.3%/14.8%/11.8% between FY2020-2022 led by growth in the life science division. |



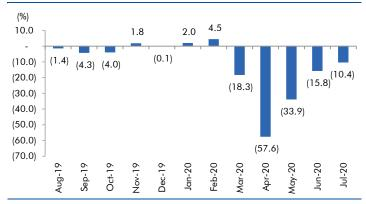
#### Macro watch

#### **Exhibit 1: Quarterly GDP trends**



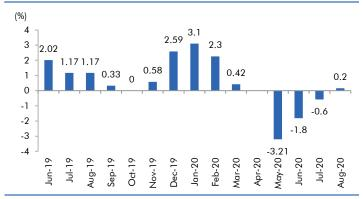
Source: CSO, Angel Research

#### **Exhibit 2: IIP trends**



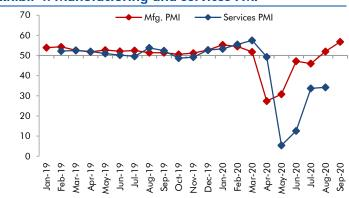
Source: MOSPI, Angel Research

#### **Exhibit 3: Monthly WPI inflation trends**



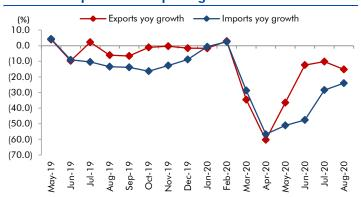
Source: MOSPI, Angel Research

**Exhibit 4: Manufacturing and services PMI** 



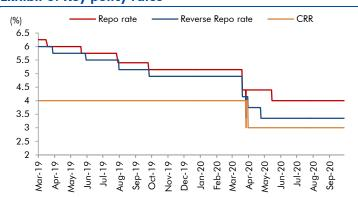
Source: Market, Angel Research; Note: Level above 50 indicates expansion

#### **Exhibit 5: Exports and imports growth trends**



Source: Bloomberg, Angel Research As of 05 Oct, 2020

**Exhibit 6: Key policy rates** 

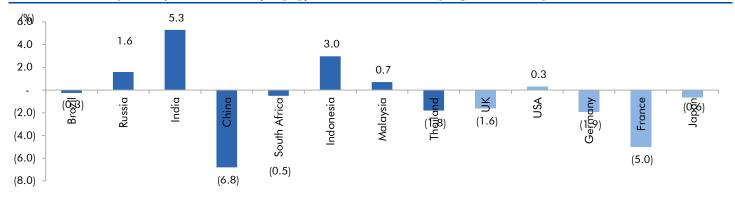


Source: RBI, Angel Research



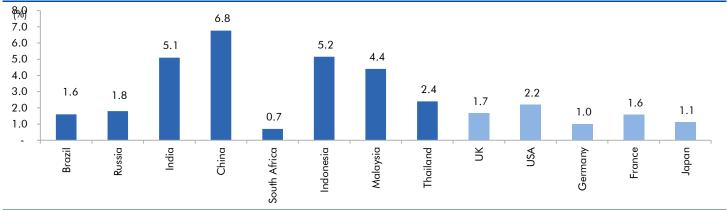
# Global watch

Exhibit 1: Latest quarterly GDP Growth (%, yoy) across select developing and developed countries



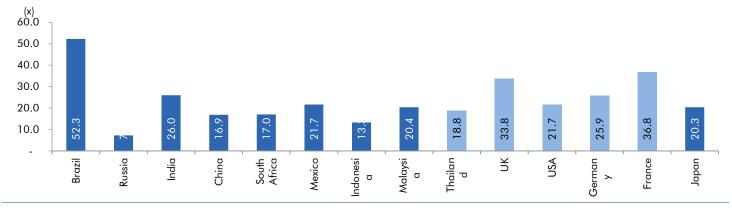
Source: Bloomberg, Angel Research As of 05 Oct, 2020

Exhibit 2: 2017 GDP Growth projection by IMF (%, yoy) across select developing and developed countries



Source: IMF, Angel Research As of 05 Oct, 2020

Exhibit 3: One year forward P-E ratio across select developing and developed countries



Source: IMF, Angel Research As of 05 Oct, 2020

Exhibit 4: Relative performance of indices across globe

|              |                    |               |      | Returns ( | (%)   |
|--------------|--------------------|---------------|------|-----------|-------|
| Country      | Name of index      | Closing price | 1M   | 3M        | 1YR   |
| Brazil       | Bovespa            | 94603         | -7.4 | -4.4      | -9.1  |
| Russia       | Micex              | 2901          | -2.5 | 2.4       | 7.1   |
| India        | Nifty              | 11416         | -1.0 | 6.1       | 0.9   |
| China        | Shanghai Composite | 3218          | -5.5 | -3.4      | 10.5  |
| South Africa | Top 40             | 50159         | -3.6 | -5.2      | 1.2   |
| Mexico       | Mexbol             | 36626         | -1.4 | -3.3      | -15.6 |
| Indonesia    | LQ45               | 761           | -9.7 | -1.8      | -19.1 |
| Malaysia     | KLCI               | 1496          | -1.3 | -2.6      | -3.9  |
| Thailand     | SET 50             | 788           | -6.6 | -13.6     | -26.5 |
| USA          | Dow Jones          | 27963         | -2.4 | 6.4       | 5.2   |
| UK           | FTSE               | 5877          | 0.3  | -6.5      | -20.1 |
| Japan        | Nikkei             | 23184         | -0.3 | 2.1       | 6.5   |
| Germany      | DAX                | 12748         | -1.5 | 0.1       | 4.0   |
| France       | CAC                | 4830          | -2.2 | -4.2      | -13.7 |

Source: Bloomberg, Angel Research As of 05 Oct, 2020



**Exhibit 7: Historical Angel Top Picks/Fundamental Calls** 

| Date Added | Top Picks/Fundamental | Stocks                  | Reco Price | Target/Revised Price | Current Status     |
|------------|-----------------------|-------------------------|------------|----------------------|--------------------|
| 28-10-2020 | Top Picks             | Atul Ltd                | 6,072      | 7,339                | Open               |
| 03-09-2020 | Top Picks             | Hind. Aeronautics       | 926        | 1,125                | Open               |
| 28-09-2020 | Top Picks             | Chalet Hotel            | 143        |                      | Closed(28/09/2020) |
| 28-08-2020 | Top Picks             | Chalet Hotel            | 165        | 200                  | Open               |
| 06-10-2020 | Top Picks             | Metropolis Healthcare   | 1,950      | 2,360                | Open               |
| 28-08-2020 | Top Picks             | Metropolis Healthcare   | 1,832      | 2,156                | Open               |
| 28-08-2020 | Top Picks             | Inox Leisure            | 304        | 350                  | Open               |
| 17-09-2020 | Top Picks             | Hawkins Cooker          | 5,211      | 5,992                | Open               |
| 27-08-2020 | Top Picks             | Hawkins Cooker          | 4,918      | 5,682                | Open               |
| 17-09-2020 | Top Picks             | VIP Industries          | 325        | 375                  | Open               |
| 27-08-2020 | Top Picks             | VIP Industries          | 303        | 348                  | Open               |
| 24-08-2020 | Top Picks             | JK Lakshmi Cement       | 287        | 328                  | Open               |
| 03-10-2020 | •                     | nandalam Inv & Fin Comp | 257        | 290                  | Open               |
| 24-08-2020 |                       | nandalam Inv & Fin Comp | 232        | 280                  | Open               |
| 24-08-2020 | Top Picks             | Persistent Systems      | 1,040      | 1,149                | Open               |
| 02-09-2020 | Top Picks             | Alembic Pharma          | 921        |                      | Closed(02/09/2020) |
| 04-08-2020 | Top Picks             | Alembic Pharma          | 1,017      | 1,400                | Open               |
| 28-09-2020 | Top Picks             | Persistent Systems      | 1,270      | 1,531                | Open               |
| 25-08-2020 | Top Picks             | Persistent Systems      | 1,090      | 1,276                | Open               |
| 29-07-2020 | Top Picks             | Persistent Systems      | 885        | 1,085                | Open               |
| 30-10-2020 | Top Picks             | Zensar Technologies     | 179        | ·                    | Closed(30/10/2020) |
| 17-09-2020 | Top Picks             | Zensar Technologies     | 194        | 234                  | Open               |
| 29-07-2020 | Top Picks             | Zensar Technologies     | 155        | 204                  | Open               |
| 24-08-2020 | Top Picks             | Swaraj Engines          | 1,645      | 1,891                | Open               |
| 08-06-2020 | Top Picks             | Swaraj Engines          | 1290       | 1,665                | Open               |
| 24-08-2020 | Top Picks             | Endurance Tech          | 1,039      | 1,297                | Open               |
| 08-06-2020 | Top Picks             | Endurance Tech          | 838        | 1015                 | Open               |
| 08-06-2020 | Top Picks             | IDFC First Bank         | 25.6       | 32                   | Open               |
| 14-07-2020 | Top Picks             | Axis Bank               | 423        |                      | Closed(14/07/2020) |
| 03-06-2020 | Top Picks             | Axis Bank               | 424        | 500                  | Open               |
| 21-07-2020 | Top Picks             | Bajaj Finance           | 3,255      |                      | Closed(21/07/2020) |
| 24-06-2020 | Top Picks             | Bajaj Finance           | 3,027      | 3,550                | Open               |
| 03-06-2020 | Top Picks             | Bajaj Finance           | 2,455      | 3,000                | Open               |
| 03-08-2020 | Top Picks             | Escorts Ltd             | 1,110      |                      | Closed(03/08/2020) |
| 01-06-2020 | Top Picks             | Escorts Ltd             | 970        | 1,150                | Open               |
| 14-08-2020 | Top Picks             | HDFC Ltd                | 1,813      |                      | Closed(14/08/2020  |
| 01-06-2020 | Top Picks             | HDFC Ltd                | 1,756      | 1,950                | Open               |
| 20-08-2020 | Top Picks             | Dr. Reddy Lab           | 4,483      |                      | Closed(20/08/2020) |
| 30-06-2020 | Top Picks             | Dr. Reddy Lab           | 4,516      | 5,000                | Open               |
| 28-05-2020 | Top Picks             | Dr. Reddy Lab           | 3,877      |                      | Open               |
| 27-05-2020 | Top Picks             | Dhanuka Agritech        | 573        |                      | Closed(27/05/2020) |
| 16-05-2020 | Top Picks             | Dhanuka Agritech        | 482        | 589                  | Open               |
| 07-05-2020 | Top Picks             | Dhanuka Agritech        | 438        | 520                  | Open               |
| 31-08-2020 | Top Picks             | PI Industries           | 1,916      |                      | Closed(31/08/2020) |
| 07-08-2020 | Top Picks             | PI Industries           | 1,947      | 2,416                | Open               |
| 24-04-2020 | Top Picks             | PI Industries           | 1,507      | 2,087                | Open               |
| 13-08-2020 | Top Picks             | Galaxy Surfactants      | 1,751      | •                    | Closed(13/08/2020) |
| 07-07-2020 | Top Picks             | Galaxy Surfactants      | 1,576      | 1,800                | Open               |
|            | ı                     | ,                       | ,          | , -                  | P                  |



| 03-07-2020 | Top Picks   | Galaxy Surfactants | 1,600 | 1,750 | Open                  |
|------------|-------------|--------------------|-------|-------|-----------------------|
| 24-04-2020 | Top Picks   | Galaxy Surfactants | 1,394 | 1,610 | Open                  |
| 13-08-2020 | Top Picks   | Aarti Industries   | 1,012 |       | Closed(13/08/2020)    |
| 05-07-2020 | Top Picks   | Aarti Industries   | 926   | 1,165 | Open                  |
| 29-04-2020 | Top Picks   | Aarti Industries   | 1,111 | 1,284 | Open                  |
| 27-04-2020 | Top Picks   | Aarti Industries   | 1,018 | 1,164 | Open                  |
| 24-04-2020 | Top Picks   | Aarti Industries   | 929   | 1,084 | Open                  |
| 11-09-2020 | Top Picks   | Reliance Ind.      | 2,319 | 2,543 | Open                  |
| 11-07-2020 | Top Picks   | Reliance Ind.      | 1,878 | 2,277 | Open                  |
| 22-06-2020 | Top Picks   | Reliance Ind.      | 1,747 | 1,937 | Open                  |
| 20-05-2020 | Top Picks   | Reliance Ind.      | 1,441 | 1,748 | Open                  |
| 28-04-2020 | Top Picks   | Reliance Ind.      | 1,430 | 1,626 | Open                  |
| 24-04-2020 | Top Picks   | Reliance Ind.      | 1,372 | 1,520 | Open                  |
| 17-04-2020 | Top Picks   | Reliance Ind.      | 1,205 | 1,412 | Open                  |
| 14-09-2020 | Top Picks   | Britannia Ind.     | 3,786 |       | Closed(14/09/2020)    |
| 28-04-2020 | Top Picks   | Britannia Ind.     | 3,194 | 3,550 | Open                  |
| 16-04-2020 | Top Picks   | Britannia Ind.     | 2,832 | 3,320 | Open                  |
| 06-05-2020 | Top Picks   | Dabur India        | 450   |       | Closed(06/05/2020)    |
| 16-04-2020 | Top Picks   | Dabur India        | 501   | 570   | Open                  |
| 08-06-2020 | Top Picks   | Infosys            | 708   |       | Closed on(08/06/2020) |
| 16-04-2020 | Top Picks   | Infosys            | 625   | 841   | Open                  |
| 13-08-2020 | Top Picks   | L&T Infotech       | 2,504 |       | Closed(13/08/2020)    |
| 22-07-2020 | Top Picks   | L&T Infotech       | 2,338 | 2,611 | Open                  |
| 08-07-2020 | Fundamental | L&T Infotech       | 2,054 |       | Open                  |
| 26-05-2020 | Top Picks   | L&T Infotech       | 1,787 | 2,038 | Open                  |
| 16-04-2020 | Top Picks   | L&T Infotech       | 1,493 | 1,803 | Open                  |
| 09-04-2020 | Top Picks   | Dr.Lal Path Labs   | 1,462 |       | Closed(09/04/2020)    |
| 06-04-2020 | Top Picks   | Dr.Lal Path Labs   | 1,384 | 1,768 | Open                  |
| 12-08-2020 | Top Picks   | Ipca Labs          | 2,037 |       | Closed(12/08/2020)    |
| 04-08-2020 | Top Picks   | Ipca Labs          | 1,987 | 2,400 | Open                  |
| 06-04-2020 | Top Picks   | Ipca Labs          | 1,332 | 1,900 | Open                  |
| 24-08-2020 | Top Picks   | Bharti Airtel      | 520   |       | Closed(24/08/2020)    |
| 05-07-2020 | Top Picks   | Bharti Airtel      | 581   | 672   | Open                  |
| 12-05-2020 | Top Picks   | Bharti Airtel      | 560   | 629   | Open                  |
| 16-04-2020 | Top Picks   | Bharti Airtel      | 510   | 594   | Open                  |
| 09-04-2020 | Top Picks   | Bharti Airtel      | 462   | 543   | Open                  |
| 06-04-2020 | Top Picks   | Bharti Airtel      | 421   | 492   | Open                  |
|            |             |                    |       |       |                       |

Source: Company, Angel Research

# **Exhibit 8: Historical Angel Top Picks/Fundamental Calls**

| Current Status        | Target/Revised Price | Reco Price | Stocks             | Top Picks/Fundamental | Date Added |
|-----------------------|----------------------|------------|--------------------|-----------------------|------------|
| Closed on(08/06/2020) |                      | 10150      | P&G Hygiene        | Top Picks             | 08-06-2020 |
| Open                  | 12,230               | 11,128     | P&G Hygiene        | Top Picks             | 16-04-2020 |
| Open                  | 11,670               | 10,161     | P&G Hygiene        | Top Picks             | 02-04-2020 |
| Closed on(08/06/2020) |                      | 17,160     | Nestle India       | Top Picks             | 08-06-2020 |
| Open                  | 20,687               | 16,848     | Nestle India       | Top Picks             | 09-04-2020 |
| Open                  | 17,355               | 15,091     | Nestle India       | Top Picks             | 30-03-2020 |
| Closed on(08/07/2020  |                      | 2,185      | Hindustan Unilever | Top Picks             | 08-07-2020 |
| Open                  | 2,364                | 2,088      | Hindustan Unilever | Top Picks             | 08-05-2020 |
| Closed on(04/05/2020) |                      | 2,121      | Hindustan Unilever | Top Picks             | 04-05-2020 |
| Open                  | 3,080                | 2,459      | Hindustan Unilever | Top Picks             | 09-04-2020 |



| 30-03-2020 | Top Picks   | Hindustan Unilever | 2,140 | 2,461 | Open                 |
|------------|-------------|--------------------|-------|-------|----------------------|
| 29-07-2020 | Top Picks   | Colgate Palmolive  | 1,413 | ,     | Closed on(29/07/2020 |
| 28-04-2020 | Top Picks   | Colgate Palmolive  | 1,556 | 1,772 | Open                 |
| 09-04-2020 | Top Picks   | Colgate Palmolive  | 1,341 | 1,680 | Open                 |
| 06-04-2020 | Top Picks   | Colgate Palmolive  | 1,241 | 1,450 | Open                 |
| 30-03-2020 | Top Picks   | Colgate Palmolive  | 1,152 | 1,325 | Open                 |
| 13-07-2020 | Top Picks   | Avenue Supermart   | 2,232 |       | Closed(13/07/2020)   |
| 09-04-2020 | Top Picks   | Avenue Supermart   | 2,300 | 2,735 | Open                 |
| 30-03-2020 | Top Picks   | Avenue Supermart   | 2,038 | 2,395 | Open                 |
| 07-05-2020 | Top Picks   | Asian Paints       | 1,610 |       | Closed(07/05/2020)   |
| 28-04-2020 | Top Picks   | Asian Paints       | 1,852 | 2,131 | Open                 |
| 09-04-2020 | Top Picks   | Asian Paints       | 1,610 | 1,981 | Open                 |
| 11-03-2020 | Top Picks   | Asian Paints       | 1,864 | 2,118 | Open                 |
| 21-04-2020 | Fundamental | Ultratech Cement   | 3,409 |       | Closed(21/04/2020)   |
| 30-03-2020 | Fundamental | Ultratech Cement   | 3,148 | 5,373 | Hold                 |
| 30-10-2019 | Top Picks   | Ultratech Cement   | 4,481 | 5,373 | Open                 |
| 28-07-2020 | Top Picks   | Larsen Toubro      | 914   |       | Closed(28/07/2020)   |
| 01-06-2020 | Top Picks   | Larsen Toubro      | 951   | 1,093 | Open                 |
| 25-02-2020 | Top Picks   | Larsen Toubro      | 1,250 |       | Closed(25/02/2020)   |
| 29-10-2019 | Top Picks   | Larsen Toubro      | 1,365 | 1,689 | Open                 |
| 22-05-2020 | Top Picks   | Hawkins Cooker     | 4,235 |       | Closed(22/05/2020)   |
| 06-04-2020 | Top Picks   | Hawkins Cooker     | 3,860 | 5,500 | Open                 |
| 28-01-2020 | Top Picks   | Hawkins Cooker     | 4,332 | 4,732 | Open                 |
| 13-01-2020 | Top Picks   | Hawkins Cooker     | 3,591 | 4,353 | Open                 |
| 24-04-2020 | Fundamental | Inox Wind          | 27    |       | Closed(24/04/2020)   |
| 06-06-2019 | Fundamental | Inox Wind          | 55    |       | Hold                 |
| 10-08-2018 | Top Picks   | Inox Wind          | 107   | 127   | Open                 |
| 08-11-2019 | Top Picks   | TTK Prestige       | 6075  |       | Closed(08/11/2019)   |
| 30-11-2018 | Top Picks   | TTK Prestige       | 7,206 | 8,200 | Open                 |
| 09-08-2018 | Top Picks   | TTK Prestige       | 6,206 | 7,500 | Open                 |
| 07-10-2019 | Fundamental | Aurobindo Pharma   | 460   |       | Closed(07/10/2019)   |
| 26-09-2019 | Fundamental | Aurobindo Pharma   | 610   |       | Hold                 |
| 07-09-2019 | Top Picks   | Aurobindo Pharma   | 759   | 870   | Open                 |
| 06-07-2018 | Top Picks   | Aurobindo Pharma   | 603   | 780   | Open                 |

Source: Company, Angel Research

# **Exhibit 9: Historical Angel Top Picks/Fundamental Calls**

| Date Added | Top Picks/Fundamental | Stocks   | Reco Price | Target/Revised Price | Current Status     |
|------------|-----------------------|----------|------------|----------------------|--------------------|
| 15-04-2020 | Top Picks             | RBL Bank | 121        |                      | Closed(15/04/2020) |
| 11-03-2020 | Top Picks             | RBL Bank | 227        |                      | Hold               |
| 31-10-2019 | Top Picks             | RBL Bank | 312        | 410                  | Open               |
| 22-07-2019 | Top Picks             | RBL Bank | 500        | 650                  | Open               |
| 04-04-2019 | Top Picks             | RBL Bank | 649        | 775                  | Open               |
| 30-08-2018 | Top Picks             | RBL Bank | 626        | 690                  | Open               |
| 06-07-2018 | Top Picks             | RBL Bank | 565        | 670                  | Open               |
| 02-12-2019 | Fundamental           | Yes Bank | 64         |                      | Closed(02/12/2019) |
| 18-07-2019 | Fundamental           | Yes Bank | 98         |                      | Hold               |
| 30-04-2019 | Fundamental           | Yes Bank | 168        |                      | Hold               |
| 25-01-2019 | Top Picks             | Yes Bank | 214        | 280                  | Open               |
| 27-07-2019 | Top Picks             | Yes Bank | 370        | 435                  | Open               |
| 06-07-2018 | Top Picks             | Yes Bank | 348        | 418                  | Open               |



| 05-10-2019 | Fundamental | Jindal Steel & Power          | 224   |       | Closed(02/12/2019) |
|------------|-------------|-------------------------------|-------|-------|--------------------|
| 05-10-2019 | Fundamental | Jindal Steel & Power          | 94    |       | Hold               |
| 24-05-2019 | Top Picks   | Jindal Steel & Power          | 152   | 250   | Open               |
| 07-02-2019 | Top Picks   | Jindal Steel & Power          | 135   | 249   | Open               |
| 15-11-2018 | Top Picks   | Jindal Steel & Power          | 175   | 320   | Open               |
| 30-06-2018 | Top Picks   | Jindal Steel & Power          | 222   | 350   | Open               |
| 15-04-2020 | Top Picks   | Shriram Transport Finance Com | 685   |       | Closed(15/04/2020) |
| 11-03-2020 | Top Picks   | Shriram Transport Finance Com | 987   |       | Hold               |
| 05-02-2020 | Top Picks   | Shriram Transport Finance Com | 1,047 | 1410  | Open               |
| 20-06-2018 | Top Picks   | Shriram Transport Finance Com | 1,090 | 1,410 | Open               |
| 20-06-2018 | Top Picks   | Shriram Transport Finance Com | 1,156 | 1,410 | Open               |
| 20-06-2018 | Top Picks   | Shriram Transport Finance Com | 1,466 | 1,764 | Open               |
| 26-05-2020 | Top Picks   | Bata India                    | 1,265 |       | Closed(26/05/2020) |
| 09-04-2020 | Top Picks   | Bata India                    | 1,240 | 1,561 | Open               |
| 06-04-2020 | Top Picks   | Bata India                    | 1,190 | 1,650 | Open               |
| 12-03-2020 | Top Picks   | Bata India                    | 1,411 | 1,800 | Open               |
| 06-02-2020 | Fundamental | Bata India                    | 1,856 |       | Closed(06/02/2020) |
| 03-09-2019 | Fundamental | Bata India                    | 1,538 | 1,865 | Hold               |
| 03-08-2019 | Top Picks   | Bata India                    | 1,310 | 1,525 | Open               |
| 13-02-2019 | Top Picks   | Bata India                    | 1,189 | 1,479 | Open               |
| 03-11-2018 | Top Picks   | Bata India                    | 1,008 | 1,243 | Open               |
| 30-07-2018 | Top Picks   | Bata India                    | 918   | 1,007 | Open               |
| 23-07-2018 | Top Picks   | Bata India                    | 842   | 955   | Open               |
| 01-07-2018 | Top Picks   | Bata India                    | 862   | 948   | Open               |
| 18-06-2018 | Top Picks   | Bata India                    | 779   | 896   | Open               |
| 16-04-2020 | Fundamental | Amber Enterprises             | 1,116 |       | Closed(16/04/2020) |
| 30-03-2020 | Fundamental | Amber Enterprises             | 1,221 | 1,830 | Hold               |
| 31-01-2020 | Top Picks   | Amber Enterprises             | 1,540 | 1,830 | Open               |
| 09-01-2020 | Fundamental | Amber Enterprises             | 1,209 |       | Hold               |
| 25-09-2019 | Top Picks   | Amber Enterprises             | 901   | 1100  | Open               |
| 16-02-2019 | Top Picks   | Amber Enterprises             | 637   | 910   | Open               |
| 08-08-2018 | Top Picks   | Amber Enterprises             | 939   | 1135  | Open               |
| 14-06-2018 | Top Picks   | Amber Enterprises             | 1,026 | 1,230 | Open               |

Source: Company, Angel Research

## **Exhibit 10: Historical Angel Top Picks/Fundamental Calls**

| Date Added | Top Picks/Fundamental | Stocks            | Reco Price | Target/Revised Price | Current Status     |
|------------|-----------------------|-------------------|------------|----------------------|--------------------|
| 07-11-2019 | Top Picks             | M&M               | 580        |                      | Closed(07/11/2019) |
| 09-08-2019 | Top Picks             | M&M               | 550        | 724                  | Open               |
| 15-02-2019 | Top Picks             | M&M               | 626        | 850                  | Open               |
| 07-06-2018 | Top Picks             | M&M               | 918        | 1050                 | Open               |
| 04-05-2018 | Top Picks             | M&M               | 860        | 990                  | Open               |
| 22-01-2020 | Fundamental           | HDFC Bank         | 1244       |                      | Closed(22/01/2020) |
| 20-01-2020 | Fundamental           | HDFC Bank         | 1278       | 1390                 | Hold               |
| 23-10-2019 | Top Picks             | HDFC Bank         | 1241       | 1390                 | Open               |
| 23-07-2019 | Top Picks             | HDFC Bank         | 2264       | 2620                 | Open               |
| 22-01-2019 | Top Picks             | HDFC Bank         | 2145       | 2500                 | Open               |
| 24-07-2018 | Top Picks             | HDFC Bank         | 2158       | 2350                 | Open               |
| 02-05-2018 | Top Picks             | HDFC Bank         | 1944       | 2315                 | Open               |
| 04-05-2018 | Top Picks             | Matrimony.com Ltd | 573        | 1016                 | Closed(17/08/2018) |
| 20-04-2018 | Top Picks             | Matrimony.com Ltd | 781        | 984                  | Open               |

# **Market Outlook**

November 02, 2020



| 31-01-2020 | Top Picks   | Parag Milk Foods Limited | 138   |       | Closed(31/01/2020)  |
|------------|-------------|--------------------------|-------|-------|---------------------|
| 25-10-2019 | Top Picks   | Parag Milk Foods Limited | 149   | 200   | Open                |
| 07-08-2019 | Top Picks   | Parag Milk Foods Limited | 190   | 306   | Open                |
| 12-02-2019 | Top Picks   | Parag Milk Foods Limited | 211   | 359   | Open                |
| 06-11-2018 | Top Picks   | Parag Milk Foods Limited | 256   | 330   | Open                |
| 15-05-2018 | Top Picks   | Parag Milk Foods Limited | 310   | 410   | Open                |
| 16-04-2018 | Top Picks   | Parag Milk Foods Limited | 249   | 333   | Open                |
| 26-05-2020 | Fundamental | GMM Pfaudler Limited     | 3,732 |       | Closed(26/05/2020)  |
| 06-04-2020 | Fundamental | GMM Pfaudler Limited     | 2,597 | 3,437 | Hold                |
| 29-02-2020 | Top Picks   | GMM Pfaudler Limited     | 2,528 | 3,437 | Open                |
| 19-02-2020 | Fundamental | GMM Pfaudler Limited     | 3,255 | 3,437 | Hold                |
| 07-02-2020 | Top Picks   | GMM Pfaudler Limited     | 2,925 | 3,437 | Open                |
| 04-02-2020 | Fundamental | GMM Pfaudler Limited     | 2,979 |       | Hold                |
| 29-01-2020 | Top Picks   | GMM Pfaudler Limited     | 2,528 | 2,864 | Open                |
| 15-01-2020 | Fundamental | GMM Pfaudler Limited     | 1,986 |       | Hold                |
| 19-11-2019 | Top Picks   | GMM Pfaudler Limited     | 1688  | 2059  | Open                |
| 23-09-2019 | Top Picks   | GMM Pfaudler Limited     | 1520  | 1740  | Open                |
| 11-06-2019 | Top Picks   | GMM Pfaudler Limited     | 1470  | 1570  | Open                |
| 13-03-2019 | Top Picks   | GMM Pfaudler Limited     | 1265  | 1400  | Open                |
| 27-08-2018 | Top Picks   | GMM Pfaudler Limited     | 1,170 | 1,287 | Open                |
| 18-08-2018 | Top Picks   | GMM Pfaudler Limited     | 1,024 | 1,200 | Open                |
| 07-08-2018 | Top Picks   | GMM Pfaudler Limited     | 984   | 1,100 | Open                |
| 29-06-2018 | Fundamental | GMM Pfaudler Limited     | 932   | 1,020 | Open                |
| 14-05-2018 | Fundamental | GMM Pfaudler Limited     | 818   | 900   | Open                |
| 06-04-2018 | Fundamental | GMM Pfaudler Limited     | 712   | 861   | Open                |
| 06-12-2019 | Fundamental | Ashok Leyland            | 75    |       | Closed(06/12/2019)  |
| 06-06-2019 | Fundamental | Ashok Leyland            | 70    |       | Hold                |
| 17-08-2018 | Top Picks   | Ashok Leyland            | 128   | 156   | Open                |
| 07-03-2018 | Fundamental | Ashok Leyland Ltd        | 139   | 163   | Closed (26/04/2018) |

Source: Company, Angel Research



**Exhibit 11: Historical Angel Top Picks/Fundamental Calls** 

| Date Added | Top Picks/Fundamental | Stocks                  | Reco Price | Target/Revised Price | Current Status      |
|------------|-----------------------|-------------------------|------------|----------------------|---------------------|
| 16-12-2019 | Fundamental           | Greenply Industries     | 160        |                      | Closed(16/12/2019)  |
| 31-05-2018 | Fundamental           | Greenply Industries     | 256        | 364                  | Open                |
| 03-03-2018 | Fundamental           | Greenply Industries     | 340        | 395                  | Open                |
| 16-04-2020 | Fundamental           | Safari Industries       | 402        |                      | Closed(16/04/2020)  |
| 30-03-2020 | Fundamental           | Safari Industries       | 392        | 492                  | Hold                |
| 24-03-2020 | Top Picks             | Safari Industries       | 328        | 492                  | Open                |
| 43816      | Top Picks             | Safari Industries       | 623        | 807                  | Open                |
| 27-08-2018 | Top Picks             | Safari Industries       | 974        | 1,071                | Open                |
| 14-08-2018 | Top Picks             | Safari Industries       | 868        | 1,000                | Open                |
| 07-08-2018 | Top Picks             | Safari Industries       | 788        | 870                  | Open                |
| 16-07-2018 | Top Picks             | Safari Industries       | 693        | 800                  | Open                |
| 16-04-2018 | Top Picks             | Safari Industries       | 651        | 750                  | Open                |
| 21-02-2018 | Top Picks             | Safari Industries       | 532        | 650                  | Open                |
| 31-05-2018 | Top Picks             | HSIL Ltd                | 348        |                      | Closed (31/05/2018) |
| 16-02-2018 | Top Picks             | HSIL Ltd                | 433        | 510                  | Open                |
| 04-11-2019 | Fundamental           | Elantas Beck India Ltd. | 2500       |                      | Closed(04/11/2019)  |
| 07-02-2018 | Fundamental           | Elantas Beck India Ltd. | 2155       | 2500                 | Open                |
| 17-08-2020 | Top Picks             | ICICI Bank              | 359        |                      | Closed(17/08/2020)  |
| 01-06-2020 | Top Picks             | ICICI Bank              | 342        | 410                  | Open                |
| 05-05-2020 | Fundamental           | ICICI Bank              | 340        |                      | Closed(05/05/2020)  |
| 01-04-2020 | Fundamental           | ICICI Bank              | 311        | 440                  | Hold                |
| 02-03-2020 | Top Picks             | ICICI Bank              | 497        | 590                  | Open                |
| 27-01-2020 | Fundamental           | ICICI Bank              | 536        | 590                  | Hold                |
| 09-12-2019 | Top Picks             | ICICI Bank              | 526        | 590                  | Open                |
| 29-10-2019 | Top Picks             | ICICI Bank              | 437        | 532                  | Open                |
| 25-05-2019 | Top Picks             | ICICI Bank              | 431        | 490                  | Open                |
| 15-02-2019 | Top Picks             | ICICI Bank              | 343        | 460                  | Open                |
| 30-07-2018 | Top Picks             | ICICI Bank              | 307        | 411                  | Open                |
| 01-02-2018 | Top Picks             | ICICI Bank              | 352        | 416                  | Open                |
| 06-03-2020 | Fundamental           | Aditya Birla Capital    | 75         |                      | Closed(06/03/2020)  |
| 06-09-2019 | Fundamental           | Aditya Birla Capital    | 93         | 118                  | Open                |
| 09-08-2019 | Top Picks             | Aditya Birla Capital    | 89         | 118                  | Open                |
| 04-06-2019 | Top Picks             | Aditya Birla Capital    | 102        | 130                  | Open                |
| 01-02-2018 | Top Picks             | Aditya Birla Capital    | 167        | 218                  | Open                |
| 25-06-2020 | Fundamental           | CCL Products            | 242        |                      | Closed (25/06/2020) |
| 04-01-2018 | Fundamental           | CCL Products            | 278        | 360                  | Open                |
| 03-01-2018 | Fundamental           | Nilkamal Ltd            | 1,449      |                      | Closed (29/01/2020) |
| 03-01-2018 | Fundamental           | Nilkamal Ltd            | 1880       | 2178                 | Open                |
| 01-01-2018 | Fundamental           | Capital First Ltd       | 693        | 850                  | Closed (15/01/2018) |
| 30-12-2017 | Fundamental           | Shreyans Industries Ltd | 205        | 247                  | Closed              |
| 09-05-2018 | Fundamental           | Prism Cement Ltd        |            | 160                  | Closed (09/05/2018) |
| 21-12-2017 | Fundamental           | Prism Cement Ltd        | 118        | 131                  |                     |
| 18-12-2017 | Fundamental           | Menon Bearings Limited  | 92         | 114                  | Closed (17/01/2018) |
| 14-12-2017 | Top Picks             | Ruchira Papers Ltd.     | 188        | 244                  | Closed (09/02/2018) |
| 17-05-2018 | Top Picks             | Century Plyboards India | 280        |                      | Closed(17/05/2018)  |
| 28-11-2017 | Top Picks             | Century Plyboards India | 317        | 400                  | Open                |
| 19-12-2017 | Top Picks             | LT Foods                | 85         |                      | Closed(18/06/2018)  |
| 06-11-2017 | Top Picks             | LT Foods                | 74         | 96                   |                     |

# Market Outlook November 02, 2020



Source: Company, Angel Research

# **Exhibit 12: Historical Angel Top Picks/Fundamental Calls**

| Current Status      | Target/Revised Price | Reco Price | Stocks                     | Top Picks/Fundamental | Date Added |
|---------------------|----------------------|------------|----------------------------|-----------------------|------------|
| Closed (01/12/2017) | 1277                 | 1111       | Endurance Technologies Ltd | Fundamental           | 16-10-2017 |
| Closed (30/01/2020) |                      | 154        | GIC Housing                | Fundamental           | 30-01-2020 |
| Hold                |                      | 252        | GIC Housing                | Fundamental           | 06-06-2019 |
| Open                | 655                  | 533        | GIC Housing                | Top Picks             | 11-09-2017 |
| Closed (28/01/2020) |                      | 29         | Music Broadcast Limited    | Fundamental           | 28-01-2020 |
| Hold                |                      | 58         | Music Broadcast Limited    | Fundamental           | 06-06-2019 |
| Open                | 475                  | 404        | Music Broadcast Limited    | Top Picks             | 10-10-2017 |
| Open                | 434                  | 368        | Music Broadcast Limited    | Top Picks             | 20-07-2017 |
| Closed (30/6/2020)  |                      | 65.5       | L&T Finance Holdings Ltd   | Fundamental           | 30-06-2020 |
| Open                | 210                  | 171        | L&T Finance Holdings Ltd   | Fundamental           | 03-05-2018 |
| Closed (28/8/2017)  | 179                  | 149        | L&T Finance Holdings Ltd   | Fundamental           | 07-07-2017 |
| Closed (1/3/2018)   | 564                  | 478        | Syngene International      | Fundamental           | 06-07-2017 |
| Closed(28/01/2020)  |                      | 7,065      | Maruti                     | Top Picks             | 28-01-2020 |
| Open                | 7,783                | 5558       | Maruti                     | Top Picks             | 30-07-2019 |
| Open                | 8,552                | 6705       | Maruti                     | Top Picks             | 29-10-2018 |
| Open                | 10820                | 9315       | Maruti                     | Top Picks             | 27-07-2017 |
| Closed (12/03/2018) | 100                  | 127        | Karur Vysya Bank           | Top Picks             | 05-06-2017 |
| Closed (16/04/2020) |                      | 279        | KEI Industries             | Fundamental           | 16-04-2020 |
| Hold                | 400                  | 295        | KEI Industries             | Fundamental           | 06-04-2020 |
| Open                | 400                  | 257        | KEI Industries             | Top Picks             | 19-03-2020 |
| Open                | 658                  | 517        | KEI Industries             | Top Picks             | 21-01-2020 |
| Hold                |                      | 542        | KEI Industries             | Fundamental           | 13-11-2019 |
| Open                | 556                  | 464        | KEI Industries             | Top Picks             | 07-08-2019 |
| Open                | 486                  | 349        | KEI Industries             | Top Picks             | 12-02-2019 |
| Open                | 589                  | 481        | KEI Industries             | Top Picks             | 23-05-2018 |
| Open                | 508                  | 433        | KEI Industries             | Top Picks             | 21-05-2018 |
| Open                | 486                  | 400        | KEI Industries             | Top Picks             | 25-01-2018 |
| Open                | 207                  | 167        | KEI Industries             | Top Picks             | 04-01-2017 |
| Closed (27/05/2020) |                      | 2,425      | Alkem Lab.                 | Top Picks             | 27-05-2020 |
| Open                | 3,300                | 2,687      | Alkem Lab.                 | Top Picks             | 17-04-2020 |
| Closed (31/05/2018) |                      | 1978       | Alkem Lab                  | Top Picks             | 31-05-2018 |
| Open                | 2441                 | 1700       | Alkem Lab                  | Top Picks             | 01-12-2016 |
| Closed (18/02/2018) | 534                  | 267        | Asian Granito              | Top Picks             | 17-10-2016 |
| Closed (17/05/2018) |                      | 460        | TV Today Network           | Top Picks             | 17-05-2018 |
| Open                | 603                  | 297        | TV Today Network           | Top Picks             | 04-08-2016 |
| Closed(30/01/2019)  |                      | 162        | DHFL                       | Fundamental           | 30-01-2019 |
| Open                | 720                  | 189        | DHFL                       | Top Picks             | 05-04-2016 |
| Closed(25/06/2018)  |                      | 207        | Navkar Corporation         | Top Picks             | 25-06-2018 |
| Open                | 265                  | 207        | Navkar Corporation         | Top Picks             | 05-01-2016 |
| Closed(09/12/2019)  |                      | 813        | Blue Star                  | Top Picks             | 09-12-2019 |
| Open                | 867                  | 357        | Blue Star                  | Top Picks             | 08-12-2015 |
| Closed(28/01/2020)  |                      | 229        | Siyaram Silk Mills         | Fundamental           | 29-01-2020 |
| Hold                |                      | 337        | Siyaram Silk Mills         | Fundamental           | 06-06-2019 |
| Open                | 851                  | 186        | Siyaram Silk Mills         | Top Picks             | 30-10-2015 |

Source: Company, Angel Research



Research Team Tel: 022 - 39357800 E-mail: research@angelbroking.com Website: <u>www.angelbroking.com</u>

#### **DISCLAIMER:**

Angel Broking Limited (hereinafter referred to as "Angel") is a registered Member of National Stock Exchange of India Limited, Bombay Stock Exchange Limited, Metropolitan Stock Exchange Limited, Multi Commodity Exchange of India Ltd and National Commodity & Derivatives Exchange Ltd It is also registered as a Depository Participant with CDSL and Portfolio Manager and Investment Adviser with SEBI. It also has registration with AMFI as a Mutual Fund Distributor. Angel Broking Limited is a registered entity with SEBI for Research Analyst in terms of SEBI (Research Analyst) Regulations, 2014 vide registration number INH000000164. Angel or its associates has not been debarred/ suspended by SEBI or any other regulatory authority for accessing /dealing in securities Market. Angel or its associates/analyst has not received any compensation / managed or co-managed public offering of securities of the company covered by Analyst during the past twelve months.

This document is solely for the personal information of the recipient, and must not be singularly used as the basis of any investment decision. Nothing in this document should be construed as investment or financial advice. Each recipient of this document should make such investigations as they deem necessary to arrive at an independent evaluation of an investment in the securities of the companies referred to in this document (including the merits and risks involved), and should consult their own advisors to determine the merits and risks of such an investment.

Reports based on technical and derivative analysis center on studying charts of a stock's price movement, outstanding positions and trading volume, as opposed to focusing on a company's fundamentals and, as such, may not match with a report on a company's fundamentals. Investors are advised to refer the Fundamental and Technical Research Reports available on our website to evaluate the contrary view, if any

The information in this document has been printed on the basis of publicly available information, internal data and other reliable sources believed to be true, but we do not represent that it is accurate or complete and it should not be relied on as such, as this document is for general guidance only. Angel Broking Limited or any of its affiliates/ group companies shall not be in any way responsible for any loss or damage that may arise to any person from any inadvertent error in the information contained in this report. Angel Broking Limited has not independently verified all the information contained within this document. Accordingly, we cannot testify, nor make any representation or warranty, express or implied, to the accuracy, contents or data contained within this document. While Angel Broking Limited endeavors to update on a reasonable basis the information discussed in this material, there may be regulatory, compliance, or other reasons that prevent us from doing so.

This document is being supplied to you solely for your information, and its contents, information or data may not be reproduced, redistributed or passed on, directly or indirectly.

Neither Angel Broking Limited, nor its directors, employees or affiliates shall be liable for any loss or damage that may arise from or in connection with the use of this information.